





## **CATEGORIES**

Beverage Centers	
Wine Refrigerators	2
ice Machines	5
Refrigerators	6.
Convertible Freezers	9
Dispensers	9
Outdoor Collection	10
ADA Collection	12
Marine Collection	14
J-Chill®	15



Designed to hold a combination of soft drinks, beer, wine, and everything in between. Our undercounter Beverage Centers are a favorite of cocktail enthusiasts, wine lovers, and beer drinkers alike and are the perfect accompaniment to any room, making entertaining easier and life more enjoyable, while putting convenience within arm's reach.











Stainless Frame

Integrated Frame

Integrated Solid

## **Additional Options**

- Accessory panels are designed for easy installation on Integrated models
- Stainless lock model available







Stainless Lock Model

## **Key Features**

- Industry Exclusive: Full-depth lower interior maximizes storage options
- Industry Leading: Variable speed compressor delivers maximum energy efficiency, faster temperature response, and quieter operation
- Stainless steel interior
- Stainless steel cabinet, toe kick, and accents
- U-Adjust® Interior: 17 adjustable positions
- One removable, full-extension Slide & Secure™ Bin
- One removable, full-extension stainless steel shelf
- Two removable, full-extension wine racks
- Convection cooling system provides a quick cool down and consistent temperature
- Independently controlled dual zones

- Adjustable bright white or blue LED lighting
- Temperature range: (upper compartment) 38°F 65°F;
   (lower compartment) 33°F 45°F (The upper temperature must be ≥ the lower temperature, maximum 20° higher)
- Soft close door with articulating hinge
- Volume of 5.1 cu ft holds up to 14 wine bottles (750 ml) and 68 bottles (12 oz) or 72 cans (12 oz)
- Digital touch pad control with blue LED display
- Stainless steel handle (1/8" diameter)
- Integrated model requires 3/4" custom door panel and handle (not supplied by U-Line)
- Field reversible door is shipped right-hand hinged
- Built-in or freestanding
- Four adjustable leveling legs

## **Model Details**

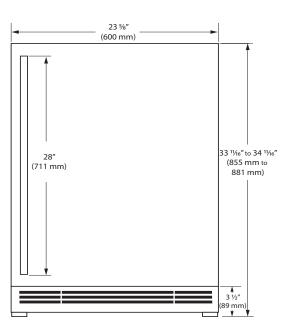
Model	Voltage/Hz	Door Swing	Finish	Shipping Weight
UHBD524-SG01A	115 / 60	Field Reversible	Stainless Frame	153 lb
UHBD524-SG41A	115 / 60	Right-Hand Hinged	Stainless Frame (with lock)	154 lb
UHBD524-SG51A	115 / 60	Left-Hand Hinged	Stainless Frame (with lock)	154 lb
UHBD524-IG01A	115 / 60	Field Reversible	Integrated Frame	148 lb
UHBD524-IS01A	115 / 60	Field Reversible	Integrated Solid	142 lb

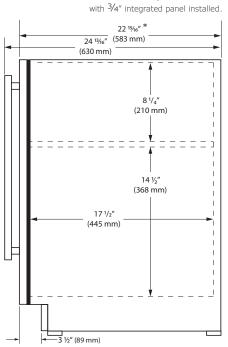
Model	Description	Finish	Shipping Weight
ULAGRILLE24	Adjustable Grille (Accepts Integrated Panel)	Black	3 lb
ULASHP24FRAME*	Stainless Handleless Panel Frame	Stainless	10 lb
ULASHP24SOLID*	Stainless Handleless Panel Solid	Stainless	15 lb

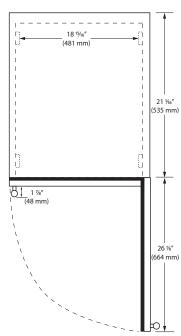
**Front** 

## Side

\*Add <sup>1</sup>/<sub>2</sub>" for Integrated models





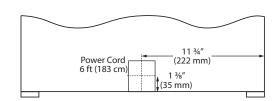


Top

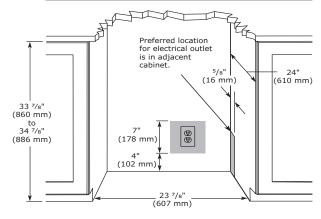
**Specifications** 

Model	HBD524
Amps: Running	1.2
Capacity: Bottle (12 oz)	68
Capacity: Can (12 oz)	72
Capacity: Volume (cu ft)	5.1
Capacity: Wine Bottle (750 ml)	14
Dimensions: Product Depth	22 <sup>15</sup> / <sub>16</sub> " / 583 mm
Dimensions: Product Height (Min.)	33 <sup>11</sup> / <sub>16</sub> " / 855 mm
Dimensions: Product Width	23 <sup>5</sup> /8" / 600 mm
Energy Consumption: Avg. Per Year	220 kWh
Panel Height	30" / 762 mm
Panel Thickness	³⁄4" / 20 mm
Panel Type	2 ¾" / 70 mm Frame Panel or Solid Panel
Panel Width	23 ½" / 595 mm
Product Weight: Max	154 lb
Refrigerant Type:	R600a (0.92 oz)
Sabbath (Star K Certified)	Yes
Temperature Range (upper)	38°F - 65°F
Temperature Range (lower)	33°F - 45°F

## Back



## **Cabinet Cut-Out**



## Warranty

- 2 Year (parts & labor) / 5 year sealed system (parts)
- + Additional 1 Year (parts & labor) warranty at no cost with product registration

See complete warranty for details



- No additional clearance is needed for ventilation
- Do not obstruct front grille air flow



















Stainless Frame

Integrated Frame

Integrated Solid

## **Additional Options**

- Accessory panels are designed for easy installation on Integrated models
- Stainless lock model available





Stainless Lock Model

## **Key Features**

- Industry Exclusive: Full-depth lower interior maximizes storage options
- **Industry Leading:** Variable speed compressor delivers maximum energy efficiency, faster temperature response, and quieter operation
- Stainless steel interior
- Stainless steel cabinet, toe kick, and accents
- U-Adjust® Interior: 19 adjustable positions
- Two removable, full-extension Slide & Secure™ Bins
- Two removable, full-extension wine racks
- Convection cooling system provides a quick cool down and consistent temperature
- Temperature range: 33°F 70°F

- Adjustable bright white or blue LED lighting
- Soft close door with articulating hinge
- Volume of 5.2 cu ft holds up to 14 wine bottles (750 ml) and 68 bottles (12 oz) or 111 cans (12 oz)
- Digital touch pad control with blue LED display
- Stainless steel handle (%" diameter)
- Integrated model requires 3/4" custom door panel and handle (not supplied by U-Line)
- Field reversible door is shipped right-hand hinged
- Built-in or freestanding
- Four adjustable leveling legs

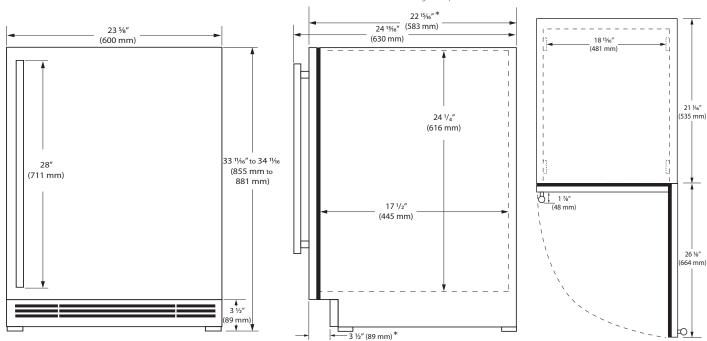
## **Model Details**

Model	Voltage/Hz	Door Swing	Finish	Shipping Weight
UHBV524-SG01A	115 / 60	Field Reversible	Stainless Frame	163 lb
UHBV524-SG41A	115 / 60	Right-Hand Hinged	Stainless Frame (with lock)	163 lb
UHBV524-SG51A	115 / 60	Left-Hand Hinged	Stainless Frame (with lock)	163 lb
UHBV524-IG01A	115 / 60	Field Reversible	Integrated Frame	156 lb
UHBV524-IS01A	115 / 60	Field Reversible	Integrated Solid	139 lb

Model	Description	Finish	Shipping Weight
ULAGRILLE24	Adjustable Grille (Accepts Integrated Panel)	Black	3 lb
ULASHP24FRAME*	Stainless Handleless Panel Frame	Stainless	10 lb
ULASHP24SOLID*	Stainless Handleless Panel Solid	Stainless	15 lb

Front Side Top

\*Add  $^{1}/_{2}$ " for Integrated models with  $^{3}/_{4}$ " integrated panel installed.



**Specifications** 

Model	HBV524
Amps: Running	1.2
Capacity: Bottle (12 oz)	68
Capacity: Can (12 oz)	111
Capacity: Volume (cu ft)	5.2
Capacity: Wine Bottle (750 ml)	14
Dimensions: Product Depth	22 <sup>15</sup> / <sub>16</sub> " / 583 mm
Dimensions: Product Height (Min.)	33 <sup>11</sup> / <sub>16</sub> " / 855 mm
Dimensions: Product Width	23 <sup>5</sup> /8" / 600 mm
Energy Consumption: Avg. Per Year	275 - 305 kWh
ENERGY STAR (glass door)	no
ENERGY STAR (solid door)	Yes
Panel Height	30" / 762 mm
Panel Thickness	3/4" / 20 mm
Panel Type	2 3/4" / 70 mm Frame Panel or Solid Panel
Panel Width	23 ½" / 595 mm
Product Weight: Max	163 lb
Refrigerant Type:	R600a (1.34 oz)
Sabbath (Star K Certified)	Yes
Temperature Range (upper)	33°F - 70°F

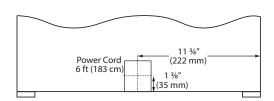
## **Warranty**

- 2 Year (parts & labor) / 5 year sealed system (parts)
- + Additional 1 Year (parts & labor) warranty at no cost with product registration

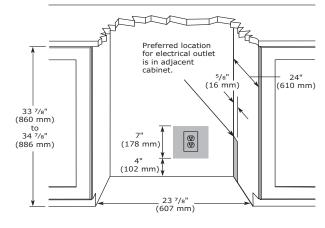
See complete warranty for details



## **Back**



## **Cabinet Cut-Out**



- No additional clearance is needed for ventilation
- Do not obstruct front grille air flow





















Stainless Frame

Integrated Frame

Integrated Solid

## **Additional Options**

- Accessory panels are designed for easy installation on Integrated models
- Stainless lock model available





Stainless Handleless Panel

Stainless Lock Model

## **Key Features**

- **Industry Exclusive:** Full-depth lower interior maximizes storage options
- Industry Leading: Variable speed compressor delivers maximum energy efficiency, faster temperature response, and quieter operation
- Stainless steel interior
- Stainless steel cabinet, toe kick, and accents
- U-Adjust® Interior: 19 adjustable positions
- Two removable, full-extension Slide & Secure™ Bins
- Two removable, full-extension wine racks
- Convection cooling system provides a quick cool down and consistent temperature
- Temperature range: 33°F 70°F

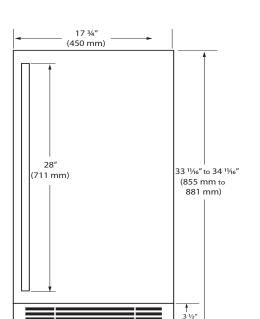
- Adjustable bright white or blue LED lighting
- Soft close door with articulating hinge
- Volume of 3.7 cu ft holds up to 10 wine bottles (750 ml) and 45 bottles (12 oz) or 75 cans (12 oz)
- Digital touch pad control with blue LED display
- Stainless steel handle (1/8" diameter)
- Integrated model requires 3/4" custom door panel and handle (not supplied by U-Line)
- Field reversible door is shipped right-hand hinged
- Built-in or freestanding
- Four adjustable leveling legs

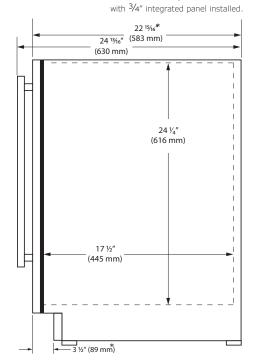
## **Model Details**

Model	Voltage/Hz	Door Swing	Finish	Shipping Weight
UHBV518-SG01A	115 / 60	Field Reversible	Stainless Frame	128 lb
UHBV518-SG41A	115 / 60	Right-Hand Hinged	Stainless Frame (with lock)	128 lb
UHBV518-SG51A	115 / 60	Left-Hand Hinged	Stainless Frame (with lock)	128 lb
UHBV518-IG01A	115 / 60	Field Reversible	Integrated Frame	124 lb
UHBV518-IS01A	115 / 60	Field Reversible	Integrated Solid	109 lb

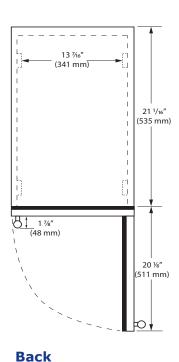
Model	Description	Finish	Shipping Weight
ULAGRILLE18	Adjustable Grille (Accepts Integrated Panel)	Black	1.5 lb
ULASHP18FRAME*	Stainless Handleless Panel Frame	Stainless	8 lb
ULASHP18SOLID*	Stainless Handleless Panel Solid	Stainless	12 lb

Front Side Top



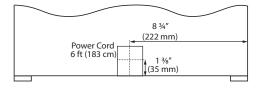


\*Add 1/2" for Integrated models

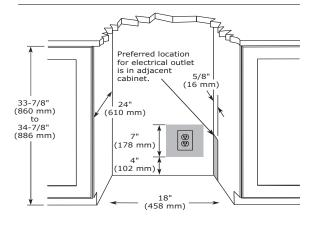


**Specifications** 

HBV518
1.2
45
75
3.7
10
22 <sup>15</sup> / <sub>16</sub> " / 583 mm
33 <sup>11</sup> / <sub>16</sub> " / 855 mm
17 <sup>3</sup> / <sub>4</sub> " / 450 mm
260 - 290 kWh
No
Yes
30" / 762 mm
3/4" / 20 mm
2 3/4" / 70 mm Frame Panel or Solid Panel
17 %" / 445 mm
128 lb
R600a (1.23 oz)
Yes
33°F - 70°F



## **Cabinet Cut-Out**



## Warranty

- 2 Year (parts & labor) / 5 year sealed system (parts)
- + Additional 1 Year (parts & labor) warranty at no cost with product registration

See complete warranty for details



- No additional clearance is needed for ventilation
- Do not obstruct front grille air flow





















Stainless Frame

Integrated Frame

Integrated Solid

## **Additional Options**

- Accessory panels are designed for easy installation on Integrated models
- Stainless lock model available





Stainless Lock Model Stainless Handleless Panel

## **Key Features**

- **Industry Exclusive:** Full-depth lower interior maximizes storage options
- Industry Leading: Variable speed compressor delivers maximum energy efficiency, faster temperature response, and quieter operation
- Stainless steel interior
- Stainless steel cabinet, toe kick, and accents
- U-Adjust® Interior: 19 adjustable positions
- Two removable, full-extension Slide & Secure™ Bins
- Two removable, full-extension wine racks
- Convection cooling system provides a quick cool down and consistent temperature
- Temperature range: 33°F 70°F

- Adjustable bright white or blue LED lighting
- Soft close door with articulating hinge
- Volume of 2.9 cu ft holds up to 8 wine bottles (750 ml) and 34 bottles (12 oz) or 54 cans (12 oz)
- Digital touch pad control with blue LED display
- Stainless steel handle (1/8" diameter)
- Integrated model requires 3/4" custom door panel and handle (not supplied by U-Line)
- Field reversible door is shipped right-hand hinged
- Built-in or freestanding
- Four adjustable leveling legs

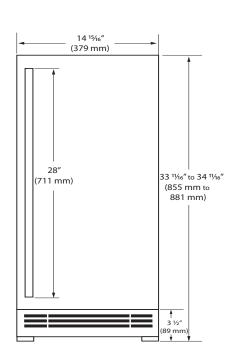
## **Model Details**

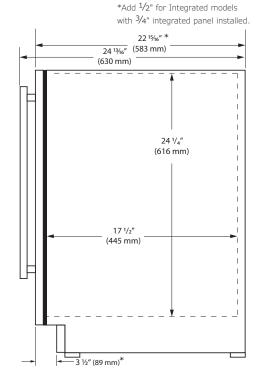
Model	Voltage/Hz	Door Swing	Finish	Shipping Weight
UHBV515-SG01A	115 / 60	Field Reversible	Stainless Frame	105 lb
UHBV515-SG41A	115 / 60	Right-Hand Hinged	Stainless Frame (with lock)	105 lb
UHBV515-SG51A	115 / 60	Left-Hand Hinged	Stainless Frame (with lock)	105 lb
UHBV515-IG01A	115 / 60	Field Reversible	Integrated Frame	103 lb
UHBV515-IS01A	115 / 60	Field Reversible	Integrated Solid	88 lb

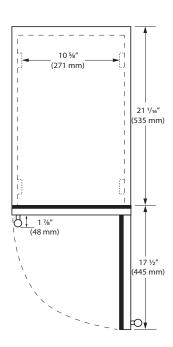
Model	Description	Finish	Shipping Weight
ULAGRILLE15	Adjustable Grille (Accepts Integrated Panel)	Black	1.5 lb
ULASHP15FRAME*	Stainless Handleless Panel Frame	Stainless	5 lb
ULASHP15SOLID*	Stainless Handleless Panel Solid	Stainless	6 lb

<sup>\*</sup>Installs on integrated models.

Front Side Top







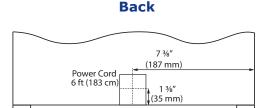
**Specifications** 

Model	HBV515
Amps: Running	1.2
Capacity: Bottle (12 oz)	34
Capacity: Can (12 oz)	54
Capacity: Volume (cu ft)	2.9
Capacity: Wine Bottle (750 ml)	8
Dimensions: Product Depth	22 <sup>15</sup> / <sub>16</sub> " / 583 mm
Dimensions: Product Height (Min.)	33 <sup>11</sup> / <sub>16</sub> " / 855 mm
Dimensions: Product Width	14 <sup>15</sup> / <sub>16</sub> " / 379 mm
Energy Consumption: Avg. Per Year	255 - 285 kWh
ENERGY STAR (glass door)	No
ENERGY STAR (solid door)	Yes
Panel Height	30" / 762 mm
Panel Thickness	³⁄4" / 20 mm
Panel Type	2 3/4" / 70 mm Frame Panel or Solid Panel
Panel Width	14 <sup>15</sup> / <sub>16</sub> " / 379 mm
Product Weight: Max	105 lb
Refrigerant Type:	R600a (1.06 oz)
Sabbath (Star K Certified)	Yes
Temperature Range	33°F - 70°F

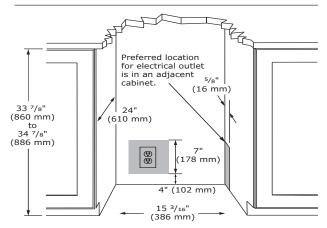
## Warranty

- 2 Year (parts & labor) / 5 year sealed system (parts)
- + Additional 1 Year (parts & labor) warranty at no cost with product registration





## **Cabinet Cut-Out**



## **Installation Notes**

- 15" Cutout width may be sufficient if opening is exact and square
- No additional clearance is needed for ventilation
- Do not obstruct front grille air flow











See complete warranty for details



## **FEATURES & BENEFITS**

PERFORMANCE

INTERIOR/EXTERIOR

INTEGRATION



STAINLESS FRAME



STAINLESS FRAME (LOCK)



INTEGRATED FRAME (STAINLESS HANDLELESS PANEL)\*



INTEGRATED FRAME



INTEGRATED SOLID



INTEGRATED SOLID (STAINLESS HANDLELESS PANEL)\*

- Volume of 7.0 cu ft holds up to 79 bottles (12 oz) or 123 cans (12 oz) and 31 wine bottles (750 ml)
- Temperature range: Left: 38°F 65°F / Right: 34°F 70°F
- Convection cooling system rapidly and efficiently takes items to the set temperature
- U-Select® Control offers eight distinct modes
- U-Select® Control with digital OLED display
- Independently controlled dual-zones
- Rubber mounted compressor virtually eliminates vibration
- Black interior is illuminated with LED theater lighting that automatically turns off when the door is closed, or can be set to stay on for 3, 6, or 24 hours
- Robust full-extension black coated wine racks allow for easy access and prevent bottles from shifting
- Wine racks accommodate a variety of bottle shapes and sizes; the fourth and fifth racks allow for larger diameter wine and champagne bottles
- The right compartment offers 3 adjustable tempered glass shelves with 11 height positions
- The right compartment features a full-extension, slide-out crisper drawer that is removable for easy cleaning
- LowE coated, argon gas filled triple thermopane glass door provides protection from harmful UV light
- Stainless steel handle (1/8" diameter)
- Door lock model available
- Robust, concealed and covered hinges with built-in door stop and closer
- Adjustable grille can be shifted front-to-back and up-and-down
- Grille can accept an integrated toe-kick
- Integrated model requires 3/4" custom panel of your choice, or can accept U-Line Handleless Stainless Panel Accessory (must be ordered separately)
- Four independently adjustable leveling legs

## **MODEL DETAILS**

Model	Voltage/Hz	Door Swing	Finish	Shipping Weight
U-3036BVWCS-00B	115 / 60	Double Doors	Stainless Frame	247 lb
U-3036BVWCS-13B	115 / 60	Double Doors	Stainless Frame (Lock)	247 lb
U-3036BVWCINT-00B	115 / 60	Double Doors	Integrated Frame	230 lb
U-3036BVWCINT-60B	115 / 60	Double Doors	Integrated Solid	226 lb

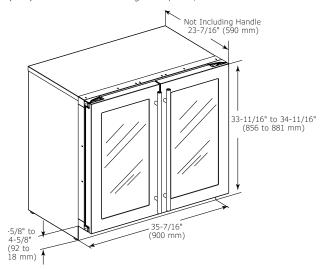
## **ACCESSORIES**

Model	Description	Finish	Shipping Weight
ULASHP18FRAME*	Stainless Handleless Panel Frame (single panel)	Stainless	6 lb
ULASHP18SOLID*	Stainless Handleless Panel Solid (single panel)	Stainless	9 lb

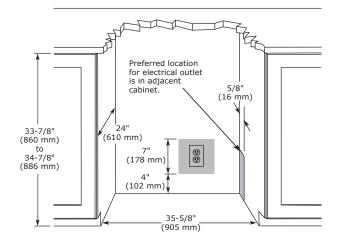
<sup>\*</sup>Installs on integrated models, 2 panels required.

## **DIMENSIONS**

Dimensions shown apply to all finishes, including Integrated (INT) models with 34'' integrated panel/frame installed.



## **CABINET CUT-OUT**



## **INSTALLATION NOTES**

When installing adjacent to wall, ensure 2  $\frac{1}{2}$ " clearance on hinged side for 90° door opening, allowing ample room for door handle.

No additional clearance around sides, top or rear of unit is needed for ventilation.

Do not obstruct front grille air flow.

## WARRANTY

- 1 Year (parts & labor) / 5 year sealed system (parts)
- + Additional 1 Year (parts & labor) warranty at no cost with product registration

See complete warranty for details

## **SPECIFICATIONS**

Model	3036BVWC	
Amps: Running	1.2	
Capacity: Bottle (12 oz)	79	
Capacity: Can (12 oz)	123	
Capacity: Volume (cu ft)	7.0	
Capacity: Wine Bottle (750 ml)	31	
Control Type	U-Select®	
Dimensions: Product Depth	23 7/16" / 590 mm	
Dimensions: Product Height	33 <sup>11</sup> / <sub>16</sub> " / 856 mm	
Dimensions: Product Width	35 <sup>7</sup> / <sub>16</sub> " / 900 mm	
Energy Consumption: Avg. Per Year	320 kWh	
ENERGY STAR	No	
Panel Height	30" / 762 mm	
Panel Thickness	<sup>3</sup> / <sub>4</sub> " / 20 mm	
Panel Type	2 <sup>3</sup> / <sub>4</sub> " / 70 mm Frame Panel or Solid Panel (-60 suffix)	
Panel Width	17 5/8" / 445 mm	
Product Weight: Max	221 lb	
Refrigerant Type	R600a (1.34 oz)	
Sabbath (Star K Certified)	Yes	
Temperature Range (Left)	Left Temp Range: 38°F - 65°F	
Temperature Range (Right)	Right Temp Range: 34°F - 70°F	

## **COOLING SYSTEM**





## **ELECTRICAL REQUIREMENTS**

This unit requires a grounded, polarized 115 VAC, 60 Hz, 15 A power supply (normal household current).











## **FEATURES & BENEFITS**

**PERFORMANCE** 

INTERIOR/EXTERIOR

INTEGRATION



STAINLESS FRAME



STAINLESS FRAME (LOCK)



INTEGRATED FRAME (STAINLESS HANDLELESS PANEL)\*



INTEGRATED FRAME



INTEGRATED SOLID



INTEGRATED SOLID (STAINLESS HANDLELESS PANEL)\*

- Volume of 4.9 cu ft holds up to 79 bottles (12 oz) or 123 cans (12 oz) and 10 wine bottles (750 ml)
- Digital Touch Pad Control is conveniently located on upper face of unit
- Temperature range: 34°F 45°F
- Convection cooling system rapidly and efficiently takes items to the set temperature

## Black interior is illuminated with LED lighting that automatically turns off when the door is closed, or can be set to stay on for 3 hours Full extension black coated wine racks allow for easy access and

- prevent bottles from shifting
- Wine racks accommodate a variety of bottle shapes and sizes
- Three adjustable tempered glass shelves with 7 height positions
- LowE coated, argon gas filled triple thermopane glass door provides protection from harmful UV light
- Stainless steel handle (1/8" diameter)
- The door swing on non-lock models is field reversible, and is shipped right-hand hinged
- Lock models must be ordered right-hand or left-hand hinged

## Robust, concealed and covered hinges with built-in door stop and closer

- Integrated model requires 3/4" custom panel of your choice, or can accept U-Line Handleless Stainless Panel Accessory (must be ordered separately)
- Fixed grille can accept an integrated toe-kick
- Four independently adjustable leveling legs provide a precise undercounter fit

## **MODEL DETAILS**

Model	Voltage/Hz	Door Swing	Finish	Shipping Weight
U-2224BEVS-00B	115 / 60	Field Reversible	Stainless Frame	156 lb
U-2224BEVS-13B	115 / 60	Right-Hand Hinged	Stainless Frame (Lock)	156 lb
U-2224BEVS-15B	115 / 60	Left-Hand Hinged	Stainless Frame (Lock)	156 lb
U-2224BEVINT-00B	115 / 60	Field Reversible	Integrated Frame	144 lb
U-2224BEVINT-60B	115 / 60	Field Reversible	Integrated Solid	132 lb

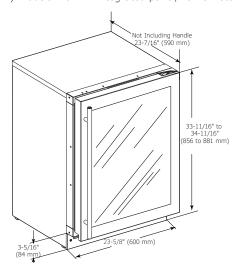
## **ACCESSORIES**

Model	Description	Finish	Shipping Weight
ULASHP24FRAME*	Stainless Handleless Panel Frame	Stainless	8 lb
ULASHP24SOLID*	Stainless Handleless Panel Solid	Stainless	12 lb

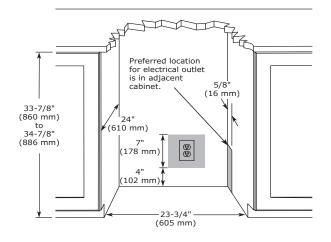
<sup>\*</sup>Installs on integrated models.

## **DIMENSIONS**

Dimensions shown apply to all finishes, including Integrated (INT) models with 34'' integrated panel/frame installed.



## **CABINET CUT-OUT**



## **INSTALLATION NOTES**

When installing adjacent to wall, ensure 2  $\frac{1}{2}$ " clearance on hinged side for 90° door opening, allowing ample room for door handle.

No additional clearance around sides, top or rear of unit is needed for ventilation.

Do not obstruct front grille air flow.

## **SPECIFICATIONS**

Model	2224BEV	
Amps: Running	1.2	
Capacity: Bottle (12 oz)	79	
Capacity: Can (12 oz)	123	
Capacity: Volume (cu ft)	4.9	
Capacity: Wine Bottle (750 ml)	10	
Control Type	Digital Touch Pad	
Dimensions: Product Depth	23 7/16" / 590 mm	
Dimensions: Product Height	33 <sup>11</sup> / <sub>16</sub> " / 856 mm	
Dimensions: Product Width	23 5/8" / 600 mm	
Energy Consumption: Avg. Per Year	270 kWh	
ENERGY STAR	ENERGY STAR / Tier 1	
Panel Height	30" / 762 mm	
Panel Thickness	<sup>3</sup> / <sub>4</sub> " / 20 mm	
Panel Type	2 3/4" / 70 mm Frame Panel or Solid Panel -60 Suffix	
Panel Width	23 ½" / 595 mm	
Product Weight: Max	135 lb	
Refrigerant Type	R600a (1.41 oz)	
Sabbath (Star K Certified)	Yes	
Temperature Range	34°F - 45°F	

## **COOLING SYSTEM**





## **ELECTRICAL REQUIREMENTS**

This unit requires a grounded, polarized 115 VAC, 60 Hz, 15 A power supply (normal household current).

## **WARRANTY**

- 1 Year (parts & labor) / 5 year sealed system (parts)
- + Additional 1 Year (parts & labor) warranty at no cost with product registration

See complete warranty for details

























INTEGRATED SOL ID



PERFORMANCE

- Volume of 3.4 cu ft holds up to 51 bottles (12 oz) or 87 cans (12 oz) and 7 wine bottles (750 ml)
- Digital Touch Pad Control is conveniently located on upper face
- Approximate temperature range: 34°F 45°F
- Convection cooling system rapidly and efficiently takes items to the set temperature

## • Black interior is illuminated with LED lighting that automatically turns off when the door is closed, or can be set to stay on for 3 INTERIOR/EXTERIOR hours • Full extension black coated wine racks allow for easy access

- Wine racks accommodate a variety of bottle shapes and sizes
- Three adjustable tempered glass shelves with 7 height positions
- LowE coated, argon gas filled, triple thermopane glass door provides protection from harmful UV Light
- Stainless steel handle (1/8" diameter)
- The door swing on non-lock models is field reversible, and is shipped right-hand hinged
- Lock models must be ordered right-hand or left-hand hinged
- Robust, concealed, and covered hinges with built-in door stop
- Integrated model requires 3/4" custom panel of your choice, or can accept U-Line Handleless Stainless Panel Accessory (must be ordered separately)
- · Fixed grille can accept an integrated toe-kick
- Four independently adjustable leveling legs provide a precise undercounter fit

## **MODEL DETAILS**

Model	Voltage/Hz	Door Swing	Finish	Shipping Weight
U-2218BEVS-00A	115 / 60	Field Reversible	Stainless Frame	127 lb
U-2218BEVS-13A	115 / 60	Right-Hand Hinged	Stainless Frame (Lock)	127 lb
U-2218BEVS-15A	115 / 60	Left-Hand Hinged	Stainless Frame (Lock)	127 lb
U-2218BEVINT-00A	115 / 60	Field Reversible	Integrated Frame	125 lb
U-2218BEVINT-60A	115 / 60	Field Reversible	Integrated Solid	119 lb

INTEGRATION

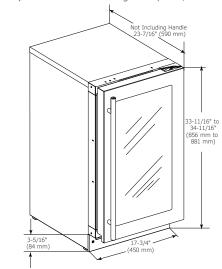
## **ACCESSORIES**

Model	Description	Finish	Shipping Weight
ULASHP18FRAME*	Stainless Handleless Panel Frame	Stainless	8 lb
ULASHP18SOLID*	Stainless Handleless Panel Solid	Stainless	12 lb

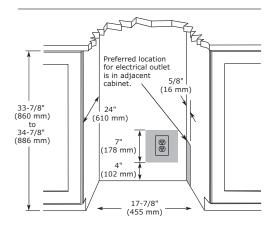
<sup>\*</sup>Installs on integrated models.

## **DIMENSIONS**

Dimensions shown apply to all finishes, including Integrated (INT) models with 34'' integrated panel/frame installed.



## **CABINET CUT-OUT**



## **SPECIFICATIONS**

Model	2218BEV	
Amps: Running	1.2	
Capacity: Bottle (12 oz)	51	
Capacity: Can (12 oz)	87	
Capacity: Volume (cu ft)	3.4	
Capacity: Wine Bottle (750 ml)	7	
Control Type	Digital Touch Pad	
Dimensions: Product Depth	23 7/16" / 590 mm	
Dimensions: Product Height	33 <sup>11</sup> / <sub>16</sub> " / 856 mm	
Dimensions: Product Width	17 <sup>3</sup> / <sub>4</sub> " / 450 mm	
Energy Consumption: Avg. Per Year	260	
ENERGY STAR	ENERGY STAR / Tier 1	
Panel Height	30" / 762 mm	
Panel Thickness	<sup>3</sup> / <sub>4</sub> " / 20 mm	
Panel Type	2 3/4" / 70 mm Frame Panel or Solid Panel (-60 suffix)	
Panel Width	17 5/8" / 445 mm	
Product Weight: Max	119 lbs	
Refrigerant Type	R600a (1.06 oz)	
Sabbath (Star K Certified)	Yes	
Temperature Range	34°F - 45°F	

## **INSTALLATION NOTES**

When installing adjacent to wall, ensure 2  $\frac{1}{2}$ " clearance on hinged side for 90° door opening, allowing ample room for door handle.

No additional clearance around sides, top or rear of unit is needed for ventilation.

Do not obstruct front grille air flow.

## **COOLING SYSTEM**





## **ELECTRICAL REQUIREMENTS**

This unit requires a grounded, polarized  $115\ VAC$ ,  $60\ Hz$ ,  $15\ A$  power supply (normal household current).

## **WARRANTY**

- 1 Year (parts & labor) / 5 year sealed system (parts)
- + Additional 1 Year (parts & labor) warranty at no cost with product registration

See complete warranty for details





















Stainless Frame

Integrated Frame

Integrated Solid

## **Additional Options**

Stainless lock model available



Stainless Lock Model

## **Key Features**

- Convection cooling system provides a quick cool down and consistent temperature
- Extended lower interior maximizes storage options
- Black interior
- LowE coated, argon gas filled, dual thermopane glass door provides protection from harmful UV Light
- Stainless steel full-wrap door and handle (7/8" diameter)
- Stainless steel grille (stainless model), black metal grille (integrated models)
- Two, three-quarter extension, black wine racks
- Two adjustable tempered glass shelves

- Digital touch pad control
- Temperature range: 34°F to 60°F
- Bright white LED lighting
- Volume of 5.5 cu ft holds up to 16 wine bottles (750 ml), and 85 bottles (12 oz) or 105 cans (12 oz)
- Integrated model requires 3/4" custom door panel and handle (not supplied by U-Line)
- Field reversible door is shipped right-hand hinged
- Built-in or freestanding
- Four adjustable leveling legs

## **Model Details**

Model	Voltage/Hz	Door Swing	Finish	Shipping Weight
UHBV124-SG01A	115 / 60	Field Reversible	Stainless Frame	120 lb
UHBV124-SG31A	115 / 60	Field Reversible	Stainless Frame (Lock)	120 lb
UHBV124-IG01A	115 / 60	Field Reversible	Integrated Frame	115 lb
UHBV124-IS01A	115 / 60	Field Reversible	Integrated Solid	105 lb

Model	Description	Finish	Shipping Weight
ULAFREESTANDB	Freestanding Kit	Black	3 lb

## **Front Side** Top 23 15/16" 22 ½" (608 mm) 24 3/8" (572 mm) (613 mm) 20 1/2" (521 mm) 20 %" (530 mm) 22 1/2" 34 1/8" to 35 1/8" (572 mm) 28" (867 mm to (711 mm) (686 mm) 892 mm) 17 ¾" (48mm) (451 mm) 12 %" (321 mm) 24 1/2" (622mm) (91 mm) 1" (25 mm)

## **Specifications**

Model	HBV124
Amps: Running (115 v)	1.2 A
Capacity Bottle	85
Capacity Can	105
Capacity: Total Volume (cu ft)	5.5 cu ft
Capacity: Wine Bottle (750 ml)	16
Dimensions: Product Depth	22 ½" / 572 mm
Dimensions: Product Height	34 ½" / 867 mm
Dimensions: Product Width	23 <sup>15</sup> / <sub>16</sub> " / 608 mm
ENERGY STAR (Glass)	No
ENERGY STAR (Solid)	Tier 3
Energy Consumption: Avg. Per Year	310 kWh
Panel Height	30 <sup>1</sup> / <sub>4</sub> " / 768 mm
Panel Thickness	<sup>3</sup> / <sub>4</sub> " / 20 mm
Panel Type	2 3/4" / 70 mm Frame or Solid Panel
Panel Width	23 <sup>3</sup> / <sub>4</sub> " / 603 mm
Refrigerant Type	R600a (1.34 oz)
Sabbath (Star K Certified)	Yes
Temperature Range	34°F to 60°F

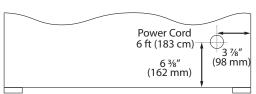
## Warranty

- 1 Year (parts & labor) / 5 year sealed system (parts)
- + Additional 1 Year (parts & labor) warranty at no cost with product registration

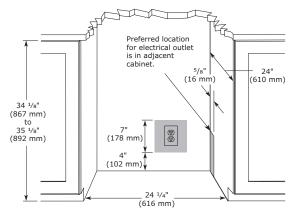
See complete warranty for details



## **Back**



## **Cabinet Cut-Out**



- 24" cutout width sufficient if door protrudes beyond adjacent cabinetry
- No additional clearance is needed for ventilation
- Do not obstruct front grille air flow





















Stainless Frame

Integrated Frame

Integrated Solid

## **Key Features**

- Convection cooling system provides a quick cool down and consistent temperature
- Black interior
- LowE coated, argon gas filled, dual thermopane glass door provides protection from harmful UV Light
- Stainless steel full-wrap door and handle (1/8" diameter)
- Stainless steel grille (stainless model), black metal grille (integrated models)
- Two, three-quarter extension, black wine racks
- Two adjustable tempered glass shelves

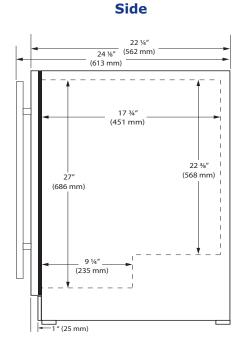
- Digital touch pad control
- Temperature range: 34°F to 60°F
- Bright white LED lighting
- Volume of 2.9 cu ft holds up to 8 wine bottles (750 ml), and 48 bottles (12 oz) or 60 cans (12 oz)
- Integrated model requires 3/4" custom door panel and handle (not supplied by U-Line)
- Field reversible door is shipped right-hand hinged
- Built-in or freestanding
- Four adjustable leveling legs

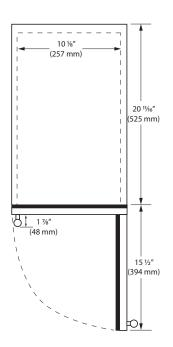
## **Model Details**

Model	Voltage/Hz	Door Swing	Finish	Shipping Weight
UHBV115-SG01A	115 / 60	Field Reversible	Stainless Frame	96 lb
UHBV115-IG01A	115 / 60	Field Reversible	Integrated Frame	93 lb
UHBV115-IS01A	115 / 60	Field Reversible	Integrated Solid	89 lb

# 14 ½ 6" (379 mm) 28" (711 mm) 34 ½ 10 35 ½ 10 892 mm) 34 ½ 25 10 35 ½ 10 35

**Front** 

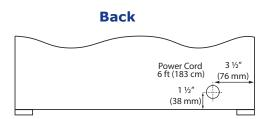




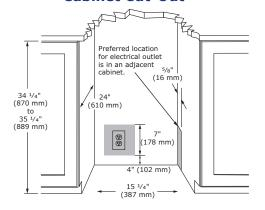
Top

## **Specifications**

Model	HBV115
Amps: Running (115 v)	1.2 A
Capacity Bottle	48
Capacity Can	60
Capacity: Total Volume (cu ft)	2.9 cu ft
Capacity: Wine Bottle (750 ml)	8
Dimensions: Product Depth	22 <sup>1</sup> / <sub>4</sub> " / 562 mm
Dimensions: Product Height	34 ½" / 867 mm
Dimensions: Product Width	14 <sup>15</sup> / <sub>16</sub> " / 379 mm
ENERGY STAR (Glass)	No
ENERGY STAR (Solid)	Tier 3
Energy Consumption: Avg. Per Year	285 kWh
Panel Height	30 <sup>1</sup> / <sub>4</sub> " / 768 mm
Panel Thickness	3/4" / 20 mm
Panel Type	2 3/4" / 70 mm Frame or Solid Panel
Panel Width	14 ¾" / 375 mm
Refrigerant Type	R600a (1.23 oz)
Sabbath (Star K Certified)	Yes
Temperature Range	34°F to 60°F



## **Cabinet Cut-Out**



## **Warranty**

- 1 Year (parts & labor) / 5 year sealed system (parts)
- + Additional 1 Year (parts & labor) warranty at no cost with product registration

See complete warranty for details



- 15" cutout width sufficient if door protrudes beyond adjacent cabinetry
- No additional clearance is needed for ventilation
- Do not obstruct front grille air flow



















Stainless Solid

Stainless Frame

## **Key Features**

- Convection cooling system provides a quick cool down and consistent temperature
- Extended lower interior maximizes storage options
- Digital touch pad control with blue LED display
- Stainless steel grille, and full-wrap door
- Volume of 5.4 cu ft holds up to 117 bottles (12 oz) or 194 cans (12 oz) and 6 wine bottles (750 ml)
- Temperature range: 34°F 60°F

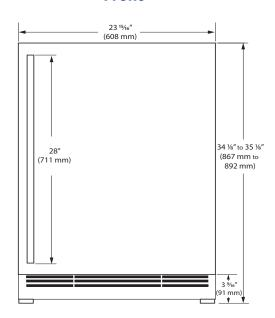
- Bright white LED lighting
- Black interior
- Three adjustable tempered glass shelves
- Stainless steel handle (1/8" diameter)
- Field reversible door is shipped right-hand hinged
- Built-in or freestanding
- Four adjustable leveling legs

## **Model Details**

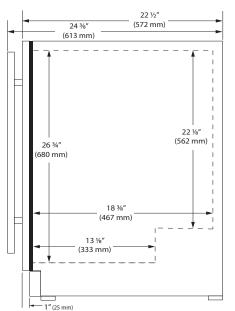
Model	Voltage/Hz	Door Swing	Finish	Shipping Weight
UHBV024-SG01A	115 / 60	Field Reversible	Stainless Frame	124 lb
UHBV024-SS01A	115 / 60	Field Reversible	Stainless Solid	110 lb

Model	Description	Finish	Shipping Weight
ULAFREESTANDB	Freestanding Kit	Black	3 lb

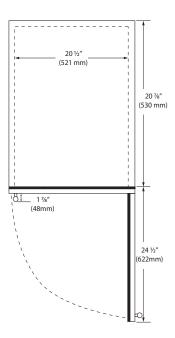
## **Front**



## **Side**




## Top



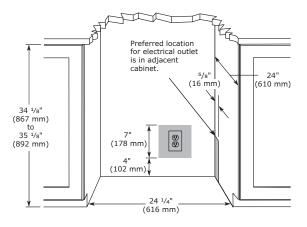
## **Specifications**

Model	HBV024
Amps: Running	1.2
Capacity: Volume (cu ft)	5.7
Capacity: Wine Bottle (750 ml)	6
Dimensions: Product Depth	22 ½" / 572 mm
Dimensions: Product Height	34 ½" / 867 mm
Dimensions: Product Width	23 <sup>15</sup> / <sub>16</sub> " / 608 mm
Energy Consumption: Avg. Per Year	310 kWh
ENERGY STAR (Glass)	No
ENERGY STAR (solid)	Tier 3
Product Weight: Max	124 lb
Refrigerant Type:	R600a (1.34 oz)
Sabbath (Star K Certified)	Yes
Temperature Range	34°F - 60°F

## **Back**



## **Cabinet Cut-Out**



## **Warranty**

- 1 Year (parts & labor) / 5 year sealed system (parts)
- Additional 1 Year (parts & labor) warranty at no cost with product registration

See complete warranty for details



- No additional clearance is needed for ventilation
- Do not obstruct front grille air flow











## Wine Refrigerators



Properly preserve your favorite varietals of wine & champagne in style. As the first North American appliance manufacturer to develop a residential wine preservation refrigerator, we understand that wine requires proper storage. Our wide range of models with advanced temperature management systems best accommodate your wine preservation requirements and personal taste—in wine, as well as décor.



## **HWD524** • 24" Dual-Zone Wine Refrigerator • 5 Class











Stainless Frame

Integrated Frame

Integrated Solid

## **Additional Options**

- Accessory panels are designed for easy installation on Integrated models
- Stainless lock model available







**Key Features** 

- Industry Exclusive: Full-depth lower interior maximizes storage options
- Industry Leading: Variable speed compressor delivers maximum energy efficiency, faster temperature response, and quieter operation
- Stainless steel interior
- Stainless steel cabinet, toe kick, and accents
- U-Adjust® Interior: 17 adjustable positions
- Six removable, full-extension wine racks
- Wine racks accommodate a variety of bottle shapes and sizes and can be configured to store champagne and magnum bottles
- Convection cooling system provides a quick cool down and consistent temperature
- Independently controlled dual-zones
- Adjustable bright white or blue LED lighting

- Temperature range: (upper compartment) 38°F 65°F;
   (lower compartment) 38°F 65°F (The upper temperature must be ≥ the lower temperature, maximum 20° higher)
- Soft close door with articulating hinge
- Volume of 5.1 cu ft holds up to 42 wine bottles (750 ml)
- Digital touch pad control with blue LED display
- Stainless steel handle (1/8" diameter)
- Integrated model requires <sup>3</sup>/<sub>4</sub>" custom door panel and handle (not supplied by U-Line)
- Field reversible door is shipped right-hand hinged
- Built-in or freestanding
- Four adjustable leveling legs

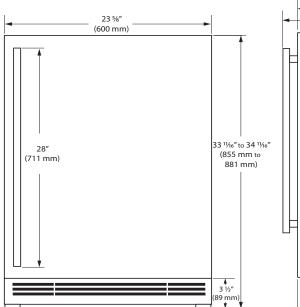
## **Model Details**

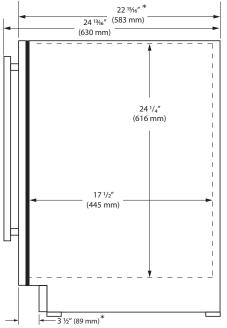
Model	Voltage/Hz	Door Swing	Finish	Shipping Weight
UHWD524-SG01A	115 / 60	Field Reversible	Stainless Frame	158 lb
UHWD524-SG41A	115 / 60	Right-Hand Hinged	Stainless Frame (with lock)	159 lb
UHWD524-SG51A	115 / 60	Left-Hand Hinged	Stainless Frame (with lock)	159 lb
UHWD524-IG01A	115 / 60	Field Reversible	Integrated Frame	153 lb
UHWD524-IS01A	115 / 60	Field Reversible	Integrated Solid	147 lb

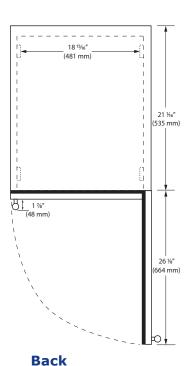
Model	Description	Finish	Shipping Weight
ULAGRILLE24	Adjustable Grille (Accepts Integrated Panel)	Black	3 lb
ULASHP24FRAME*	Stainless Handleless Panel Frame	Stainless	10 lb
ULASHP24SOLID*	Stainless Handleless Panel Solid	Stainless	15 lb

Front Side Top









## **Specifications**

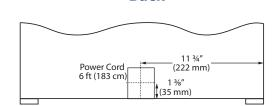
Model	HWD524
Amps: Running	1.2
Capacity: Bottle (12 oz)	N/A
Capacity: Can (12 oz)	N/A
Capacity: Volume (cu ft)	5.1
Capacity: Wine Bottle (750 ml)	42
Dimensions: Product Depth	22 <sup>15</sup> / <sub>16</sub> " / 583 mm
Dimensions: Product Height (Min.)	33 <sup>11</sup> / <sub>16</sub> " / 855 mm
Dimensions: Product Width	23 <sup>5</sup> /8" / 600 mm
Energy Consumption: Avg. Per Year	195 kWh
Panel Height	30" / 762 mm
Panel Thickness	³⁄₄" / 20 mm
Panel Type	2 ¾" / 70 mm Frame Panel or Solid Panel
Panel Width	23 ½" / 595 mm
Product Weight: Max	147 lb
Refrigerant Type:	R600a (0.92 oz)
Sabbath (Star K Certified)	Yes
Temperature Range (upper)	38°F - 65°F
Temperature Range (lower)	38°F - 65°F

## Warranty

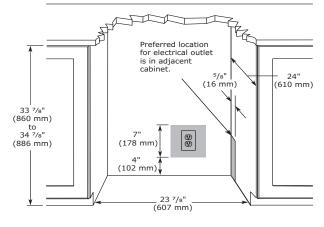
- 2 Year (parts & labor) / 5 year sealed system (parts)
- + Additional 1 Year (parts & labor) warranty at no cost with product registration

See complete warranty for details





## **Cabinet Cut-Out**



- No additional clearance is needed for ventilation
- Do not obstruct front grille air flow









## **HWC524** • 24" Wine Refrigerator • 5 Class











Stainless Frame

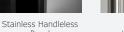
Integrated Frame

Integrated Solid

## **Additional Options**

- Accessory panels are designed for easy installation on Integrated models
- Stainless lock model available







Stainless Lock Model

## **Key Features**

- Industry Exclusive: Full-depth lower interior maximizes storage options
- Industry Leading: Variable speed compressor delivers maximum energy efficiency, faster temperature response, and quieter operation
- Stainless steel interior
- Stainless steel cabinet, toe kick, and accents
- U-Adjust® Interior: 19 adjustable positions
- Seven removable, full-extension wine racks
- Wine racks accommodate a variety of bottle shapes and sizes and can be configured to store champagne and magnum bottles
- Convection cooling system provides a quick cool down and consistent temperature
- Temperature range: 33°F 70°F

- Adjustable bright white or blue LED lighting
- Soft close door with articulating hinge
- Volume of 5.2 cu ft holds up to 49 wine bottles (750 ml)
- Digital touch pad control with blue LED display
- Stainless steel handle (1/8" diameter)
- Integrated model requires 3/4" custom door panel and handle (not supplied by U-Line)
- Field reversible door is shipped right-hand hinged
- Built-in or freestanding
- Four adjustable leveling legs

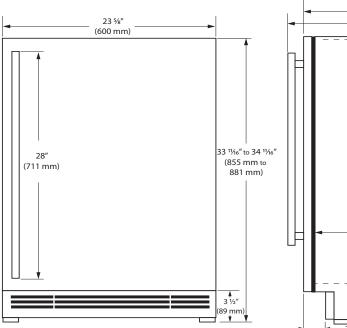
## **Model Details**

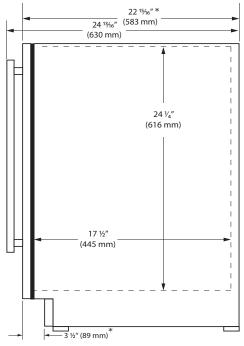
Model	Voltage/Hz	Door Swing	Finish	Shipping Weight
UHWC524-SG01A	115 / 60	Field Reversible	Stainless Frame	163 lb
UHWC524-SG41A	115 / 60	Right-Hand Hinged	Stainless Frame (with lock)	163 lb
UHWC524-SG51A	115 / 60	Left-Hand Hinged	Stainless Frame (with lock)	163 lb
UHWC524-IG01A	115 / 60	Field Reversible	Integrated Frame	156 lb
UHWC524-IS01A	115 / 60	Field Reversible	Integrated Solid	139 lb

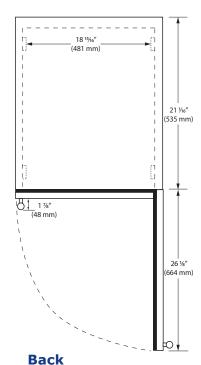
Model	Description	Finish	Shipping Weight
ULAGRILLE24	Adjustable Grille (Accepts Integrated Panel)	Black	3 lb
ULASHP24FRAME*	Stainless Handleless Panel Frame	Stainless	10 lb
ULASHP24SOLID*	Stainless Handleless Panel Solid	Stainless	15 lb

Front Side Top

\*Add  $^{1}\!/_{2}$ " for Integrated models with  $^{3}\!/_{4}$ " integrated panel installed.





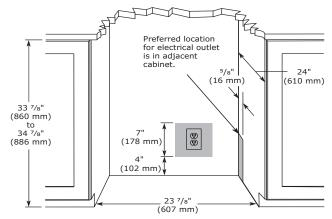


**Specifications** 

Model	HWC524
Amps: Running	1.2
Capacity: Bottle (12 oz)	N/A
Capacity: Can (12 oz)	N/A
Capacity: Volume (cu ft)	5.2
Capacity: Wine Bottle (750 ml)	49
Dimensions: Product Depth	22 <sup>15</sup> / <sub>16</sub> " / 583 mm
Dimensions: Product Height (Min.)	33 <sup>11</sup> / <sub>16</sub> " / 855 mm
Dimensions: Product Width	23 <sup>5</sup> /8" / 600 mm
Energy Consumption: Avg. Per Year	275 - 305 kWh
ENERGY STAR (glass door)	No
ENERGY STAR (solid door)	Yes
Panel Height	30" / 762 mm
Panel Thickness	³⁄4" / 20 mm
Panel Type	2 3/4" / 70 mm Frame Panel or Solid Panel
Panel Width	23 ½" / 595 mm
Product Weight: Max	163 lb
Refrigerant Type:	R600a (1.34 oz)
Sabbath (Star K Certified)	Yes
Temperature Range	33°F - 70°F

# Power Cord (222 mm) 6 ft (183 cm) 1 3/4" (35 mm)

## **Cabinet Cut-Out**



## **Warranty**

- 2 Year (parts & labor) / 5 year sealed system (parts)
- + Additional 1 Year (parts & labor) warranty at no cost with product registration

See complete warranty for details



- No additional clearance is needed for ventilation
- Do not obstruct front grille air flow





















Stainless Frame

Integrated Frame

Integrated Solid

## **Additional Options**

- Accessory panels are designed for easy installation on Integrated models
- Stainless lock model available





Stainless Handleless Panel

Stainless Lock Model

## **Key Features**

- Industry Exclusive: Full-depth lower interior maximizes storage options
- Industry Leading: Variable speed compressor delivers maximum energy efficiency, faster temperature response, and quieter operation
- Stainless steel interior
- Stainless steel cabinet, toe kick, and accents
- U-Adjust® Interior: 19 adjustable positions
- Seven removable, full-extension wine racks
- Wine racks accommodate a variety of bottle shapes and sizes and can be configured to store champagne and magnum bottles
- Convection cooling system provides a quick cool down and consistent temperature
- Temperature range: 33°F 70°F

- · Adjustable bright white or blue LED lighting
- Soft close door with articulating hinge
- Volume of 3.7 cu ft holds up to 35 wine bottles (750 ml)
- Digital touch pad control with blue LED display
- Stainless steel handle (7/8" diameter)
- Integrated model requires <sup>3</sup>/<sub>4</sub>" custom door panel and handle (not supplied by U-Line)
- Field reversible door is shipped right-hand hinged
- Built-in or freestanding
- Four adjustable leveling legs

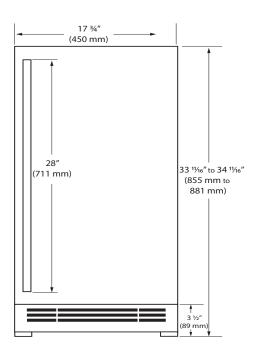
## **Model Details**

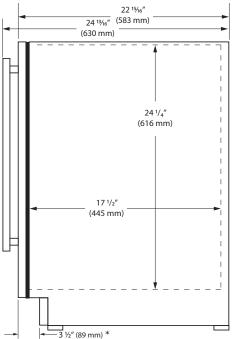
Model	Voltage/Hz	Door Swing	Finish	Shipping Weight
UHWC518-SG01A	115 / 60	Field Reversible	Stainless Frame	128 lb
UHWC518-SG41A	115 / 60	Right-Hand Hinged	Stainless Frame (with lock)	128 lb
UHWC518-SG51A	115 / 60	Left-Hand Hinged	Stainless Frame (with lock)	128 lb
UHWC518-IG01A	115 / 60	Field Reversible	Integrated Frame	124 lb
UHWC518-IS01A	115 / 60	Field Reversible	Integrated Solid	109 lb

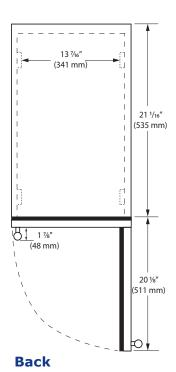
Model	Description	Finish	Shipping Weight
ULAGRILLE18	Adjustable Grille (Accepts Integrated Panel)	Black	1.5 lb
ULASHP18FRAME*	Stainless Handleless Panel Frame	Stainless	8 lb
ULASHP18SOLID*	Stainless Handleless Panel Solid	Stainless	12 lb

## Front Side Top

\*Add  $^{1}\!/_{2}$ " for Integrated models with  $^{3}\!/_{4}$ " integrated panel installed.





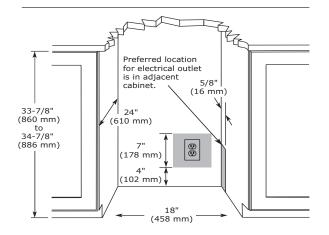


## **Specifications**

Model	HWC518
Amps: Running	1.2
Capacity: Bottle (12 oz)	N/A
Capacity: Can (12 oz)	N/A
Capacity: Volume (cu ft)	3.7
Capacity: Wine Bottle (750 ml)	35
Dimensions: Product Depth	22 <sup>15</sup> / <sub>16</sub> " / 583 mm
Dimensions: Product Height (Min.)	33 <sup>11</sup> / <sub>16</sub> " / 855 mm
Dimensions: Product Width	17 <sup>3</sup> / <sub>4</sub> " / 450 mm
Energy Consumption: Avg. Per Year	260 - 290 kWh
ENERGY STAR (glass door)	No
ENERGY STAR (solid door)	Yes
Panel Height	30" / 762 mm
Panel Thickness	<sup>3</sup> / <sub>4</sub> " / 20 mm
Panel Type	2 ¾" / 70 mm Frame Panel or Solid Panel
Panel Width	17 5/8" / 445 mm
Product Weight: Max	128 lb
Refrigerant Type:	R600a (1.23 oz)
Sabbath (Star K Certified)	Yes
Temperature Range	33°F - 70°F

## 8 ¾" (222 mm) Power Cord 6 ft (183 cm) 1 ¾" (35 mm)

## **Cabinet Cut-Out**



## **Installation Notes**

- No additional clearance is needed for ventilation
- Do not obstruct front grille air flow











## Warranty

- 2 Year (parts & labor) / 5 year sealed system (parts)
- + Additional 1 Year (parts & labor) warranty at no cost with product registration

See complete warranty for details

## **HWC515** • 15" Wine Refrigerator • 5 Class











Stainless Frame

Integrated Frame

Integrated Solid

## **Additional Options**

- Accessory panels are designed for easy installation on Integrated models
- Stainless lock model available





Stainless Handleless

Stainless Lock Model

## **Key Features**

- Industry Exclusive: Full-depth lower interior maximizes storage options
- Industry Leading: Variable speed compressor delivers maximum energy efficiency, faster temperature response, and quieter operation
- · Stainless steel interior
- Stainless steel cabinet, toe kick, and accents
- U-Adjust® Interior: 19 adjustable positions
- Seven removable, full-extension wine racks
- Wine racks accommodate a variety of bottle shapes and sizes and can be configured to store champagne and magnum bottles
- Convection cooling system provides a quick cool down and consistent temperature
- Temperature range: 33°F 70°F

- Adjustable bright white or blue LED lighting
- Soft close door with articulating hinge
- Volume of 2.9 cu ft holds up to 28 wine bottles (750 ml)
- Digital touch pad control with blue LED display
- Stainless steel handle (1/8" diameter)
- Integrated model requires 3/4" custom door panel and handle (not supplied by U-Line)
- Field reversible door is shipped right-hand hinged
- Built-in or freestanding
- Four adjustable leveling legs

## **Model Details**

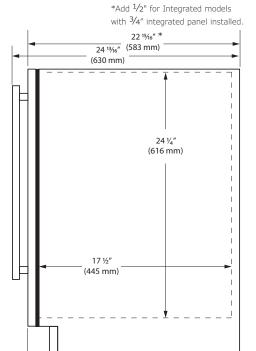
Model	Voltage/Hz	Door Swing	Finish	Shipping Weight
UHWC515-SG01A	115 / 60	Field Reversible	Stainless Frame	105 lb
UHWC515-SG41A	115 / 60	Right-Hand Hinged	Stainless Frame (with lock)	105 lb
UHWC515-SG51A	115 / 60	Left-Hand Hinged	Stainless Frame (with lock)	105 lb
UHWC515-IG01A	115 / 60	Field Reversible	Integrated Frame	103 lb
UHWC515-IS01A	115 / 60	Field Reversible	Integrated Solid	88 lb

Model	Description	Finish	Shipping Weight
ULAGRILLE15	Adjustable Grille (Accepts Integrated Panel)	Black	1.5 lb
ULASHP15FRAME*	Stainless Handleless Panel Frame	Stainless	5 lb
ULASHP15SOLID*	Stainless Handleless Panel Solid	Stainless	6 lb

## **Front**

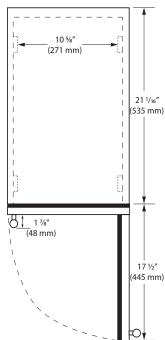
## 14 <sup>15</sup>/16" (379 mm) 28" 33 ½16" to 34 ½16" (711 mm) (855 mm to 881 mm) (89 mm

## **Side**



-3 ½" (89 mm)\*

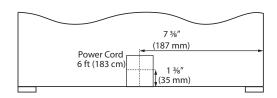
## Top



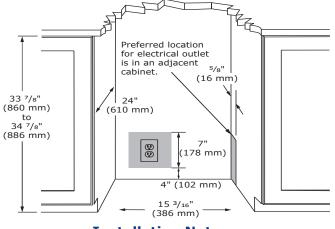
## **Specifications**

Model	HWC515	
Amps: Running	1.2	
Capacity: Bottle (12 oz)	N/A	
Capacity: Can (12 oz)	N/A	
Capacity: Volume (cu ft)	2.9	
Capacity: Wine Bottle (750 ml)	28	
Dimensions: Product Depth	22 <sup>15</sup> / <sub>16</sub> " / 583 mm	
Dimensions: Product Height (Min.)	33 <sup>11</sup> / <sub>16</sub> " / 855 mm	
Dimensions: Product Width	14 <sup>15</sup> / <sub>16</sub> " / 379 mm	
Energy Consumption: Avg. Per Year	255 - 285 kWh	
ENERGY STAR (glass door)	No	
ENERGY STAR (solid door)	Yes	
Panel Height	30" / 762 mm	
Panel Thickness	³⁄4" / 20 mm	
Panel Type	2 ¾" / 70 mm Frame Panel or Solid Panel	
Panel Width	14 <sup>15</sup> / <sub>16</sub> " / 379 mm	
Product Weight: Max	105 lb	
Refrigerant Type:	R600a (1.06 oz)	
Sabbath (Star K Certified)	Yes	
Temperature Range	33°F - 70°F	

## **Back**



## **Cabinet Cut-Out**



## Warranty

- 2 Year (parts & labor) / 5 year sealed system (parts)
- Additional 1 Year (parts & labor) warranty at no cost with product registration

See complete warranty for details



- 15" Cutout width may be sufficient if opening is exact and square
- No additional clearance is needed for ventilation
- Do not obstruct front grille air flow













## **FEATURES & BENEFITS**





STAINLESS FRAME



INTEGRATED FRAME



STAINLESS FRAME (LOCK)



**INTEGRATED** SOLID



**INTEGRATED** 

**INTEGRATED** SOLID (STAINLESS HANDLELESS PANEL)\*

## • Volume of 7.0 cu ft holds up to 62 wine bottles (750 ml)

- U-Select® Control with digital OLED display
- Temperature range: 38°F 65°F
- Convection cooling system rapidly and efficiently takes items to the set temperature
- U-Select® Control has three distinct modes: Sparkling Wine: 38°F - 50°F, White Wine: 45°F - 55°F, Red Wine: 55°F - 65°F
- · Independently controlled dual-zones
- Rubber mounted compressor virtually eliminates vibration

# INTERIOR/EXTERIOR

PERFORMANCE

## • Black interior is illuminated with LED theater lighting that automatically turns off when the door is closed, or can be set to stay on for 3, 6, or 24 hours

- Full extension black coated wine racks allow for easy access and prevent bottles from shifting
- Wine racks accommodate a variety of bottle shapes and sizes; the fourth and fifth racks allow for larger diameter wine and champagne bottles
- LowE coated, argon gas filled triple thermopane glass door provides protection from harmful UV light
- Stainless steel handle (7/8" diameter)
- Door lock model available

## INTEGRATION

## • Robust, concealed and covered hinges with built-in door stop and closer

- Adjustable grille can be shifted front-to-back and up-and-
- Integrated model requires 3/4" custom panel of your choice, or can accept U-Line Handleless Stainless Panel Accessory (must be ordered separately)
- Grille can accept an integrated toe-kick
- Four independently adjustable leveling legs

## **MODEL DETAILS**

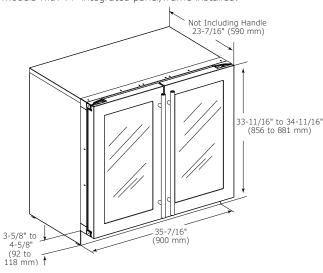
Model	Voltage/Hz	Door Swing	Finish	Shipping Weight
U-3036WCWCS-00B	115 / 60	Double Doors	Stainless Frame	252 lb
U-3036WCWCS-13B	115 / 60	Double Doors	Stainless Frame (Lock)	252 lb
U-3036WCWCINT-00B	115 / 60	Double Doors	Integrated Frame	235 lb
U-3036WCWCINT-60B	115 / 60	Double Doors	Integrated Solid	234 lb

## **ACCESSORIES**

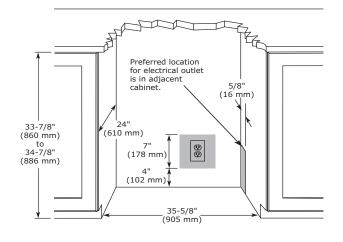
Model	Description	Finish	Shipping Weight
ULASHP18FRAME*	Stainless Handleless Panel Frame (single panel)	Stainless	6 lb
ULASHP18SOLID*	Stainless Handleless Panel Solid (single panel)	Stainless	9 lb

### **DIMENSIONS**

Dimensions shown apply to all finishes, including Integrated (INT) models with  $34^{\prime\prime}$  integrated panel/frame installed.



### **CABINET CUT-OUT**



### **SPECIFICATIONS**

Model	3036WCWC
Amps: Running	1.2
Capacity: Volume (cu ft)	7.0
Capacity: Wine Bottle (750 ml)	62
Control Type	U-Select®
Dimensions: Product Depth	23 7/16" / 590 mm
Dimensions: Product Height	33 <sup>11</sup> / <sub>16</sub> " / 856 mm
Dimensions: Product Width	35 7/16" / 900 mm
Energy Consumption: Avg. Per Year	115 kWh
ENERGY STAR	N/A
Panel Height	30" / 762 mm
Panel Thickness	<sup>3</sup> / <sub>4</sub> " / 20 mm
Panel Type	2 <sup>3</sup> / <sub>4</sub> " / 70 mm Frame Panel or Solid Panel (-60 suffix)
Panel Width	17 5/8" / 445 mm
Product Weight: Max	226 lb
Refrigerant Type	R600a (1.34 oz)
Sabbath (Star K Certified)	Yes
Temperature Range	38°F - 65°F

### **COOLING SYSTEM**





### **ELECTRICAL REQUIREMENTS**

This unit requires a grounded, polarized 115 VAC, 60 Hz, 15 A power supply (normal household current).

### **INSTALLATION NOTES**

When installing adjacent to wall, ensure 2  $^1/_2$ " clearance on hinged side for 90° door opening, allowing ample room for door handle.

No additional clearance around sides, top or rear of unit is needed for ventilation.

Do not obstruct front grille air flow.

### **WARRANTY**

- 1 Year (parts & labor) / 5 year sealed system (parts)
- + Additional 1 Year (parts & labor) warranty at no cost with product registration

See complete warranty for details











### FEATURES & BENEFITS

# . 00 134 889







STAINLESS FRAME (LOCK)



INTEGRATED FRAME (STAINLESS HANDLELESS PANEL)\*



INTEGRATED FRAME



INTEGRATED SOLID



INTEGRATED SOLID (STAINLESS HANDLELESS PANEL)\*

### PERFORMANCE

- Volume of 4.7 cu ft holds up to 43 wine bottles (750 ml)
- Digital Touch Pad Control is conveniently located on upper face of unit
- Temperature range: 34°F 65°F
- · Passive cooling system
- Rubber mounted compressor virtually eliminates vibration

# INTERIOR/EXTERIOR

### Black interior is illuminated with LED lighting that automatically turns off when the door is closed, or can be set to stay on for 3 hours Full extension black coated wine racks allow for easy access and

- Full extension black coated wine racks allow for easy access and prevent bottles from shifting
- Wine racks accommodate a variety of bottle shapes and sizes, while the third and sixth racks allow for larger diameter wine and champagne bottles
- LowE coated, argon gas filled triple thermopane glass door provides protection from harmful UV light
- Stainless steel handle (1/8" diameter)
- The door swing on non-lock models is field reversible and is shipped right-hand hinged
- Lock models must be ordered right-hand or left-hand hinged

### INTEGRATION

- Robust, concealed and covered hinges with built-in door stop and closer
- Integrated model requires 3/4" custom panel of your choice, or can accept U-Line Handleless Stainless Panel Accessory (must be ordered separately)
- Fixed grille can accept an integrated toe-kick
- Four independently adjustable leveling legs provide a precise undercounter fit

### **MODEL DETAILS**

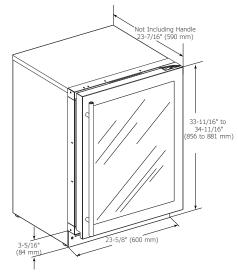
Model	Voltage/Hz	Door Swing	Finish	Shipping Weight
U-2224ZWCS-00B	115 / 60	Field Reversible	Stainless Frame	160 lb
U-2224ZWCS-13B	115 / 60	Right-Hand Hinged	Stainless Frame (Lock)	160 lb
U-2224ZWCS-15B	115 / 60	Left-Hand Hinged	Stainless Frame (Lock)	160 lb
U-2224ZWCINT-00B	115 / 60	Field Reversible	Integrated Frame	157 lb
U-2224ZWCINT-60B	115 / 60	Field Reversible	Integrated Solid	150 lb

### **ACCESSORIES**

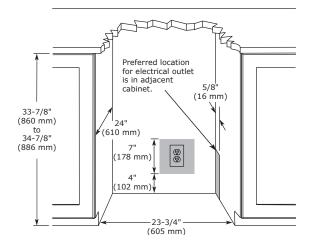
Model	Description	Finish	Shipping Weight
ULASHP24FRAME*	Stainless Handleless Panel Frame	Stainless	8 lb
ULASHP24SOLID*	Stainless Handleless Panel Solid	Stainless	12 lb

### **DIMENSIONS**

Dimensions shown apply to all finishes, including Integrated (INT) models with 3/4" integrated panel/frame installed.



### **CABINET CUT-OUT**



### **INSTALLATION NOTES**

When installing adjacent to wall, ensure 2 1/2" clearance on hinged side for 90° door opening, allowing ample room for door handle.

No additional clearance around sides, top or rear of unit is needed for ventilation.

Do not obstruct front grille air flow.

WARRANTY

- 1 Year (parts & labor) / 5 year sealed system (parts)
- Additional 1 Year (parts & labor) warranty at no cost with product registration

See complete warranty for details



Model	2224ZWC
Amps: Running	1.2
Capacity: Average Volume (cu ft)	4.7
Capacity: Wine Bottle (750 ml)	43
Control Type	Digital Touch Pad
Dimensions: Product Depth	23 <sup>7</sup> / <sub>16</sub> " / 590 mm
Dimensions: Product Height	33 <sup>11</sup> / <sub>16</sub> " / 856 mm
Dimensions: Product Width	23 %" / 600 mm
ENERGY STAR	N/A
Panel Height	30" / 762 mm
Panel Thickness	³/₄" / 20 mm
Panel Type	2 <sup>3</sup> / <sub>4</sub> " / 70 mm Frame Panel or Solid Panel (-60 suffix)
Panel Width	23 ½" / 595 mm
Product Weight: Max	150 lb
Refrigerant Type	R600a (1.06 oz)
Sabbath (Star K Certified)	Yes
Temperature Range	34°F - 65°F

### **COOLING SYSTEM**



### **ELECTRICAL REQUIREMENTS**

This unit requires a grounded, polarized 115 VAC, 60 Hz, 15 A power supply (normal household current).













STAINLESS FRAME



STAINLESS FRAME (LOCK)



INTEGRATED FRAME



INTEGRATED FRAME (STAINLESS HANDLELESS PANEL)\*



INTEGRATED SOLID



INTEGRATED SOLID (STAINLESS HANDLELESS PANEL)\*

### **FEATURES & BENEFITS**

## PERFORMANCE

- Volume of 4.7 cu ft holds up to 43 wine bottles (750 ml)
- Digital Touch Pad Control is conveniently located on upper face of unit
- Temperature range: 38°F 65°F
- · Convection cooling system
- Rubber mounted compressor virtually eliminates vibration

# INTERIOR/EXTERIOR

### Black interior is illuminated with LED lighting that automatically turns off when the door is closed, or can be set to stay on for 3 hours

- Full extension black coated wine racks allow for easy access
- Wine racks accommodate a variety of bottle shapes and sizes, while fourth and fifth racks allow for larger diameter wine and champagne bottles
- LowE coated, argon gas filled, triple thermopane glass door provides protection from harmful UV Light
- Stainless steel handle (1/8" diameter)
- The door swing on non-lock models is field reversible, and is shipped right-hand hinged
- Lock models must be ordered right-hand or left-hand hinged

### INTEGRATION

- Robust, concealed and covered hinges with built-in door stop and closer
- Integrated model requires 3/4" custom panel of your choice, or can accept U-Line Handleless Stainless Panel Accessory (must be ordered separately)
- Fixed grille can accept an integrated toe-kick
- Four independently adjustable leveling legs provide a precise undercounter fit

### **MODEL DETAILS**

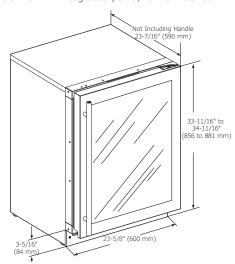
Model	Voltage/Hz	Door Swing	Finish	Shipping Weight
U-2224WCS-00A	115 / 60	Field Reversible	Stainless Frame	160 lb
U-2224WCS-13A	115 / 60	Right-Hand Hinged	Stainless Frame (Lock)	160 lb
U-2224WCS-15A	115 / 60	Left-Hand Hinged	Stainless Frame (Lock)	160 lb
U-2224WCINT-00A	115 / 60	Field Reversible	Integrated Frame	157 lb
U-2224WCINT-60A	115 / 60	Field Reversible	Integrated Solid	150 lb

### **ACCESSORIES**

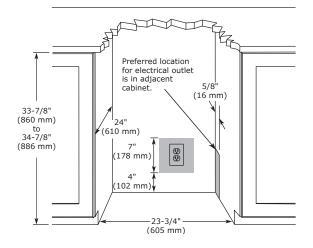
Model	Description	Finish	Shipping Weight
ULASHP24FRAME*	Stainless Handleless Panel Frame	Stainless	8 lb
ULASHP24SOLID*	Stainless Handleless Panel Solid	Stainless	12 lb

### **DIMENSIONS**

Dimensions shown apply to all finishes, including Integrated (INT) models with 34'' integrated panel/frame installed.



### **CABINET CUT-OUT**



### **INSTALLATION NOTES**

When installing adjacent to wall, ensure 2  $\frac{1}{2}$ " clearance on hinged side for 90° door opening, allowing ample room for door handle.

No additional clearance around sides, top or rear of unit is needed for ventilation.

Do not obstruct front grille air flow.

### **WARRANTY**

- 1 Year (parts & labor) / 5 year sealed system (parts)
- + Additional 1 Year (parts & labor) warranty at no cost with product registration

See complete warranty for details

### **SPECIFICATIONS**

Model	2224WC
Amps: Running	1.2
Capacity: Average Volume (cu ft)	4.7
Capacity: Wine Bottle (750 ml)	43
Control Type	Digital Touch Pad
Dimensions: Product Depth	23 7/16" / 590 mm
Dimensions: Product Height	33 <sup>11</sup> / <sub>16</sub> " / 856 mm
Dimensions: Product Width	23 5/8" / 600 mm
Energy Consumption: Avg. Per Year	85 kWh
ENERGY STAR	N/A
Panel Height	30" / 762 mm
Panel Thickness	<sup>3</sup> / <sub>4</sub> " / 20 mm
Panel Type	2 3/4" / 70 mm Frame Panel or Solid Panel (-60 suffix)
Panel Width	23 ½" / 595 mm
Product Weight: Max	150 lb
Refrigerant Type	R600a (1.06 oz)
Sabbath (Star K Certified)	Yes
Temperature Range	38°F - 65°F

### **COOLING SYSTEM**





### **ELECTRICAL REQUIREMENTS**

This unit requires a grounded, polarized 115 VAC, 60 Hz, 15 A power supply (normal household current).











### **FEATURES & BENEFITS**









INTEGRATED FRAME (STAINLESS HANDLELESS PANEL)\*



INTEGRATED FRAME

# PERFORMANCE

- Volume of 3.6 cu ft holds up to 31 wine bottles (750 ml)
- Digital Touch Pad Control is conveniently located on upper face of unit
- Temperature range: 38°F 65°F
- Convection cooling system rapidly and efficiently takes items to the set temperature
- Rubber mounted compressor virtually eliminates vibration

# INTERIOR/EXTERIOR

- Black interior is illuminated with LED lighting that automatically turns off when the door is closed, or can be set to stay on for 3 hours
- Full extension black coated wine racks allow for easy access and prevent bottles from shifting
- Wine racks accommodate a variety of bottle shapes and sizes, while the fourth and fifth racks allow for larger diameter wine and champagne bottles
- LowE coated, argon gas filled triple thermopane glass door provides protection from harmful UV light
- Stainless steel handle (7/8" diameter)
- The door swing is field reversible and is shipped right-hand hinged

### INTEGRATION

- Robust, concealed and covered hinges with built-in door stop and closer
- Integrated model requires 3/4" custom panel of your choice, or can accept U-Line Handleless Stainless Panel Accessory (must be ordered separately)
- Fixed grille can accept an integrated toe-kick
- Four independently adjustable leveling legs provide a precise undercounter fit

### **MODEL DETAILS**

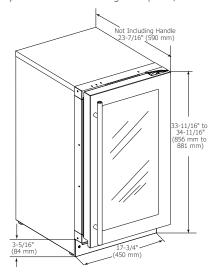
Model	Voltage/Hz	Door Swing	Finish	Shipping Weight
U-2218WCS-00B	115 / 60	Field Reversible	Stainless Frame	134 lb
U-2218WCINT-00B	115 / 60	Field Reversible	Integrated Frame	132 lb

### **ACCESSORIES**

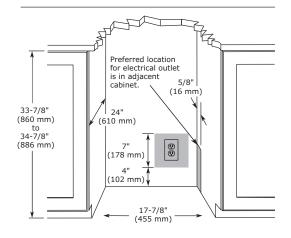
Model	Description	Finish	Shipping Weight
ULASHP18FRAME*	Stainless Handleless Panel Frame	Stainless	6 lb

### **DIMENSIONS**

Dimensions shown apply to all finishes, including Integrated (INT) models with 3/4" integrated panel/frame installed.



### **CABINET CUT-OUT**



### **INSTALLATION NOTES**

When installing adjacent to wall, ensure 2  $\frac{1}{2}$ " clearance on hinged side for 90° door opening, allowing ample room for door handle.

No additional clearance around sides, top or rear of unit is needed for ventilation.

Do not obstruct front grille air flow.

### **WARRANTY**

- 1 Year (parts & labor) / 5 year sealed system (parts)
- + Additional 1 Year (parts & labor) warranty at no cost with product registration

See complete warranty for details

### **SPECIFICATIONS**

Model	2218WC
Amps: Running	1.2
Capacity: Average Volume (cu ft)	3.6
Capacity: Wine Bottle (750 ml)	31
Control Type	Digital Touch Pad
Dimensions: Product Depth	23 7/16" / 590 mm
Dimensions: Product Height	33 <sup>11</sup> / <sub>16</sub> " / 856 mm
Dimensions: Product Width	17 <sup>3</sup> / <sub>4</sub> " / 450 mm
Energy Consumption: Avg. Per Year	85 kWh
ENERGY STAR	N/A
Panel Height	30" / 762 mm
Panel Thickness	<sup>3</sup> / <sub>4</sub> " / 20 mm
Panel Type	2 <sup>3</sup> / <sub>4</sub> " / 70 mm Frame Panel
Panel Width	17 %" / 445 mm
Product Weight: Max	125 lb
Refrigerant Type	R600a (1.06 oz)
Sabbath (Star K Certified)	Yes
Temperature Range	38°F - 65°F

### **COOLING SYSTEM**





### **ELECTRICAL REQUIREMENTS**

This unit requires a grounded, polarized 115 VAC, 60 Hz, 15 A power supply (normal household current).





















Stainless Frame

Black Frame

Integrated Frame

Integrated Solid

### **Additional Options**

Stainless lock model available



Stainless Lock Model

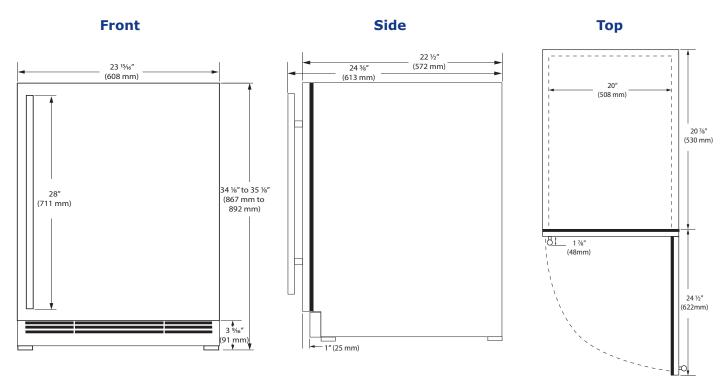
### **Key Features**

- Convection cooling system provides a quick cool down and consistent temperature
- Extended lower interior maximizes storage options
- Black interior
- LowE coated, argon gas filled, dual thermopane glass door provides protection from harmful UV Light
- Stainless steel full-wrap door and handle (1/8" diameter)
- Stainless steel grille (stainless model), black metal grille (black & integrated models)
- Five, three-quarter extension, black wine racks

- Digital touch pad control
- Temperature range: 34°F to 60°F
- Bright white LED lighting
- Volume of 5.5 cu ft holds up to 48 wine bottles (750 ml)
- Field reversible door is shipped right-hand hinged
- Integrated model requires 3/4" custom door panel and handle (not supplied by U-Line)
- Built-in or freestanding
- Four adjustable leveling legs

### **Model Details**

Model	Voltage/Hz	Door Swing	Finish	Shipping Weight
UHWC124-SG01A	115 / 60	Field Reversible	Stainless Frame	125 lb
UHWC124-SG31A	115 / 60	Field Reversible	Stainless Frame (Lock)	125 lb
UHWC124-IG01A	115 / 60	Field Reversible	Integrated Frame	115 lb
UHWC124-IS01A	115 / 60	Field Reversible	Integrated Solid	110 lb
UHWC124-BG01A	115 / 60	Field Reversible	Black Frame	125 lb



### **Specifications**

Model	HWC124
Amps: Running (115 v)	1.2 A
Capacity: Wine Bottle (750 ml)	48
Capacity: Volume (cu ft)	5.5
Dimensions: Product Depth	22 ½" / 572 mm
Dimensions: Product Height	34 ½" / 867 mm
Dimensions: Product Width	23 <sup>15</sup> / <sub>16</sub> " / 608 mm
ENERGY STAR (Glass)	No
ENERGY STAR (Solid)	Tier 3
Energy Consumption: Avg. Per Year	310 kWh
Panel Height	30 ¼" / 768 mm
Panel Thickness	3/4" / 20 mm
Panel Type	2 <sup>3</sup> / <sub>4</sub> " / 70 mm Frame or Solid Panel
Panel Width	23 ¾" / 603 mm
Refrigerant Type	R600a (1.34 oz)
Sabbath (Star K Certified)	Yes
Temperature Range	34°F to 60°F

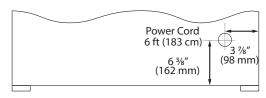
### **Warranty**

- 1 Year (parts & labor) / 5 year sealed system (parts)
- + Additional 1 Year (parts & labor) warranty at no cost with product registration

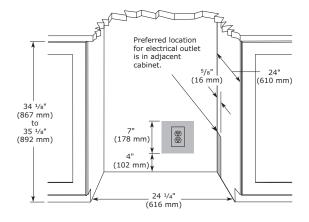
See complete warranty for details



### **Back**



### **Cabinet Cut-Out**



- 24" cutout width sufficient if door protrudes beyond adjacent cabinetry
- No additional clearance is needed for ventilation
- Do not obstruct front grille air flow

















Stainless Frame







Black Frame



Integrated Solid

### **Key Features**

- Convection cooling system provides a quick cool down and consistent temperature
- Black interior
- LowE coated, argon gas filled, dual thermopane glass door provides protection from harmful UV Light
- Stainless steel full-wrap door and handle (7/8" diameter)
- Stainless steel grille (stainless model), black metal grille (black & integrated models)
- Five, three-quarter extension, black wine racks
- Temperature range: 34°F to 60°F


- Digital touch pad control
- Bright white LED lighting
- Volume of 3.0 cu ft holds up to 24 wine bottles (750 ml)
- Field reversible door is shipped right-hand hinged
- Integrated model requires 3/4" custom door panel and handle (not supplied by U-Line)
- Built-in or freestanding
- Four adjustable leveling legs

### **Model Details**

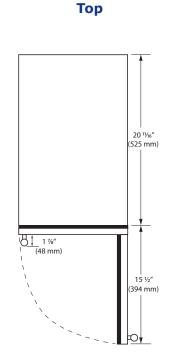
Model	Voltage/Hz	Door Swing	Finish	Shipping Weight
UHWC115-SG01A	115 / 60	Field Reversible	Stainless Frame	102 lb
UHWC115-IG01A	115 / 60	Field Reversible	Integrated Frame	97 lb
UHWC115-IS01A	115 / 60	Field Reversible	Integrated Solid	92 lb
UHWC115-BG01A	115 / 60	Field Reversible	Black Frame	102 lb

# 28" (711 mm) 34 ½" to 35 ½" (867 mm to 892 mm)

**Front** 



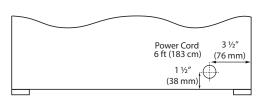
**Side** 



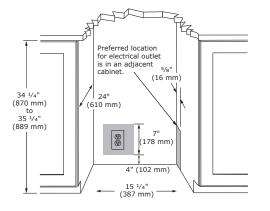
### **Specifications**

Model	HWC115
Amps: Running (115 v)	1.2 A
Capacity: Wine Bottle (750 ml)	24
Capacity: Volume (cu ft)	3.0
Dimensions: Product Depth	22 ¼" / 562 mm
Dimensions: Product Height	34 ½" / 867 mm
Dimensions: Product Width	14 <sup>15</sup> / <sub>16</sub> " / 379 mm
ENERGY STAR (Glass)	No
ENERGY STAR (Solid)	Tier 3
Energy Consumption: Avg. Per Year	285 kWh
Panel Height	30 ½" / 768 mm
Panel Thickness	<sup>3</sup> / <sub>4</sub> " / 20 mm
Panel Type	2 3/4" / 70 mm Frame or Solid Panel
Panel Width	14 ¾" / 375 mm
Refrigerant Type	R600a (1.23 oz)
Sabbath (Star K Certified)	Yes
Temperature Range	34°F to 60°F

### **Back**



### **Cabinet Cut-Out**



### Warranty

- 1 Year (parts & labor) / 5 year sealed system (parts)
- + Additional 1 Year (parts & labor) warranty at no cost with product registration

See complete warranty for details



- 15" cutout width sufficient if door protrudes beyond adjacent cabinetry
- No additional clearance is needed for ventilation
- Do not obstruct front grille air flow

















Stainless Frame

### **Key Features**

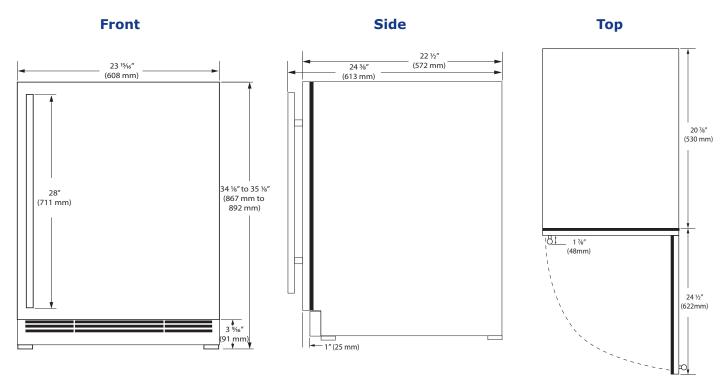
- Convection cooling system provides a quick cool down and consistent temperature
- Extended lower interior maximizes storage options
- Black interior
- LowE coated, argon gas filled, dual thermopane glass door provides protection from harmful UV Light
- Stainless steel grille and full-wrap door
- Four fixed black wine racks
- Wine racks accommodate a variety of bottle sizes including champagne and magnum bottles
- Digital touch pad control

- Temperature range: 34°F to 60°F
- Bright white LED lighting
- Volume of 5.7 cu ft holds up to 38 wine bottles (750 ml)
- Stainless steel handle (1/8" diameter)
- Field reversible door is shipped right-hand hinged
- Integrated model requires 3/4" custom door panel and handle (not supplied by U-Line)
- Built-in or freestanding
- Four adjustable leveling legs

### **Model Details**

Model	Voltage/Hz	Door Swing	Finish	Shipping Weight
UHWC024-SG01A	115 / 60	Field Reversible	Stainless Frame	124 lb


Model	Description	Finish	Shipping Weight
ULAFREESTANDB	Freestanding Kit	Black	3 lb



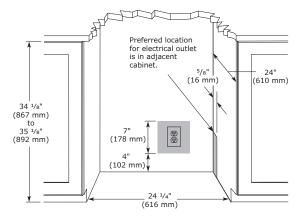
### **Specifications**

Model	HWC024
Amps: Running (115 v)	1.2 A
Capacity: Wine Bottle (750 ml)	38
Capacity: Volume (cu ft)	5.7
Dimensions: Product Depth	22 ½" / 572 mm
Dimensions: Product Height	34 ½" / 867 mm
Dimensions: Product Width	23 <sup>15</sup> / <sub>16</sub> " / 608 mm
ENERGY STAR	No
Energy Consumption: Avg. Per Year	278 kWh
Refrigerant Type	R600a (1.23 oz)
Sabbath (Star K Certified)	Yes
Temperature Range	34°F to 60°F

### **Back**



### **Cabinet Cut-Out**



### Warranty

- 1 Year (parts & labor) / 5 year sealed system (parts)
- + Additional 1 Year (parts & labor) warranty at no cost with product registration

See complete warranty for details



- 24" cutout width sufficient if door protrudes beyond adjacent cabinetry
- No additional clearance is needed for ventilation
- Do not obstruct front grille air flow









### Ice Machines



Crescent, Clear, and Nugget Ice Machines featuring powerful components, refined for the home. We introduced the industry's first undercounter ice maker in 1962, and today we offer the broadest collection of ice machines in the industry. We continue to work with commercial ice experts to offer restaurant quality ice machines for the home that provide the ideal balance of high ice production, quiet operation, and easy cleaning.













BrightShield protects against viruses, bacteria, mold, & mildew. Available on select models.

### Stainless Solid Integrated Solid

**Key Features** 

Nugget Cube:

- Industry Leading: BrightShield antimicrobial lighting creates a clean environment for ice \*\*select models
- Industry Exclusive: U-Choose™ feature allows you to select ice density
- Industry Exclusive: Interior water dispenser
- Industry Exclusive: Single water filter for ice and water
- Industry Leading: Produces up to 90 lb of ice per day
- Industry Leading: Stores 30 lb of ice
- Makes cylindrical compressed ice bits approx. 3/4'' L x 1/2'' H
- Eco friendly most efficient type of specialty ice
- Adjustable bright white or blue LED lighting (on non-BrightShield models)
- Soft close door with articulating hinge

### Additional Options

Accessory panels are designed for easy installation on Integrated models



Stainless Handlel

- Black interior
- Digital touch pad control with blue LED display
- Indicator alert notifies user when cleaning is needed
- Stainless steel handle (1/8" diameter)
- Easiest nugget ice machine cleaning process in the industry
- Free cleaning kit with product registration at u-line.com
- Integrated model requires 3/4" custom door panel and handle (not supplied by U-Line)
- Field reversible door is shipped right-hand hinged
- Built-in or freestanding
- Four adjustable leveling legs
- Factory installed drain pump model recommended if a gravity drain is not accessible

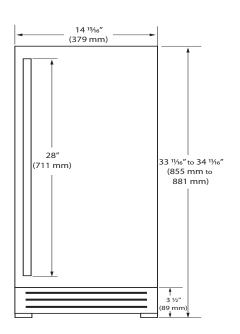
### **Model Details**

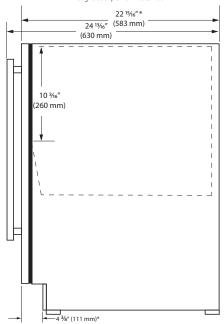
Model	Voltage/Hz	Door Swing	Pump	Finish	Shipping Weight
UHNB315-SS01A	115 / 60	Field Reversible	-	Stainless Solid	107 lb
UHNP315-SS01A	115 / 60	Field Reversible	Pump Included	Stainless Solid	112 lb
UHNP315-SS81A **BrightShield Lighting	115 / 60	Field Reversible	Pump Included	Stainless Solid	112 lb
UHNB315-IS01A	115 / 60	Field Reversible	-	Integrated Solid	102 lb
UHNP315-IS01A	115 / 60	Field Reversible	Pump Included	Integrated Solid	107 lb
UHNP315-IS81A **BrightShield Lighting	115 / 60	Field Reversible	Pump Included	Integrated Solid	107 lb
UHNP315-IS02A	230 / 50	Field Reversible	Pump Included	Integrated Solid	107 lb

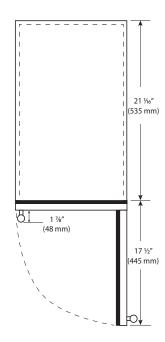
Model	Description	Finish	Shipping Weight
ULALINEFILTERHEAD	In-Line Water Filter Head 3/8" NPT (Required for initial setup)	N/A	1 lb
ULALINEFILTER	In-Line Water Filter (Standard)	N/A	4.5 lb
ULALINEFILTERL	In-Line Water Filter (Large)	N/A	7 lb
ULANUGGETCLEANKIT	Includes 1 Bottle Nugget Ice Cleaner, Funnel, & Hose	N/A	1 lb
ULANUGGETCLEAN	Nugget Ice Cleaner (Single 8 oz. bottle)	N/A	1 lb
ULANUGGETFILTER	Replacement Water Filter (3 Class Nugget Ice)	N/A	2 lb
ULAWATERHOOKUP	Braided Water Supply Line Kit	N/A	2 lb
ULASHP15SOLID*	Stainless Handleless Panel Solid	Stainless	6 lb

Front Side Top









### **Specifications**

Model	HNB315 / HNP315
Amps: Running	3
Dimensions: Product Depth*	22 <sup>15</sup> / <sub>16</sub> " / 583 mm
Dimensions: Product Height	33 <sup>11</sup> / <sub>16</sub> " / 855 mm
Dimensions: Product Width	14 <sup>15</sup> / <sub>16</sub> " / 379 mm
ENERGY STAR	Yes
Ice Production Per Day	90 lb
Ice Storage	30 lb
Panel Height	30" / 762 mm
Panel Thickness	<sup>3</sup> / <sub>4</sub> " / 20 mm
Panel Type	Solid Panel
Panel Width	14 <sup>15</sup> / <sub>16</sub> " / 379 mm
Product Weight: Max	112 lb
Refrigerant Type:	R600a (1.59 oz)
Sabbath (Star K Certified)	Yes

### **Water Mineral Content Requirements:**

- TDS: Greater than 5 ppm (mg/l) but less than 400 ppm (mg/l)
- Hardness: Less than 200 mg/l (12 gpg)

Not recommended for use with softened water

Visit u-line.com/waterfilters to learn about water quality solutions.

### Warranty

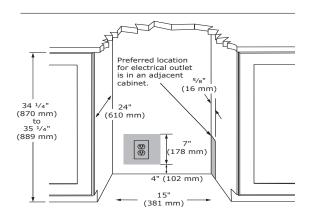
- 1 Year (parts & labor) / 5 year sealed system (parts)
- Additional 1 Year (parts & labor) warranty at no cost with product registration

See complete warranty for details



# # (102 mm) Power Cord 6 ft (183 cm) (151 mm)

**Cabinet Cut-Out** 



- 15" cutout width sufficient if door protrudes beyond adjacent cabinetry
- No additional clearance is needed for ventilation
- Do not obstruct front grille air flow

















Stainless Solid

Integrated Solid

### **Additional Options**

 Accessory panels are designed for easy installation on Integrated models



Stainless Handleless Panel

### **Key Features**

- Industry Exclusive: U-Choose™ feature allows you to select ice density
- Industry Leading: Produces up to 90 lb of ice per day
- Industry Leading: Stores 30 lb of ice
- Makes cylindrical compressed ice bits approx. 3/4" L x 1/2" H
- Eco friendly most efficient type of specialty ice
- Digital touch pad control with blue LED display
- Indicator alert notifies user when cleaning is needed
- Soft close door with articulating hinge
- Bright white LED lighting

- White interior
- Stainless steel handle (7/8" diameter)
- Easiest nugget ice machine cleaning process in the industry
- Free cleaning kit with product registration at u-line.com
- Integrated model requires 3/4" custom door panel and handle (not supplied by U-Line)
- Field reversible door is shipped right-hand hinged
- Built-in or freestanding
- Four adjustable leveling legs
- Factory installed drain pump model recommended if a gravity drain is not accessible

### **Model Details**

Model	Voltage/Hz	Door Swing	Pump	Finish	Shipping Weight
UHNB115-SS01B	115 / 60	Field Reversible	-	Stainless Solid	101 lb
UHNP115-SS01B	115 / 60	Field Reversible	Pump Included	Stainless Solid	106 lb
UHNB115-IS01B	115 / 60	Field Reversible	-	Integrated Solid	96 lb
UHNP115-IS01B	115 / 60	Field Reversible	Pump Included	Integrated Solid	100 lb

Model	Description	Finish	Shipping Weight
ULALINEFILTERHEAD	In-Line Water Filter Head 3/8" NPT (Required for initial setup)	N/A	1 lb
ULALINEFILTER	In-Line Water Filter (Standard)	N/A	4.5 lb
ULALINEFILTERL	In-Line Water Filter (Large)	N/A	7 lb
ULANUGGETCLEANKIT	Includes 1 Bottle Nugget Ice Cleaner, Funnel, & Hose	N/A	1 lb
ULANUGGETCLEAN	Nugget Ice Cleaner (Single 8 oz. bottle)	N/A	1 lb
ULAWATERHOOKUP Braided Water Supply Line Kit		N/A	2 lb
ULASHP15SOLID*	Stainless Handleless Panel Solid	Stainless	6 lb

### **Front**

# 28" (711 mm) 33 11/6" to 34 11/16" (855 mm to 881 mm)

### Side

\*Add 1/2" for Integrated models with

3/4" integrated panel installed.

22 1%" \*

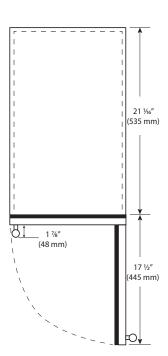
24 13%" (583 mm)

(630 mm)

10 3%" (260 mm)

-4 3/8" (111 mm)\*

### Top



### **Specifications**

Model	HNB115 / HNP115	
Amps: Running	3	
Dimensions: Product Depth*	22 <sup>15</sup> / <sub>16</sub> " / 583 mm	
Dimensions: Product Height	33 <sup>11</sup> / <sub>16</sub> " / 855 mm	
Dimensions: Product Width	14 <sup>15</sup> / <sub>16</sub> " / 379 mm	
ENERGY STAR	Yes	
Ice Production Per Day	90 lb	
Ice Storage	30 lb	
Panel Height	30" / 762mm	
Panel Thickness	³/4″ 20mm	
Panel Type	Solid Panel	
Panel Width	14 <sup>15</sup> / <sub>16</sub> " / 379 mm	
Product Weight: Max	106 lb	
Refrigerant Type:	R600a (1.59 oz)	
Sabbath (Star K Certified)	Yes	

### **Water Mineral Content Requirements:**

- TDS: Greater than 5 ppm (mg/l) but less than 400 ppm (mg/l)
- Hardness: Less than 200 mg/l (12 gpg)

Not recommended for use with softened water

Visit u-line.com/waterfilters to learn about water quality solutions.

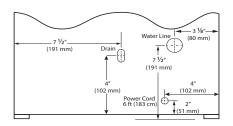
### **Warranty**

- 1 Year (parts & labor) / 5 year sealed system (parts)
- + Additional 1 Year (parts & labor) warranty at no cost with product registration

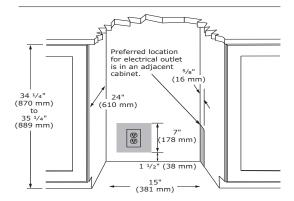
See complete warranty for details



### **Back**



### **Cabinet Cut-Out**



- No additional clearance is needed for ventilation
- Do not obstruct front grille air flow





















INTEGRATED SOLID



INTEGRATED SOLID (STAINLESS HANDLELESS PANEL)\*

### **FEATURES & BENEFITS**

### • Daily ice production of up to 55 lbs of ice

- Up to 25 lbs in ice storage capacity
- Clear ice cube dimensions: 7/8" W x 7/8" H x 7/8" L
- · Clear ice cube fullness can be adjusted
- Silent mode temporarily suspends ice making for 3 hours
- U-Select® Control with digital OLED display
- Indicator alert notifies user when cleaning is needed
- Easy clean process only lasts 45 minutes

# INTERIOR/EXTERIOR

**PERFORMANCE** 

- Black interior is illuminated with LED theater lighting
- Clear heavy duty ice scoop included
- · Drain required
- Factory installed drain pump model recommended if a gravity drain is not accessible
- Stainless steel handle (1/8" diameter)
- The door swing is field reversible, and is shipped right-hand hinged

### INTEGRATION

- Robust, concealed and covered hinges with built-in door stop and closer
- Adjustable grille can be shifted front-to-back and up-and-down
- Grille can accept an integrated toe-kick
- Integrated model requires 3/4" custom panel of your choice, or can accept U-Line Handleless Stainless Panel Accessory (must be ordered separately)
- Four independently adjustable leveling legs

### **Model Details**

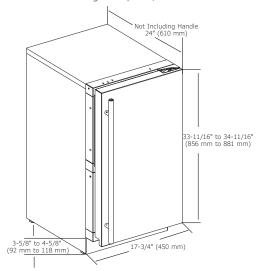
Model	Voltage/Hz	Door Swing	Pump	Finish	Shipping Weight
U-3018CLRS-00C	115 / 60	Field Reversible	-	Stainless Solid	118 lb
U-3018CLRS-40C	115 / 60	Field Reversible	Pump Included	Stainless Solid	124 lb
U-3018CLRINT-00C	115 / 60	Field Reversible	-	Integrated Solid	110 lb
U-3018CLRINT-40C	115 / 60	Field Reversible	Pump Included	Integrated Solid	116 lb

Model	Description	Finish	Shipping Weight
80-55667-00	Clear Ice Machine Cleaner	N/A	1 lb
ULASHP18SOLID*	Stainless Handleless Panel Solid	Stainless	9 lb
ULAWATERHOOKUP	Braided Water Supply Line Kit	N/A	2 lb

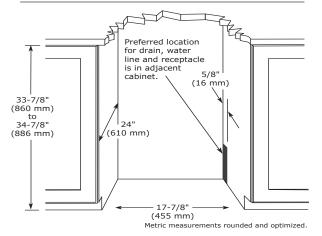
**SPECIFICATIONS** 

### **DIMENSIONS**

Dimensions shown apply to all finishes, including Integrated (INT) models with 3/4" integrated panel/frame installed.



### **CABINET CUT-OUT**



### **INSTALLATION NOTES**

When installing adjacent to wall, ensure 2  $1/2^{\prime\prime}$  clearance on hinged side for 90 door opening, allowing ample room for door handle.

No additional clearance around sides, top or rear of unit is needed for ventilation.  $\,$ 

Do not obstruct front grille air flow.

Model	3018CLR
Amps: Running	4
Amps: Ice Harvest	5.5
Control Type	U-Select®
Defrost Type	N/A
Dimensions: Product Depth	24" / 610 mm
Dimensions: Product Height	33 <sup>11</sup> / <sub>16</sub> " / 856 mm
Dimensions: Product Width	17 <sup>3</sup> / <sub>4</sub> " / 450 mm
ENERGY STAR	N/A
Ice Production Per Day	55 lb
Ice Storage	25 lb
Panel Height	30" / 762 mm
Panel Thickness	<sup>3</sup> / <sub>4</sub> " / 20 mm
Panel Type	Solid Panel
Panel Width	17 5/8" / 445 mm
Product Weight: Max	114 lb
Refrigerant Type	R600a (1.76 oz)
Sabbath (Star K Certified)	Yes

### **ELECTRICAL REQUIREMENTS**

This unit requires a grounded, polarized 115 VAC, 60 Hz, 15 A power supply (normal household current).

### **WARRANTY**

- 1 Year (parts & labor) / 5 year sealed system (parts)
- + Additional 1 Year (parts & labor) warranty at no cost with product registration

See complete warranty for details

















Stainless Solid Integrated Solid





BrightShield protects against viruses bacteria, mold, & mildew. Available on select models.

### **Key Features**

- Industry Leading: BrightShield antimicrobial lighting creates a clean environment for ice \*\*select models
- Daily ice production of up to 55 lb of ice
- Up to 25 lb in ice storage capacity
- Clear ice cube dimensions: 7/8" W x 7/8" H x 7/8" L
- Clear ice cube fullness can be adjusted
- Silent setting temporarily suspends ice making for 3 hours
- Digital Touch Pad Control
- Indicator alert notifies user when cleaning is needed
- Easy clean process only lasts 45 minutes
- White interior

- Bright white LED lighting (on non-BrightShield models)
- Clear heavy duty ice scoop included
- · Drain required
- Factory installed drain pump model recommended if a gravity drain is not accessible
- Integrated model requires 3/4" custom door panel and handle (not supplied by U-Line)
- Stainless steel handle (1/8" diameter)
- Field reversible door is shipped right-hand hinged
- Built-in or freestanding
- Four adjustable leveling legs

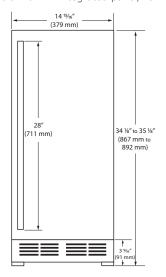
### **Model Details**

Model	Voltage/Hz	Door Swing	Pump	Finish	Shipping Weight
UHCL115-SS01A	115 / 60	Field Reversible	-	Stainless Solid	95 lb
UHCP115-SS01A	115 / 60	Field Reversible	Pump Included	Stainless Solid	101 lb
UHCP115-SS81A **BrightShield Lighting	115 / 60	Field Reversible	Pump Included	Stainless Solid	101 lb
UHCL115-IS01A	115 / 60	Field Reversible	-	Integrated Solid	92 lb
UHCP115-IS01A	115 / 60	Field Reversible	Pump Included	Integrated Solid	98 lb
UHCP115-IS81A **BrightShield Lighting	115 / 60	Field Reversible	Pump Included	Integrated Solid	98 lb
UHCL115-BS01A	115 / 60	Field Reversible	-	Black Solid	95 lb
UHCP115-BS01A	115 / 60	Field Reversible	Pump Included	Black Solid	101 lb
UHCL115-WS01A	115 / 60	Field Reversible	-	White Solid	92 lb
UHCP115-WS01A	115 / 60	Field Reversible	Pump Included	White Solid	101 lb

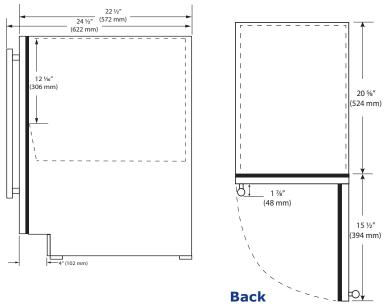
Model	Description	Finish	Shipping Weight
80-55667-00	Clear Ice Machine Cleaner	N/A	1 lb
ULAWATERHOOKUP	Braided Water Supply Line Kit	N/A	2 lb

**Front** 

Dimensions shown apply to all finishes, including Integrated (INT) models with  $\frac{3}{4}$ " integrated panel/frame installed.

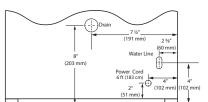


Side Top

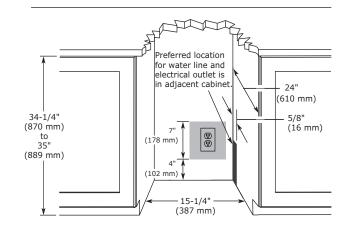


### **Specifications**

Model	HCL115/HCP115
Amps: Running	4
Amps: Ice Harvest	5.5
Control Type	Digital Touch Pad
Defrost Type	N/A
Dimensions: Product Depth	22 ½" / 572 mm
Dimensions: Product Height	34 1/8" to 35 1/8" / 867 mm to 892 mm
Dimensions: Product Width	14 <sup>15</sup> / <sub>16</sub> " / 379 mm
ENERGY STAR	N/A
Ice Production Per Day	55 lb
Ice Storage	25 lb
Panel Height	30 ¼" / 768 mm
Panel Thickness	3/4" / 20 mm
Panel Type	Solid Panel
Panel Width	14 ¾" / 375 mm
Product Weight: Max	91 lb
Refrigerant Type	R600a (1.76 oz)
Sabbath (Star K Certified)	Yes



### **Cabinet Cut-Out**



### Warranty

- 1 Year (parts & labor) / 5 year sealed system (parts)
- + Additional 1 Year (parts & labor) warranty at no cost with product registration





- No additional clearance is needed for ventilation
- Do not obstruct front grille air flow



















Integrated Solid

### **Key Features**

- Makes crescent shaped cubes approx.  $^{1}/_{2}$ " W x  $^{3}/_{4}$ " H x 2  $^{1}/_{4}$ " L
- Daily ice production is approximately 4 times greater than the average household refrigerator
- White interior
- Produces and stores up to 25 lb (11 Kg) of ice per day
- Stainless steel full-wrap door and handle (7/8" diameter)
- Stainless steel grille (stainless model), black metal grille (black, white, & integrated models)

- Field reversible door is shipped right-hand hinged
- Integrated model requires ¾" custom door panel and handle (not supplied by U-Line)
- Built-in or freestanding

White Solid

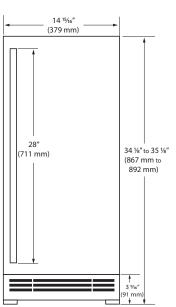
- Four adjustable leveling legs
- No drain required

### **Model Details**

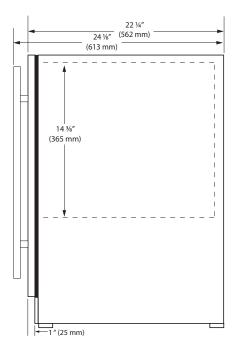
Model	Voltage/Hz	Door Swing	Finish	Shipping Weight
UHCR115-SS01B	115 / 60	Field Reversible	Stainless Solid	91 lb
UHCR115-IS01B	115 / 60	Field Reversible	Integrated Solid	87 lb
UHCR115-BS01B	115 / 60	Field Reversible	Black Solid	91 lb
UHCR115-WS01B	115 / 60	Field Reversible	White Solid	91 lb

Model	Description	Finish	Shipping Weight
ULAWATERHOOKUP	Braided Water Supply Line Kit	N/A	2 lb

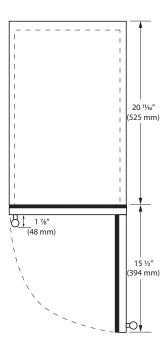
### Front



### Side




### Top



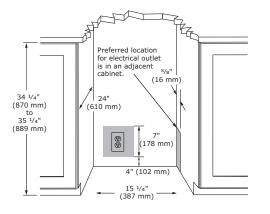
### **Specifications**

Model	HCR115
Amps: Running (115 v)	2.5 A
Capacity Ice	25 lb (11 Kg)
Defrost Type	Manual
Dimensions: Product Depth	22 <sup>1</sup> / <sub>4</sub> " / 562 mm
Dimensions: Product Height	34 1/8" / 867 mm
Dimensions: Product Width	14 <sup>15</sup> / <sub>16</sub> " / 379 mm
ENERGY STAR	N/A
Energy Consumption: Avg. Per Year	N/A
Ice Production	25 lb (11 Kg)
Ice Type	Crescent Ice
Panel Height	30 <sup>1</sup> / <sub>4</sub> " / 768 mm
Panel Thickness	3/4" / 20 mm
Panel Type	Solid Panel
Panel Width	14 ¾" / 375 mm
Refrigerant Type	R600a (1.23 oz)

### **Back**



### **Cabinet Cut-Out**



### Warranty

- 1 Year (parts & labor) / 5 year sealed system (parts)
- + Additional 1 Year (parts & labor) warranty at no cost with product registration

See complete warranty for details



- 15" cutout width sufficient if door protrudes beyond adjacent cabinetry
- No additional clearance is needed for ventilation
- Do not obstruct front grille air flow







When fresh produce, dairy, meats, pantry items, condiments, party trays, and beverages are stored at their ideal temperatures, they simply last longer. Featuring solid door, glass door, drawers, and combination refrigerator / ice or freezer units, our collection of refrigerators offers the most usable refrigeration capacity, bright and open interiors, and an array of adjustable shelving and storage bin options.







Stainless Frame Stainles



Stainless Solid





Integrated Solid



BrightShield protects against viruses, bacteria, mold, & mildew. Available on select models.

### **Additional Options**

Accessory panels are designed for easy installation on Integrated models



Panel

### **Key Features**

- Industry Leading: BrightShield antimicrobial lighting creates a clean environment for food and beverages
   \*\*select models
- Industry Exclusive: Full-depth lower interior maximizes storage options
- Industry Leading: Variable speed compressor delivers maximum energy efficiency, faster temperature response, and quieter operation
- Stainless steel interior
- Stainless steel cabinet, toe kick, and accents
- U-Adjust™ Interior: 19 adjustable positions
- Three removable, full-extension Slide & Secure™ Bins
- Convection cooling system provides a quick cool down and consistent temperature

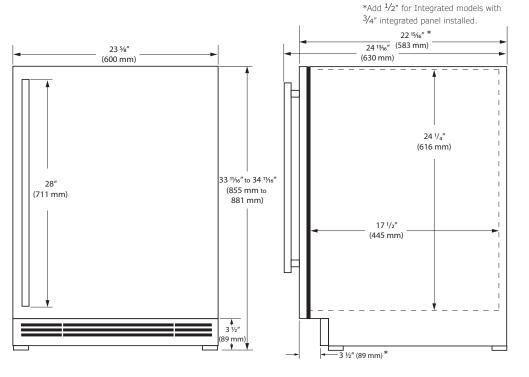
- Temperature range: 33°F to 70°F
- Adjustable bright white or blue LED lighting (on non-BrightShield models)
- Soft close door with articulating hinge
- Volume of 5.2 cu ft holds up to 94 bottles (12 oz) or 148 cans (12 oz)
- Digital touch pad control with blue LED display
- Stainless steel handle (7/8" diameter)
- Integrated model requires 3/4" custom door panel and handle (not supplied by U-Line)
- Field reversible door is shipped right-hand hinged
- Built-in or freestanding
- Four adjustable leveling legs

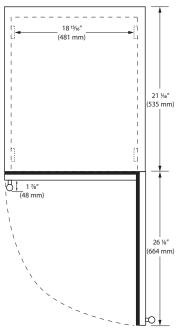
### **Model Details**

Model	Voltage/Hz	Door Swing	Finish	Shipping Weight
UHRE524-SG01A	115 / 60	Field Reversible	Stainless Frame	163 lb
UHRE524-SG81A **BrightShield Lighting	115 / 60	Field Reversible	Stainless Frame	163 lb
UHRE524-SS01A	115 / 60	Field Reversible	Stainless Solid	148 lb
UHRE524-SS81A **BrightShield Lighting	115 / 60	Field Reversible	Stainless Solid	148 lb
UHRE524-IG01A	115 / 60	Field Reversible	Integrated Frame	156 lb
UHRE524-IG81A **BrightShield Lighting	115 / 60	Field Reversible	Integrated Frame	156 lb
UHRE524-IS01A	115 / 60	Field Reversible	Integrated Solid	139 lb
UHRE524-IS81A **BrightShield Lighting	115 / 60	Field Reversible	Integrated Solid	139 lb

Model	Description	Finish	Shipping Weight
ULAGRILLE24	Adjustable Grille (Accepts Integrated Panel)	Black	3 lb
ULASHP24FRAME*	Stainless Handleless Panel Frame	Stainless	10 lb
ULASHP24SOLID*	Stainless Handleless Panel Solid	Stainless	15 lb



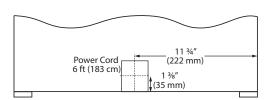




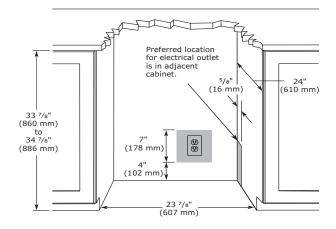
### **Specifications**

Model	HRE524
Amps: Running	1.2
Capacity: Bottle (12 oz)	94
Capacity: Can (12 oz)	148
Capacity: Volume (cu ft)	5.2
Capacity: Wine Bottle (750 ml)	N/A
Dimensions: Product Depth	22 <sup>15</sup> / <sub>16</sub> " / 583 mm
Dimensions: Product Height (Min.)	33 <sup>11</sup> / <sub>16</sub> " / 855 mm
Dimensions: Product Width	23 5/8" / 600 mm
Energy Consumption: Avg. Per Year	275 - 305 kWh
ENERGY STAR (glass door)	No
ENERGY STAR (solid door)	Yes
Product Weight: Max	163 lb
Refrigerant Type:	R600a (1.34 oz)
Sabbath (Star K Certified)	Yes
Temperature Range	33°F - 70°F

### Back



### **Cabinet Cut-Out**



### Warranty

- 2 Year (parts & labor) / 5 year sealed system (parts)
- + Additional 1 Year (parts & labor) warranty at no cost with product registration

See complete warranty for details



- No additional clearance is needed for ventilation
- Do not obstruct front grille air flow























Stainless Frame

Stainless Solid

Integrated Frame

Integrated Solid

### **Additional Options**

 Accessory panels are designed for easy installation on Integrated models



Stainless Handleless Panel

### **Key Features**

- Industry Exclusive: Full-depth lower interior maximizes storage options
- Industry Leading: Variable speed compressor delivers maximum energy efficiency, faster temperature response, and quieter operation
- Stainless steel interior
- Stainless steel cabinet, toe kick, and accents
- U-Adjust™ Interior: 19 adjustable positions
- Three removable, full-extension Slide & Secure™ Bins
- Convection cooling system provides a quick cool down and consistent temperature
- Temperature range: 33°F 70°F

- Adjustable bright white or blue LED lighting
- Soft close door with articulating hinge
- Volume of 3.7 cu ft holds up to 61 bottles (12 oz) or 100 cans (12 oz)
- Digital touch pad control with blue LED display
- Stainless steel handle (%" diameter)
- Integrated model requires 3/4" custom door panel and handle (not supplied by U-Line)
- Field reversible door is shipped right-hand hinged
- Built-in or freestanding
- Four adjustable leveling legs

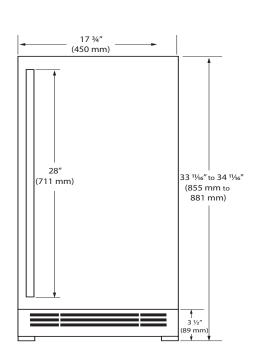
### **Model Details**

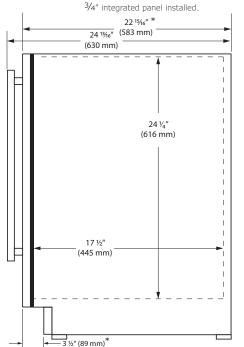
Model	Voltage/Hz	Door Swing	Finish	Shipping Weight
UHRE518-SG01A	115 / 60	Field Reversible	Stainless Frame	128 lb
UHRE518-SS01A	115 / 60	Field Reversible	Stainless Solid	115 lb
UHRE518-IG01A	115 / 60	Field Reversible	Integrated Frame	124 lb
UHRE518-IS01A	115 / 60	Field Reversible	Integrated Solid	109 lb

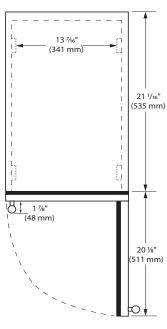
Model	Description	Finish	Shipping Weight
ULAGRILLE18	Adjustable Grille (Accepts Integrated Panel)	Black	1.5 lb
ULASHP18FRAME*	Stainless Handleless Panel Frame	Stainless	8 lb
ULASHP18SOLID*	Stainless Handleless Panel Solid	Stainless	12 lb

### Front Side Top

\*Add  $\frac{1}{2}$ " for Integrated models with



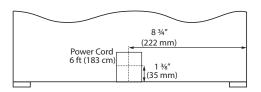




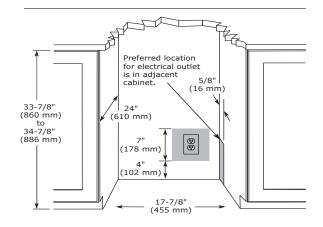
### **Specifications**

Model	HRE518
Amps: Running	1.2
Capacity: Bottle (12 oz)	61
Capacity: Can (12 oz)	100
Capacity: Volume (cu ft)	3.7
Capacity: Wine Bottle (750 ml)	N/A
Dimensions: Product Depth	22 <sup>15</sup> / <sub>16</sub> " / 583 mm
Dimensions: Product Height (Min.)	33 <sup>11</sup> / <sub>16</sub> " / 855 mm
Dimensions: Product Width	17 <sup>3</sup> / <sub>4</sub> " / 450 mm
Energy Consumption: Avg. Per Year	260 - 290 kWh
ENERGY STAR (glass door)	No
ENERGY STAR (solid door)	Yes
Product Weight: Max	128 lb
Refrigerant Type:	R600a (1.23 oz)
Sabbath (Star K Certified)	Yes
Temperature Range	33°F - 70°F

**Back** 



### **Cabinet Cut-Out**



### Warranty

- 2 Year (parts & labor) / 5 year sealed system (parts)
- + Additional 1 Year (parts & labor) warranty at no cost with product registration

See complete warranty for details



- No additional clearance is needed for ventilation
- Do not obstruct front grille air flow











### HRE515 • 15" Refrigerator • 5 Class













Stainless Frame

Stainless Solid

Integrated Frame

Integrated Solid

### **Additional Options**

Accessory panels are designed for easy installation on Integrated models



Stainless Handleless Panel

### **Key Features**

- Industry Exclusive: Full-depth lower interior maximizes storage options
- Industry Leading: Variable speed compressor delivers maximum energy efficiency, faster temperature response, and quieter operation
- Stainless steel interior
- Stainless steel cabinet, toe kick, and accents
- U-Adjust™ Interior: 19 adjustable positions
- Three removable, full-extension Slide & Secure™ Bins
- Convection cooling system provides a quick cool down and consistent temperature
- Temperature range: 33°F 70°F

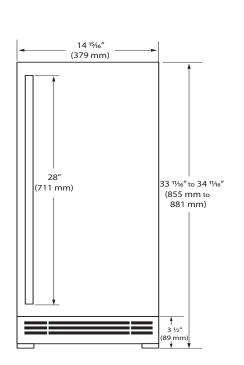
- Adjustable bright white or blue LED lighting
- Soft close door with articulating hinge
- Volume of 2.9 cu ft holds up to 47 bottles (12 oz) or 72 cans (12 oz)
- Digital touch pad control with blue LED display
- Stainless steel handle (% diameter)
- Integrated model requires 3/4" custom door panel and handle (not supplied by U-Line)
- Field reversible door is shipped right-hand hinged
- Built-in or freestanding
- Four adjustable leveling legs

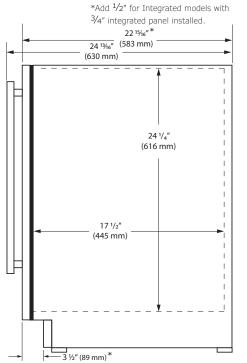
### **Model Details**

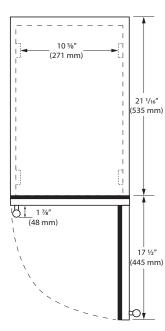
Model	Voltage/Hz	Door Swing	Finish	Shipping Weight
UHRE515-SG01A	115 / 60	Field Reversible	Stainless Frame	105 lb
UHRE515-SS01A	115 / 60	Field Reversible	Stainless Solid	92 lb
UHRE515-IG01A	115 / 60	Field Reversible	Integrated Frame	103 lb
UHRE515-IS01A	115 / 60	Field Reversible	Integrated Solid	88 lb

Model	Description	Finish	Shipping Weight
ULAGRILLE15	Adjustable Grille (Accepts Integrated Panel)	Black	1.5 lb
ULASHP15FRAME*	Stainless Handleless Panel Frame	Stainless	5 lb
ULASHP15SOLID*	Stainless Handleless Panel Solid	Stainless	6 lb

**Side Front** Top



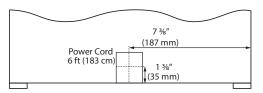




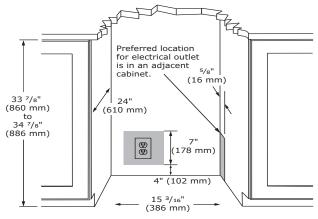
### **Specifications**

Model	HRE515
Amps: Running	1.2
Capacity: Bottle (12 oz)	47
Capacity: Can (12 oz)	72
Capacity: Volume (cu ft)	2.9
Capacity: Wine Bottle (750 ml)	N/A
Dimensions: Product Depth	22 <sup>15</sup> / <sub>16</sub> " / 583 mm
Dimensions: Product Height (Min.)	33 <sup>11</sup> / <sub>16</sub> " / 855 mm
Dimensions: Product Width	14 <sup>15</sup> / <sub>16</sub> " / 379 mm
Energy Consumption: Avg. Per Year	255 - 285 kWh
ENERGY STAR (glass door)	No
ENERGY STAR (solid door)	Yes
Product Weight: Max	105 lb
Refrigerant Type:	R600a (1.06 oz)
Sabbath (Star K Certified)	Yes
Temperature Range	33°F - 70°F

### **Back**



### **Cabinet Cut-Out**



### Warranty

- 2 Year (parts & labor) / 5 year sealed system (parts)
- Additional 1 Year (parts & labor) warranty at no cost with product registration

See complete warranty for details



- 15" Cutout width may be sufficient if opening is exact and square
- No additional clearance is needed for ventilation
- Do not obstruct front grille air flow















**STAINLESS** FRAME



**INTEGRATED** FRAME (STAINLESS HANDLELESS PANEL)\*



**STAINLESS** FRAME (LOCK)



**INTEGRATED** FRAME

### **FEATURES & BENEFITS**

- Volume of 6.9 cu ft holds up to 158 bottles (12 oz) or 246 cans (12 oz)
- Temperature range: 34°F -70°F
- Convection cooling system rapidly and efficiently takes items to the set temperature
- U-Select® Control offers five distinct modes: Beverage: 34°F - 65°F, Deli: 34°F - 40°F, Market: 34°F - 40°F, Pantry: 34°F - 70°F, Root Cellar: 45°F - 55°F
- U-Select® Control with digital OLED display
- Independently controlled dual-zones

# INTERIOR/EXTERIOR

PERFORMANCE

- Black interior is illuminated with LED theater lighting that automatically turns off when the door is closed, or can be set to stay on for 3, 6, or 24 hours
- Three adjustable tempered glass shelves with 11 height positions in each compartment
- Full-extension, slide-out crisper drawers are removable for easy cleaning
- LowE coated, argon gas filled triple thermopane glass door provides protection from harmful UV light
- Stainless steel handle (7/8" diameter)
- · Door lock model available

# INTEGRATION

- Robust, concealed and covered hinges with built-in door stop
- Adjustable grille can be shifted front-to-back and up-and-down
- Integrated model requires 3/4" custom panel of your choice, or can accept U-Line Handleless Stainless Panel Accessory (must be ordered separately)
- Grille can accept an integrated toe-kick
- Four independently adjustable leveling legs

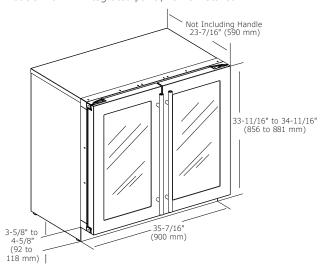
### **Model Details**

Model	Voltage/Hz	Door Swing	Finish	Shipping Weight
U-3036RRGLS-00B	115 / 60	Double Doors	Stainless Frame	229 lb
U-3036RRGLS-13B	115 / 60	Double Doors	Stainless Frame (Lock)	229 lb
U-3036RRGLINT-00B	115 / 60	Double Doors	Integrated Frame	217 lb

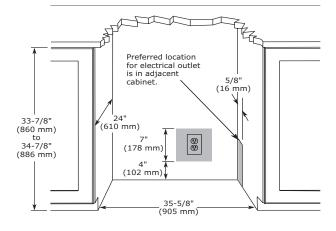
Model	Description	Finish	Shipping Weight
ULASHP18FRAME*	Stainless Handleless Panel Frame (single panel)	Stainless	6 lb

### **DIMENSIONS**

Dimensions shown apply to all finishes, including Integrated (INT) models with 3/4" integrated panel/frame installed.



### **CABINET CUT-OUT**



### **INSTALLATION NOTES**

When installing adjacent to wall, ensure 2  $\frac{1}{2}$ " clearance on hinged side for 90 door opening, allowing ample room for door handle.

No additional clearance around sides, top or rear of unit is needed for ventilation.

Do not obstruct front grille air flow.

### **WARRANTY**

- 1 Year (parts & labor) / 5 year sealed system (parts)
- + Additional 1 Year (parts & labor) warranty at no cost with product registration

See complete warranty for details

All Specifications are subject to change without notice.

### **SPECIFICATIONS**

Model	3036RRGL
Amps: Running	1.2
Capacity: Bottle (12 oz)	158
Capacity: Can (12 oz)	246
Capacity: Volume (cu ft)	6.9
Control Type	U-Select®
Dimensions: Product Depth	23 <sup>7</sup> / <sub>16</sub> " / 590 mm
Dimensions: Product Height	33 <sup>11</sup> / <sub>16</sub> " / 856 mm
Dimensions: Product Width	35 <sup>7</sup> / <sub>16</sub> " / 900 mm
Energy Consumption: Avg. Per Year	320 kWh
ENERGY STAR	No
Panel Height	30" / 762 mm
Panel Thickness	³/4" / 20 mm
Panel Type	2 <sup>3</sup> / <sub>4</sub> " / 70 mm Frame Panel
Panel Width	17 %" / 445 mm
Product Weight: Max	203 lb
Refrigerant Type	R600a (1.34 oz)
Sabbath (Star K Certified)	Yes
Temperature Range	34°F - 70°F

### **COOLING SYSTEM**





### **ELECTRICAL REQUIREMENTS**

This unit requires a grounded, polarized 115 VAC, 60 Hz, 15 A power supply (normal household current).











### **FEATURES & BENEFITS**





**STAINLESS** SOLID



INTEGRATED SOLID

### PERFORMANCE

- Volume of 6.9 cu ft holds up to 136 bottles (12 oz) or 208 cans (12 oz)
- Temperature range: 34°F 70°F
- Convection cooling system rapidly and efficiently takes items to the set temperature
- U-Select® Control offers five distinct modes: Beverage: 34°F - 65°F, Deli: 34°F - 40°F, Market: 34°F - 40°F, Pantry: 34°F - 70°F, Root Cellar: 45°F - 55°F
- U-Select® Control with digital OLED display
- · Independently controlled dual-zones

# INTERIOR/EXTERIOR

- Black interior is illuminated with LED theater lighting
- Three full-extension, slide-out drawers in each compartment are removable for easy cleaning
- The middle bins have two possible positions and come with a removable glass shelf to keep products stable
- The lower bins are large enough to fit 2 one-gallon containers with additional space for more storage
- Stainless steel handle (1/8" diameter)

### INTEGRATION

- Robust, concealed and covered hinges with built-in door stop and closer
- Adjustable grille can be shifted front-to-back and up-and-
- Integrated model requires 3/4" custom panel of your choice, or can accept U-Line Handleless Stainless Panel Accessory (must be ordered separately)
- Grille can accept an integrated toe-kick
- Four independently adjustable leveling legs

### SOLID (STAINLESS **HANDLELESS** PANEL)\*

**INTEGRATED** 

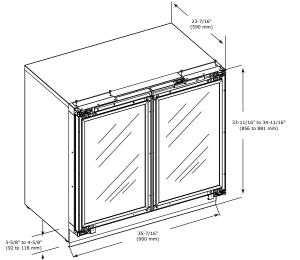
### **Model Details**

Model	Voltage/Hz	Door Swing	Finish	Shipping Weight
U-3036RRS-00B	115 / 60	Double Doors	Stainless Solid	221 lb
U-3036RRINT-00B	115 / 60	Double Doors	Integrated Solid	205 lb

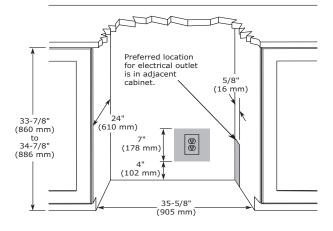
Model	Description	Finish	Shipping Weight
ULASD18BIN	Slide And Divide 18" Bin Organizer 3k/5 Class	N/A	2 lb
ULASHP18SOLID*	Stainless Handleless Panel Solid (Single Panel)	Stainless	9 lb

### **DIMENSIONS**

Dimensions shown apply to all finishes, including Integrated (INT) models with 3/4" integrated panel/frame installed.



### **CABINET CUT-OUT**



### **INSTALLATION NOTES**

When installing adjacent to wall, ensure 2  $\frac{1}{2}$ " clearance on hinged side for 90 door opening, allowing ample room for door handle.

No additional clearance around sides, top or rear of unit is needed for ventilation.

Do not obstruct front grille air flow.

### **WARRANTY**

- 1 Year (parts & labor) / 5 year sealed system (parts)
- + Additional 1 Year (parts & labor) warranty at no cost with product registration

See complete warranty for details

All Specifications are subject to change without notice.

### **SPECIFICATIONS**

Model	3036RR	
Amps: Running	1.2	
Capacity: Bottle (12 oz)	136	
Capacity: Can (12 oz)	208	
Capacity: Volume (cu ft)	6.9	
Control Type	U-Select®	
Dimensions: Product Depth	23 7/16" / 590 mm	
Dimensions: Product Height	33 <sup>11</sup> / <sub>16</sub> " / 856 mm	
Dimensions: Product Width	35 7/16" / 900 mm	
Energy Consumption: Avg. Per Year	290 kWh	
ENERGY STAR / CEE RATING	ENERGY STAR / Tier 1 30" / 762 mm 3/4" / 20 mm	
Panel Height		
Panel Thickness		
Panel Type	Solid Panel	
Panel Width	17 5/8" / 445 mm	
Product Weight: Max	197 lb	
Refrigerant Type	R600a (1.34 oz)	
Sabbath (Star K Certified)	Yes	
Temperature Range	34°F - 70°F	

### **COOLING SYSTEM**





### **ELECTRICAL REQUIREMENTS**

This unit requires a grounded, polarized 115 VAC, 60 Hz, 15 A power supply (normal household current).

















STAINLESS FRAME



INTEGRATED FRAME (STAINLESS HANDLELESS PANEL)\*



STAINLESS FRAME (LOCK)



INTEGRATED FRAME

### **FEATURES & BENEFITS**

## PERFORMANCE

- Volume of 4.9 cu ft holds up to 114 bottles (12 oz) or 172 cans (12 oz)
- Digital Touch Pad Control is conveniently located on upper face of unit
- Temperature range: 34°F 45°F
- Convection cooling system rapidly and efficiently takes items to the set temperature

# INTERIOR/EXTERIOR

### • Black interior is illuminated with LED lighting that automatically turns off when the door is closed

- Three adjustable tempered glass shelves with 11 height positions
- Full-extension, slide-out crisper drawer is removable for easy cleaning
- LowE coated, argon gas filled triple thermopane glass door provides protection from harmful UV light
- Stainless steel handle (1/8" diameter)
- The door swing on non-lock models is field reversible and is shipped right-hand hinged
- Lock models must be ordered right-hand or left-hand hinged

## INTEGRATION

- Robust, concealed and covered hinges with built-in door stop and closer
- Integrated model requires 3/4" custom panel of your choice, or can accept U-Line Handleless Stainless Panel Accessory (must be ordered separately)
- Fixed grille can accept an integrated toe-kick
- Four independently adjustable leveling legs provide a precise undercounter fit

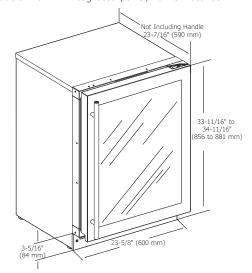
### **Model Details**

Model	Voltage/Hz	Door Swing	Finish	Shipping Weight
U-2224RGLS-00B	115 / 60	Field Reversible	Stainless Frame	145 lb
U-2224RGLS-13B	115 / 60	Right-Hand Hinged	Stainless Frame (Lock)	145 lb
U-2224RGLS-15B	115 / 60	Left-Hand Hinged	Stainless Frame (Lock)	145 lb
U-2224RGLINT-00B	115 / 60	Field Reversible	Integrated Frame	142 lb

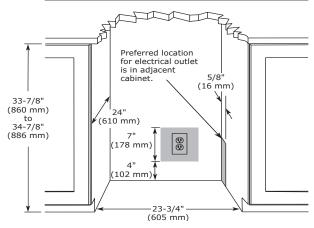
Model	Description	Finish	Shipping Weight
ULASHP24FRAME*	Stainless Handleless Panel Frame	Stainless	8 lb

### **DIMENSIONS**

Dimensions shown apply to all finishes, including Integrated (INT) models with 3/4" integrated panel/frame installed.



### **CABINET CUT-OUT**



### **INSTALLATION NOTES**

When installing adjacent to wall, ensure 2  $^1\!/\!\!2''$  clearance on hinged side for 90  $^{\circ}$  door opening, allowing ample room for door handle.

No additional clearance around sides, top or rear of unit is needed for ventilation.

Do not obstruct front grille air flow.

### **WARRANTY**

- 1 Year (parts & labor) / 5 year sealed system (parts)
- + Additional 1 Year (parts & labor) warranty at no cost with product registration

See complete warranty for details

All Specifications are subject to change without notice.

### **SPECIFICATIONS**

Model	2224RGL	
Amps: Running	1.2	
Capacity: Bottle (12 oz)	114	
Capacity: Can (12 oz)	172	
Capacity: Volume (cu ft)	4.9	
Control Type	Digital Touch Pad	
Dimensions: Product Depth	23 7/16" / 590 mm	
Dimensions: Product Height	33 <sup>11</sup> / <sub>16</sub> " / 856 mm	
Dimensions: Product Width	23 5/8" / 600 mm	
Energy Consumption: Avg. Per Year	270 kWh	
ENERGY STAR	ENERGY STAR / Tier 1	
Panel Height	30" / 762 mm 3/4" / 20 mm	
Panel Thickness		
Panel Type	2 ¾" / 70 mm Frame Panel	
Panel Width	23 ½" / 595 mm	
Product Weight: Max	135 lb	
Refrigerant Type	R600a (1.41 oz)	
Sabbath (Star K Certified)	Yes	
Temperature Range	34°F - 45°F	

### **COOLING SYSTEM**





### **ELECTRICAL REQUIREMENTS**

This unit requires a grounded, polarized 115 VAC, 60 Hz, 15 A power supply (normal household current).





















STAINLESS **SOLID** 



INTEGRATED **SOLID** 



INTEGRATED SOLID (STAINLESS HANDLELESS PANEL)\*

PERFORMANCE

- Volume of 4.9 cu ft holds up to 114 bottles (12 oz) or 172 cans (12 oz)
- Digital Touch Pad Control is conveniently located on upper face of unit
- Temperature range: 34°F 45°F
- Convection cooling system rapidly and efficiently takes items to the set temperature

# INTERIOR/EXTERIOR

- Black interior is illuminated with LED Lighting
- Three adjustable tempered glass shelves with 11 height
- Full-extension, slide-out crisper drawer is removable for easy cleaning
- Stainless steel handle (7/8" diameter)
- The door swing is field reversible and is shipped right-hand

### INTEGRATION

- Robust, concealed and covered hinges with built-in door stop and closer
- Integrated model requires 3/4" custom panel of your choice, or can accept U-Line Handleless Stainless Panel Accessory (must be ordered separately)
- Fixed grille can accept an integrated toe-kick
- Four independently adjustable leveling legs provide a precise undercounter fit

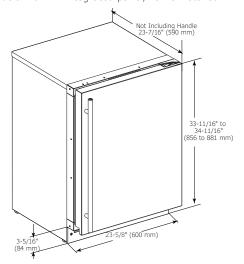
### **Model Details**

Model	Voltage/Hz	Door Swing	Finish	Shipping Weight
U-2224RS-00B	115 / 60	Field Reversible	Stainless Solid	144 lb
U-2224RINT-00B	115 / 60	Field Reversible	Integrated Solid	132 lb

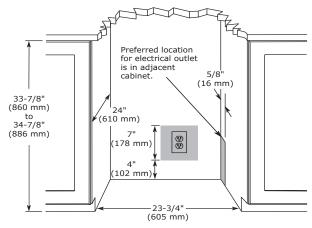
Model	Description	Finish	Shipping Weight
ULASHP24SOLID*	Stainless Handleless Panel Solid	Stainless	9 lb

### **DIMENSIONS**

Dimensions shown apply to all finishes, including Integrated (INT) models with  $3\!/\!4''$  integrated panel/frame installed.



### **CABINET CUT-OUT**



### **INSTALLATION NOTES**

When installing adjacent to wall, ensure 2  $^1/_2$ " clearance on hinged side for 90  $^\circ$  door opening, allowing ample room for door handle.

No additional clearance around sides, top or rear of unit is needed for ventilation.

Do not obstruct front grille air flow.

### **WARRANTY**

- 1 Year (parts & labor) / 5 year sealed system (parts)
- + Additional 1 Year (parts & labor) warranty at no cost with product registration

See complete warranty for details

All Specifications are subject to change without notice.

### **SPECIFICATIONS**

Model	2224R	
Amps: Running	1.2	
Capacity: Bottle (12 oz)	114	
Capacity: Can (12 oz)	172	
Capacity: Volume (cu ft)	4.9	
Control Type	Digital Touch Pad	
Dimensions: Product Depth	23 7/16" / 590 mm	
Dimensions: Product Height	33 <sup>11</sup> / <sub>16</sub> " / 856 mm	
Dimensions: Product Width	23 %" / 600 mm	
Energy Consumption: Avg. Per Year	240 kWh	
ENERGY STAR / CEE RATING	ENERGY STAR / Tier 3	
Panel Height	30" / 762 mm	
Panel Thickness	<sup>3</sup> / <sub>4</sub> " / 20 mm	
Panel Type	Solid Panel	
Panel Width	23 ½" / 595 mm	
Product Weight: Max	134 lb	
Refrigerant Type	R600a (1.41 oz)	
Sabbath (Star K Certified)	Yes	
Temperature Range	34°F - 45°F	

### **COOLING SYSTEM**





### **ELECTRICAL REQUIREMENTS**

This unit requires a grounded, polarized 115 VAC, 60 Hz, 15 A power supply (normal household current).



















INTEGRATED FRAME (STAINLESS HANDLELESS PANEL)\*



INTEGRATED FRAME

### **FEATURES & BENEFITS**

## PERFORMANCE

- Volume of 3.6 cu ft holds up to 79 bottles (12 oz) or 123 cans (12 oz)
- Digital Touch Pad Control is conveniently located on upper face of unit
- Temperature range: 34°F 45°F
- Convection cooling system rapidly and efficiently takes items to the set temperature

# INTERIOR/EXTERIOR

### • Black interior is illuminated with LED lighting that automatically turns off when the door is closed

- Three adjustable tempered glass shelves with 11 height positions
- Full-extension, slide-out crisper drawer is removable for easy cleaning
- LowE coated, argon gas filled triple thermopane glass door provides protection from harmful UV light
- Stainless steel handle (1/8" diameter)
- The door swing is field reversible and is shipped right-hand hinged

### INTEGRATION

- Robust, concealed and covered hinges with built-in door stop and closer
- Integrated model requires 3/4" custom panel of your choice, or can accept U-Line Handleless Stainless Panel Accessory (must be ordered separately)
- Fixed grille can accept an integrated toe-kick
- Four independently adjustable leveling legs provide a precise undercounter fit

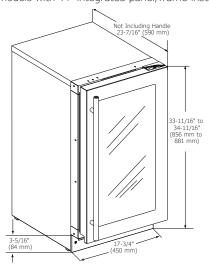
### **Model Details**

Model	Voltage/Hz	Door Swing	Finish	Shipping Weight
U-2218RGLS-00B	115 / 60	Field Reversible	Stainless Frame	120 lb
U-2218RGLINT-00B	115 / 60	Field Reversible	Integrated Frame	118 lb

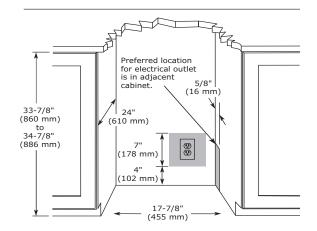
Model	Description	Finish	Shipping Weight
ULASHP18FRAME*	Stainless Handleless Panel Frame	Stainless	6 lb

### **DIMENSIONS**

Dimensions shown apply to all finishes, including Integrated (INT) models with 3/4" integrated panel/frame installed.



### **CABINET CUT-OUT**



### **INSTALLATION NOTES**

When installing adjacent to wall, ensure 2  $^{1}/^{2}$ ″ clearance on hinged side for 90 door opening, allowing ample room for door handle.

No additional clearance around sides, top or rear of unit is needed for ventilation.

Do not obstruct front grille air flow.

### **WARRANTY**

- 1 Year (parts & labor) / 5 year sealed system (parts)
- + Additional 1 Year (parts & labor) warranty at no cost with product registration

See complete warranty for details

All Specifications are subject to change without notice.

### **SPECIFICATIONS**

Model	2218RGL	
Amps: Running	1.2	
Capacity: Bottle (12 oz)	79	
Capacity: Can (12 oz)	123	
Capacity: Volume (cu ft)	3.6	
Control Type	Digital Touch Pad	
Dimensions: Product Depth	23 7/16" / 590 mm	
Dimensions: Product Height	33 <sup>11</sup> / <sub>16</sub> " / 856 mm	
Dimensions: Product Width	17 <sup>3</sup> / <sub>4</sub> " / 450 mm	
Energy Consumption: Avg. Per Year	260 kWh	
ENERGY STAR	ENERGY STAR / Tier 1	
Panel Height	30" / 762 mm	
Panel Thickness	³/4" / 20 mm	
Panel Type	2 <sup>3</sup> / <sub>4</sub> " / 70 mm Frame Panel	
Panel Width	17 %" / 445 mm	
Product Weight: Max	111 lb	
Refrigerant Type	R600a (1.06 oz)	
Sabbath (Star K Certified)	Yes	
Temperature Range	34°F - 45°F	

### **COOLING SYSTEM**





### **ELECTRICAL REQUIREMENTS**

This unit requires a grounded, polarized 115 VAC, 60 Hz, 15 A power supply (normal household current).













### **FEATURES & BENEFITS**









**INTEGRATED** SOLID



INTEGRATED SOLID (STAINLESS **HANDLELESS** PANEL)\*

- Volume of 4.9 cu ft holds up to 90 bottles (12 oz) or 142 cans (12 oz)
- Digital Touch Pad Control is conveniently located on upper face of unit
- Temperature range: 34°F 45°F
- Single zone convection cooling system rapidly and efficiently takes items to the set temperature

# INTERIOR/EXTERIOR

PERFORMANCE

- Black interior is illuminated with LED lighting
- Equipped with 2 full-extension robust stainless drawers
- Standard commercial stainless steel handle is interchangeable with professional handle accessory
- The lower drawer is large enough to fit 2 one-gallon containers with additional space for more storage



- Integrated model requires 3/4" custom panel of your choice, or can accept U-Line Handleless Stainless Panel Accessory (must be ordered separately)
- Fixed grille can accept a custom integrated toe-kick
- Four independently adjustable leveling legs provide a precise undercounter fit

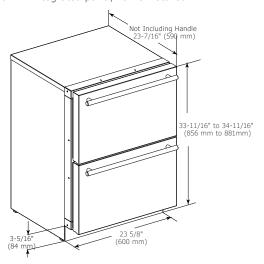
### **Model Details**

Model	Voltage/Hz	Door Swing	Finish	Shipping Weight
U-2224DWRS-00A	115 / 60	Drawers	Stainless Solid	166 lb
U-2224DWRINT-00A	115 / 60	Drawers	Integrated Solid	158 lb

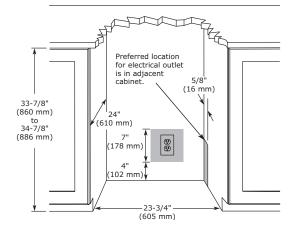
Model	Description	Finish	Shipping Weight
ULASHP24DWR*	Stainless Handleless Panel Solid (2 panels)	Stainless	14 lb
ULASD24DWR	ASD24DWR Slide and Divide 24" Bin Organizer		2 lb

### **DIMENSIONS**

Dimensions shown apply to all finishes, including Integrated (INT) models with 3/4" integrated panel/frame installed.



### **CABINET CUT-OUT**



### **INSTALLATION NOTES**

No additional clearance around sides, top or rear of unit is needed for ventilation.  $\,$ 

Do not obstruct front grille air flow.

### **WARRANTY**

- 1 Year (parts & labor) / 5 year sealed system (parts)
- + Additional 1 Year (parts & labor) warranty at no cost with product registration

See complete warranty for details

All Specifications are subject to change without notice.

### **SPECIFICATIONS**

Model	2224DWR
Amps: Running	1.2
Capacity: Bottle (12 oz)	90
Capacity: Can (12 oz)	142
Capacity: Volume (cu ft)	4.9
Control Type	Digital Touch Pad
Dimensions: Product Depth	23 <sup>7</sup> / <sub>16</sub> " / 590 mm
Dimensions: Product Height	33 <sup>11</sup> / <sub>16</sub> " / 856 mm
Dimensions: Product Width	23 %" / 600 mm
Energy Consumption: Avg. Per Year	300 kWh
ENERGY STAR	No
Panel Height	14 <sup>15</sup> / <sub>16</sub> " / 379 mm
Panel Thickness	³/4" / 20 mm
Panel Type	Solid Panel
Panel Width	23 ½" / 595 mm
Product Weight: Max	156 lbs
Refrigerant Type	R600a (1.41 oz)
Sabbath (Star K Certified)	Yes
Temperature Range	34°F - 45°F

### **COOLING SYSTEM**





### **ELECTRICAL REQUIREMENTS**

This unit requires a grounded, polarized 115 VAC, 60 Hz, 15 A power supply (normal household current).















PERFORMANCE

INTERIOR/EXTERIOR

INTEGRATION







**STAINLESS** INTEGRATED SOLID SOLID



INTEGRATED SOLID (STAINLESS **HANDLELESS** PANEL)\*

### • Volume of 3.4 cu ft holds up to 79 bottles (12 oz) or 123 cans (12 oz)

- Digital Touch Pad Control is conveniently located on upper face of unit
- Temperature range: 34°F 45°F
- Convection cooling system rapidly and efficiently takes items to the set temperature

### • Black interior is illuminated with LED Lighting • Three adjustable tempered glass shelves with 11 height positions

- Full-extension, slide-out crisper drawer is removable for easy cleaning
- Stainless steel handle (1/8" diameter)
- The door swing is field reversible and is shipped right-hand

### • Robust, concealed and covered hinges with built-in door stop and closer • Integrated model requires 3/4" custom panel of your choice, or can accept U-Line Handleless Stainless Panel Accessory (must be ordered separately)

- Fixed grille can accept an integrated toe-kick
- Four independently adjustable leveling legs provide a precise undercounter fit

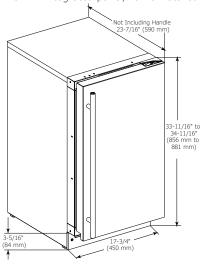
### **Model Details**

Model	Voltage/Hz	Door Swing	Finish	Shipping Weight
U-2218RS-00B	115 / 60	Field Reversible	Stainless Solid	119 lb
U-2218RINT-00B	115 / 60	Field Reversible	Integrated Solid	116 lb

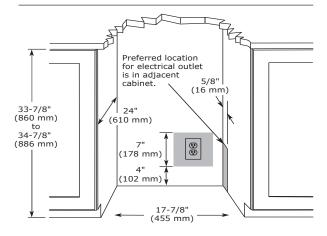
Model	Description	Finish	Shipping Weight
ULASHP18SOLID*	Stainless Handleless Panel Solid	Stainless	9 lb

### **DIMENSIONS**

Dimensions shown apply to all finishes, including Integrated (INT) models with  $3\!4''$  integrated panel/frame installed.



### **CABINET CUT-OUT**



### **INSTALLATION NOTES**

When installing adjacent to wall, ensure 2  $1/2^{\prime\prime}$  clearance on hinged side for 90 door opening, allowing ample room for door handle.

No additional clearance around sides, top or rear of unit is needed for ventilation.

Do not obstruct front grille air flow.

### **WARRANTY**

- 1 Year (parts & labor) / 5 year sealed system (parts)
- + Additional 1 Year (parts & labor) warranty at no cost with product registration

See complete warranty for details

All Specifications are subject to change without notice.

### **SPECIFICATIONS**

	224.00
Model	2218R
Amps: Running	1.2
Capacity: Bottle (12 oz)	79
Capacity: Can (12 oz)	123
Capacity: Volume (cu ft)	3.4
Control Type	Digital Touch Pad
Dimensions: Product Depth	23 7/16" / 590 mm
Dimensions: Product Height	33 <sup>11</sup> / <sub>16</sub> " / 856 mm
Dimensions: Product Width	17 <sup>3</sup> / <sub>4</sub> " / 450 mm
Energy Consumption: Avg. Per Year	230 kWh
ENERGY STAR / CEE RATING	ENERGY STAR / Tier 3
Panel Height	30" / 762 mm
Panel Thickness	<sup>3</sup> / <sub>4</sub> " / 20 mm
Panel Type	Solid Panel
Panel Width	17 5/8" / 445 mm
Product Weight: Max	110 lb
Refrigerant Type	R600a (1.06 oz)
Sabbath (Star K Certified)	Yes
Temperature Range	34°F - 45°F

### **COOLING SYSTEM**





### **ELECTRICAL REQUIREMENTS**

This unit requires a grounded, polarized 115 VAC, 60 Hz, 15 A power supply (normal household current).











### HRE124 • 24" Refrigerator • 1 Class







Stainless Frame







BrightShield protects against viruses, bacteria, mold, & mildew. Available on select models.

Stainless Solid

Integrated Frame







**Key Features** 

- Industry Leading: BrightShield antimicrobial lighting creates a clean environment for food and beverages \*\*select models
- Convection cooling system provides a quick cool down and consistent temperature
- Extended lower interior maximizes storage options
- Black interior
- LowE coated, argon gas filled, dual thermopane glass door provides protection from harmful UV Light
- Stainless steel full-wrap door and handle (7/8" diameter)
- Stainless steel grille (stainless model), black metal grille (black,
- Integrated model requires 3/4" custom door panel and handle (not supplied by U-Line) white, & integrated models)

- Integrated Solid One slide-out black metal shelf
- Three tempered glass shelves
- Digital touch pad control
- Temperature range: 34°F to 60°F
- Bright white LED lighting (on non-BrightShield models)
- Volume of 5.7 cu ft holds up to 123 bottles (12 oz) or 185 cans (12 oz)
- Field reversible door is shipped right-hand hinged
- Built-in or freestanding
- Four adjustable leveling legs

### **Model Details**

Model	Voltage/Hz	Door Swing	Finish	Shipping Weight
UHRE124-SG01A	115 / 60	Field Reversible	Stainless Frame	120 lb
UHRE124-SG81A **BrightShield Lighting	115 / 60	Field Reversible	Stainless Frame	120 lb
UHRE124-SS01A	115 / 60	Field Reversible	Stainless Solid	110 lb
UHRE124-SS81A **BrightShield Lighting	115 / 60	Field Reversible	Stainless Solid	110 lb
UHRE124-IG01A	115 / 60	Field Reversible	Integrated Frame	115 lb
UHRE124-IG81A **BrightShield Lighting	115 / 60	Field Reversible	Integrated Frame	115 lb
UHRE124-IS01A	115 / 60	Field Reversible	Integrated Solid	105 lb
UHRE124-IS81A **BrightShield Lighting	115 / 60	Field Reversible	Integrated Solid	105 lb
UHRE124-BS01A	115 / 60	Field Reversible	Black Solid	110 lb
UHRE124-BS81A **BrightShield Lighting	115 / 60	Field Reversible	Black Solid	110 lb
UHRE124-WS01A	115 / 60	Field Reversible	White Solid	110 lb
UHRE124-WS81A **BrightShield Lighting	115 / 60	Field Reversible	White Solid	110 lb

Model	Description	Finish	Shipping Weight
ULAFREESTANDB	Freestanding Kit	Black	3 lb

### **Front Side** Top 22 ½" 23 15/16" 24 3/8" (608 mm) (613 mm) 20 1/2" (521 mm) 20 %" (530 mm) 22 1/2" 34 1/8" to 35 1/8" (572 mm) 28" (867 mm to (711 mm) (686 mm) 892 mm) 18 %" (48mm) (451 mm) 12 %" (321 mm) 24 1/2" (622mm) 1" (25 mm)

### **Specifications**

Model	HRE124
Amps: Running (115 v)	1.2 A
Capacity Bottle	123
Capacity Can	185
Capacity: Total Volume (cu ft)	5.7 cu ft
Dimensions: Product Depth	22 ½" / 572 mm
Dimensions: Product Height	34 ½" / 867 mm
Dimensions: Product Width	23 <sup>15</sup> / <sub>16</sub> " / 608 mm
ENERGY STAR (Glass)	No
ENERGY STAR (Solid)	Tier 3
Energy Consumption: Avg. Per Year	310 kWh
Panel Height	30 <sup>1</sup> / <sub>4</sub> " / 768 mm
Panel Thickness	<sup>3</sup> / <sub>4</sub> " / 20 mm
Panel Type	2 <sup>3</sup> / <sub>4</sub> " / 70 mm Frame or Solid Panel
Panel Width	23 <sup>3</sup> / <sub>4</sub> " / 603 mm
Refrigerant Type	R600a (1.23 oz)
Sabbath (Star K Certified)	Yes
Temperature Range	34°F to 60°F

### Cabinet Cut-Out

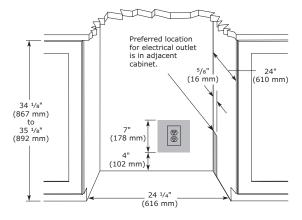
**Back** 

Power Cord 6 ft (183 cm)

> 6 3/8" (162 mm)

3 %"

(98 mm)



### **Warranty**

- 1 Year (parts & labor) / 5 year sealed system (parts)
- + Additional 1 Year (parts & labor) warranty at no cost with product registration

See complete warranty for details



- 24" cutout width sufficient if door protrudes beyond adjacent cabinetry
- No additional clearance is needed for ventilation
- Do not obstruct front grille air flow

















- Convection cooling system provides a quick cool down and consistent temperature
- Black interior
- Stainless steel full-wrap door and handle (7/8" diameter)
- Integrated model requires 3/4" custom door panel and handle (not supplied by U-Line)
- Stainless steel grille (stainless model), black metal grille (black & integrated models)
- Three adjustable tempered glass shelves
- Digital touch pad control

- Temperature range: 34°F to 60°F
- Bright white LED lighting
- Volume of 3.1 cu ft holds up to 57 bottles (12 oz) or 92 cans (12 oz)
- Field reversible door is shipped right-hand hinged
- Built-in or freestanding
- Four adjustable leveling legs

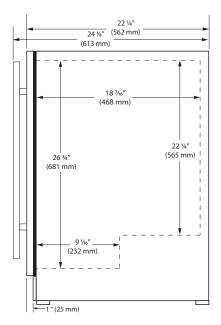
### **Model Details**

Model	Voltage/Hz	Door Swing	Finish	Shipping Weight
UHRE115-SS01A	115 / 60	Field Reversible	Stainless Solid	87 lb
UHRE115-IS01A	115 / 60	Field Reversible	Integrated Solid	81 lb
UHRE115-BS01A	115 / 60	Field Reversible	Black Solid	87 lb

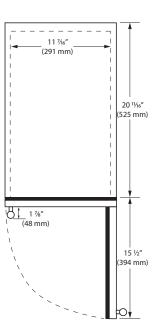
### **Front**

# 28" (379 mm) 34 1/4" to 35 1/4" (867 mm to 892 mm)

### Side



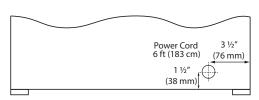
### Top



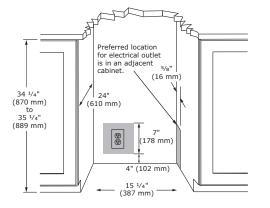
### **Specifications**

Model	HRE115
Amps: Running (115 v)	1.2 A
Capacity Bottle	57
Capacity Can	92
Capacity: Total Volume (cu ft)	3.1 cu ft
Dimensions: Product Depth	22 <sup>1</sup> / <sub>4</sub> " / 562 mm
Dimensions: Product Height	34 ½" / 867 mm
Dimensions: Product Width	14 <sup>15</sup> / <sub>16</sub> " / 379 mm
ENERGY STAR	Tier 3
Energy Consumption: Avg. Per Year	225 kWh
Panel Height	30 ½" / 768 mm
Panel Thickness	3/4" / 20 mm
Panel Type	Solid Panel
Panel Width	14 ¾" / 375 mm
Refrigerant Type	R600a (1.23 oz)
Sabbath (Star K Certified)	Yes
Temperature Range	34°F to 60°F

### **Back**



### **Cabinet Cut-Out**



### Warranty

- 1 Year (parts & labor) / 5 year sealed system (parts)
- + Additional 1 Year (parts & labor) warranty at no cost with product registration

See complete warranty for details



- 15" cutout width sufficient if door protrudes beyond adjacent cabinetry
- No additional clearance is needed for ventilation
- Do not obstruct front grille air flow



















Stainless Solid

Integrated Solid

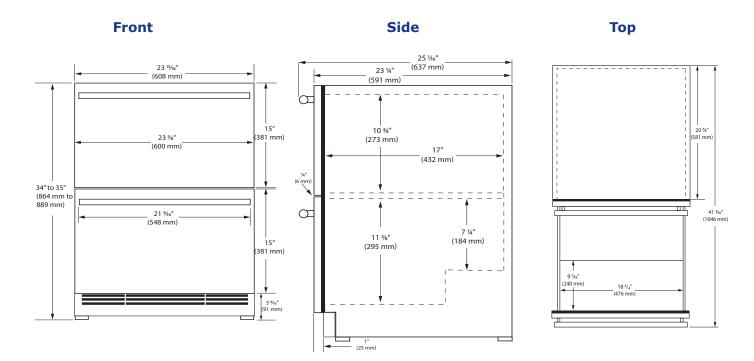
- Convection cooling system provides a quick cool down and consistent temperature
- The lower drawer is large enough to fit 2 one-gallon containers with additional space for more storage
- Equipped with 2 full-extension stainless drawers
- Stainless steel full-wrap drawers and handles (7/8" diameter)
- Integrated model requires 3/4" custom door panel and handle (not supplied by U-Line)
- Stainless steel grille (stainless model), black metal grille (integrated model)

- Digital touch pad control
- Temperature range: 34°F to 60°F
- Bright white LED lighting
- Volume of 5.2 cu ft holds up to 98 bottles (12 oz) or 150 cans (12 oz)
- Built-in or freestanding
- Four adjustable leveling legs

### **Model Details**

Model	Voltage/Hz	Door Swing	Finish	Shipping Weight
UHDR124-SS61A	115 / 60	Field Reversible	Stainless Solid	142 lb
UHDR124-IS61A	115 / 60	Field Reversible	Integrated Solid	134 lb

Model	Description	Finish	Shipping Weight
ULAFREESTANDB	Freestanding Kit	Black	3 lb



### **Specifications**

Model	HDR124
Amps: Running (115 v)	1.2 A
Capacity Bottle	98
Capacity Can	150
Capacity: Total Volume (cu ft)	5.2 cu ft
Dimensions: Product Depth	23 ¼" / 591 mm
Dimensions: Product Height	34" / 864 mm
Dimensions: Product Width	23 <sup>15</sup> / <sub>16</sub> " / 608 mm
ENERGY STAR	Tier 1
Energy Consumption: Avg. Per Year	275 kWh
Panel Height	15" / 381 mm
Panel Thickness	<sup>3</sup> / <sub>4</sub> " / 20 mm
Panel Type	Solid Panel
Panel Width	23 <sup>3</sup> / <sub>4</sub> " / 603 mm
Refrigerant Type	R600a (1.34 oz)
Sabbath (Star K Certified)	Yes
Temperature Range	34°F to 60°F

### Preferred location for electrical outlet is in adjacent cabinet. (16 mm) (610 mm) 34 ½" (867 mm) to 35 ½8" (892 mm) 99 (178 mm)

\_\_ 24" \_ (610 mm)

### Warranty

- 1 Year (parts & labor) / 5 year sealed system (parts)
- Additional 1 Year (parts & labor) warranty at no cost with product registration

See complete warranty for details



### **Cabinet Cut-Out** TIT

**Back** 

**Power Cord** 

6 ft (183 cm) 6 3/8" (162 mm)

⊕3 ¾″

(98 mm)

### **Installation Notes**

No additional clearance is needed for ventilation

(102 mm)

Do not obstruct front grille air flow



















Integrated Solid





Black Solid

White Solid

- Refrigerator volume of 4.2 cu ft holds up to 61 bottles (12 oz) or 114 cans (12 oz)
- Freezer volume of 1.5 cu ft
- Digital Touch Pad Control
- Refrigerator temperature range: 34°F 45°F
- Frost Free Freezer
- White interior is illuminated with LED lighting

- Three removable tempered glass shelves
- Stainless steel handle (1/8" diameter)
- Integrated model requires 3/4" custom door panel and handle (not supplied by U-Line)
- Field reversible door is shipped right-hand hinged
- Built-in or freestanding
- Four adjustable leveling legs

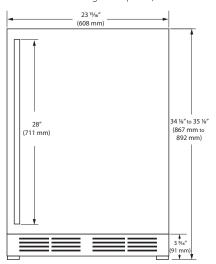
### **Model Details**

Model	Voltage/Hz	Door Swing	Finish	Shipping Weight
UHRF124-SS01A	115 / 60	Field Reversible	Stainless Solid	123 lb
UHRF124-IS01A	115 / 60	Field Reversible	Integrated Solid	120 lb
UHRF124-BS01A	115 / 60	Field Reversible	Black Solid	123 lb
UHRF124-WS01A	115 / 60	Field Reversible	White Solid	123 lb

Model	Description	Finish	Shipping Weight
ULAFREESTANDB	Freestanding Kit	Black	3 lb

### **Front**

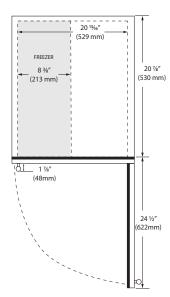
Dimensions shown apply to all finishes, including Integrated (INT) models with  $3/4^{\prime\prime}$  integrated panel/frame installed.



### Side

# 22 ½" (572 mm) (613 mm) FREEZER 14 ½" (359 mm) 22 ½" (562 mm) 26 ¾" (680 mm) (267 mm) 18 ¾" (467 mm) 13 ½" (333 mm)

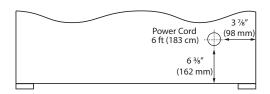
### Top



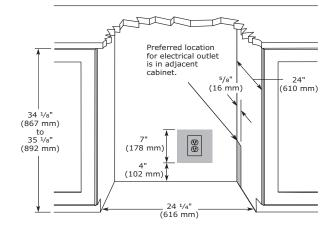
### **Specifications**

-	
Model	HRF124
Amps: Running	2.4
Capacity: Volume (cu ft)	Ref: 4.2 Freezer: 1.5
Capacity: Bottle	61 (12oz)
Capacity: Can	1144 (12oz)
Defrost Type	Frost Free
Dimensions: Product Depth	22 ½" / 572 mm
Dimensions: Product Height	34 ½" / 867 mm
Dimensions: Product Width	23 <sup>15</sup> / <sub>16</sub> " / 608 mm
Energy Consumption: Avg. Per Year	495 kWh
Panel Height	30 ½" / 768 mm
Panel Thickness	<sup>3</sup> / <sub>4</sub> " / 20 mm
Panel Type	Solid Panel
Panel Width	23 <sup>3</sup> / <sub>4</sub> " / 603 mm
Product Weight: Max	113 lb
Refrigerant Type	R600a (1.34 oz)
Sabbath (Star K Certified)	Yes
Temperature Range	34°F - 45°F

### **Back**



### **Cabinet Cut-Out**



### Warranty

- 1 Year (parts & labor) / 5 year sealed system (parts)
- + Additional 1 Year (parts & labor) warranty at no cost with product registration

See complete warranty for details



- No additional clearance is needed for ventilation
- Do not obstruct front grille air flow















Stainless Solid

Integrated Solid





Black Solid

White Solid

- Volume of 4.2 cu ft holds up to 61 bottles (12 oz) or 114 cans (12 oz)
- Digital Touch Pad Control
- Refrigerator temperature range: 34°F 45°F
- Produces and stores up to 8 lbs of ice per day
- Crescent ice cube dimensions: 1/2" W x 3/4" H x 2 1/4" L
- White interior is illuminated with LED lighting
- Three removable tempered glass shelves

- No drain required
- Stainless steel handle (1/8" diameter)
- Integrated model requires 3/4" custom door panel and handle (not supplied by U-Line)
- Field reversible door is shipped right-hand hinged
- Built-in or freestanding
- Four adjustable leveling legs

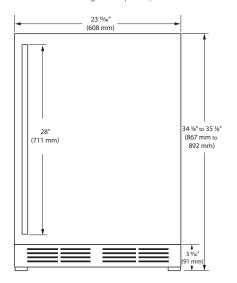
### **Model Details**

Model	Voltage/Hz	Door Swing	Finish	Shipping Weight
UHRI124-SS01A	115 / 60	Field Reversible	Stainless Solid	129 lb
UHRI124-IS01A	115 / 60	Field Reversible	Integrated Solid	126 lb
UHRI124-BS01A	115 / 60	Field Reversible	Black Solid	129 lb
UHRI124-WS01A	115 / 60	Field Reversible	White Solid	129 lb

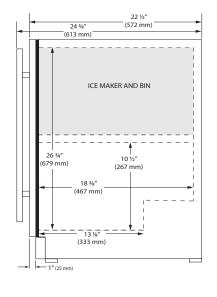
Model	Description	Finish	Shipping Weight
ULAFREESTANDB	Freestanding Kit	Black	3 lb
ULAWATERHOOKUP	Braided Water Supply Line Kit	N/A	2 lb

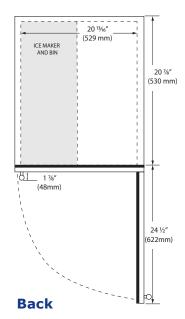
**Front** 

Dimensions shown apply to all finishes, including Integrated (INT) models with 3/4" integrated panel/frame installed.



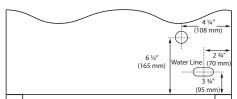
Side Top



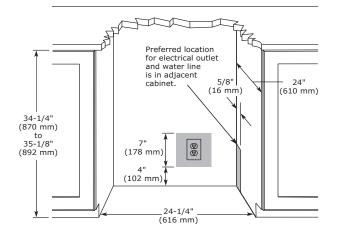


### **Specifications**

•	
Model	HRI124
Amps: Running	2.4
Capacity: Refrigerator Volume (cu ft)	4.2
Capacity: Bottle	61 (12oz)
Capacity: Can	114 (12oz)
Defrost Type	Frost Free
Dimensions: Product Depth	22 ½" / 572 mm
Dimensions: Product Height	34 ½" / 867 mm
Dimensions: Product Width	23 <sup>15</sup> / <sub>16</sub> " / 608 mm
Energy Consumption: Avg. Per Year	575 kWh
Ice Production Per Day	8 lb
Ice Storage	8 lb
Panel Height	30 ½" / 768 mm
Panel Thickness	<sup>3</sup> / <sub>4</sub> " / 20 mm
Panel Type	Solid Panel
Panel Width	23 <sup>3</sup> / <sub>4</sub> " / 603 mm
Product Weight: Max	119 lb
Refrigerant Type	R600a (1.34 oz)
Sabbath (Star K Certified)	Yes
Temperature Range	34°F - 45°F



### **Cabinet Cut-Out**



### Warranty

- 1 Year (parts & labor) / 5 year sealed system (parts)
- + Additional 1 Year (parts & labor) warranty at no cost with product registration

See complete warranty for details



- No additional clearance is needed for ventilation
- Do not obstruct front grille air flow





### Convertible Freezers













Stainless Solid

Integrated Solid

- Convection cooling system provides a quick cool down and consistent temperature
- Converts to a refrigerator with the touch of a button
- White interior
- Three full-extension chrome plated slide-out baskets
- Stainless steel full-wrap door and handle (7/8" diameter)
- Stainless steel grille (stainless model), black metal grille (integrated model)
- Digital touch pad control

- Refrigerator temperature range: 34°F to 45°F
- Freezer temperature range: -5°F to 5°F
- Bright white LED lighting
- Volume of 4.8 cu ft
- Field reversible door is shipped right-hand hinged
- Integrated model requires 3/4" custom door panel and handle (not supplied by U-Line)
- Built-in or freestanding
- Four adjustable leveling legs

### **Model Details**

Model	Voltage/Hz	Door Swing	Finish	Shipping Weight
UHFZ124-SS01B	115 / 60	Field Reversible	Stainless Solid	125 lb
UHFZ124-IS01B	115 / 60	Field Reversible	Integrated Solid	122 lb

Model	Description	Finish	Shipping Weight
ULAFREESTANDB	Freestanding Kit	Black	3 lb

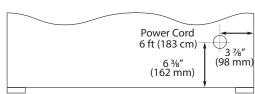
### **Front Side** Top 22 1/2" 23 15/16" 24 3/8" (608 mm) (613 mm) 20 %" (530 mm) 7 %" (200 mm) 34 %" to 35 %" 28" (867 mm to (711 mm) 14 %" 892 mm) (371 mm) 6 ¾" (162 mm) 24 ½" (622mm) (210 mm) (91 mm)

1" (25 mm)


**Specifications** 

Model	HFZ124
Amps: Running (115 v)	2.5 A
Capacity: Total Volume (cu ft)	4.8 cu ft
Dimensions: Product Depth	22 ½" / 572 mm
Dimensions: Product Height	34 ½" / 867 mm
Dimensions: Product Width	23 <sup>15</sup> / <sub>16</sub> " / 608 mm
ENERGY STAR	Tier 1
Energy Consumption: Avg. Per Year	390 kWh
Panel Height	30 <sup>1</sup> / <sub>4</sub> " / 768 mm
Panel Thickness	3/4" / 20 mm
Panel Type	Solid Panel
Panel Width	23 ¾" / 603 mm
Refrigerant Type	R600a (1.23 oz)
Sabbath (Star K Certified)	Yes
Temperature Range	-5°F to 5°F / 34°F to 45°F

### **Back**



### **Cabinet Cut-Out**



### Warranty

- 1 Year (parts & labor) / 5 year sealed system (parts)
- Additional 1 Year (parts & labor) warranty at no cost with product registration

See complete warranty for details



- 24" cutout width sufficient if door protrudes beyond adjacent cabinetry
- No additional clearance is needed for ventilation
- Do not obstruct front grille air flow













Coffee shop quality, on demand. Smooth and refreshing nitro-brew coffee and still cold-brew coffee, on tap – in your home. Our Nitro-Infused Cold Coffee Dispensers feature JoeTap patent-pending technology trusted by America's largest coffee chain. Simply fill the keg with your favorite cold coffee or tea and enjoy!



### **HDE215** • 15" Nitro Infused Cold Coffee • Dispensers









### **Coffee Shop Quality at Home**

Enjoy creamy nitrogen-infused coffee and refreshing still cold-brew coffee on demand. Nitrogen-infused coffee delivers the ultimate experience by infusing thousands of micro-nitrogen bubbles as the coffee is dispensed. This creates a natural slightly sweet taste and thicker and smoother texture.

Simply fill the keg with your favorite cold coffee or tea.

### **Key Features**

- Dispenses still cold-brew and nitro-infused coffee
- Includes: refrigeration cabinet, dispensing tower with two tap heads, one 2.5 gallon coffee keg, nitrogen regulator, tubing and hardware, black tap handles, drip tray
- Convection cooling system provides a quick cool down and consistent temperature
- Temperature range: 34°F 60°F
- Full-depth lower interior
- Volume of 3.6 cu ft holds two 2.5, 3, or 5 gallon coffee kegs and nitrogen tank

- Stainless steel cabinet, grille, and full-wrap door
- Black interior
- Removable lower interior stainless steel liner
- Digital touch pad control with blue LED display
- Stainless steel handle (1/8" diameter)
- Field reversible door is shipped right-hand hinged
- Built-in or freestanding
- Four adjustable leveling legs

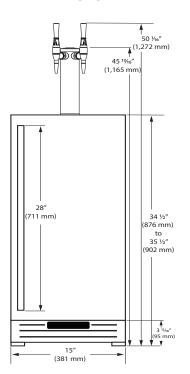
### **Model Details**

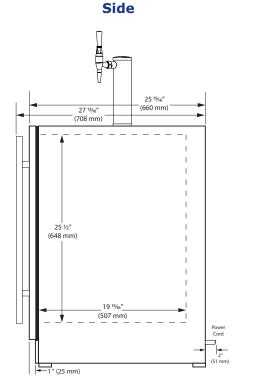
Model	Voltage/Hz	Door Swing	Finish	Shipping Weight
UHDE215-SS03A	115 / 60	Field Reversible	Stainless Solid	80 lb

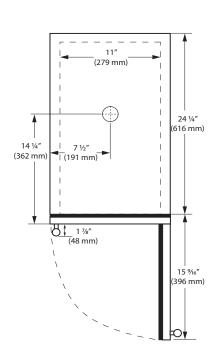
Model	Description	Finish	Shipping Weight
ULANITROTANK	22 cu ft Aluminum Nitro Tank	N/A	10 lb
ULACOFFEEKEG	2.5 gal Coffee Keg	N/A	6 lb
ULACASTERS	Set of 4 Casters	N/A	6 lb
ULACOFFEECLEAN	Coffee Dispenser Cleaner (1 Box of 5 Packets)	N/A	1 lb

### **HDE215** • 15" Nitro Infused Cold Coffee • Dispensers

### **Front**



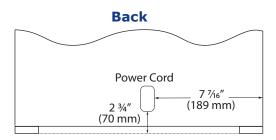




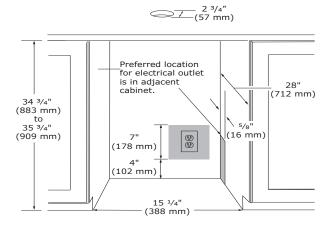
Top

### **Specifications**

Model	HDE215
Amps: Running	1.2
Capacity: Volume (cu ft)	3.6
Capacity: Keg (2.5 gal)	2
Dimensions: Product Depth	25 <sup>15</sup> / <sub>16</sub> " / 660 mm
Dimensions: Product Height (Min.)	34 ½" / 902 mm
Dimensions: Product Width	15" / 381 mm
Energy Consumption: Avg. Per Year	290 kWh
Product Weight	80 lb
Refrigerant Type	R600a (1.06 oz)
Temperature Range	34°F - 60°F



### **Cabinet Cut-Out**



### **Warranty**

- 1 Year (parts & labor) / 5 year sealed system (parts)
- + Additional 1 Year (parts & labor) warranty at no cost with product registration

See complete warranty for details



- 24" cutout width sufficient if door protrudes beyond adjacent cabinetry
- No additional clearance is needed for ventilation
- · Do not obstruct front grille air flow









Entertain in the open air. Serve signature beverages over ice, pour freshly tapped beer, and store chilled ingredients in your prep area ready for grilling. With robust stainless steel components & accents, our new collection of outdoor products provide best-in-class performance and showcase clean, modern designs fit for the outdoors.









Stainless Solid

- Industry Exclusive: U-Choose™ feature allows you to select ice density
- Industry Leading: Produces up to 90 lb of ice per day
- Industry Leading: Stores 30 lb of ice
- Eco friendly most efficient type of specialty ice
- Makes cylindrical compressed ice bits approx. <sup>3</sup>/<sub>4</sub>" L x <sup>1</sup>/<sub>2</sub>" H
- Digital touch pad control with blue LED display
- Indicator alert notifies user when cleaning is needed
- Bright white LED lighting

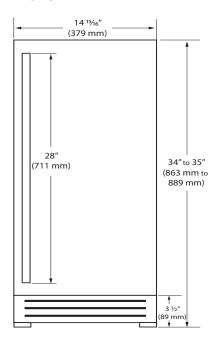
- White interior
- Stainless steel cabinet, toe-kick, and full-wrap door
- Stainless steel handle (7/8" diameter)
- Easiest nugget ice machine cleaning process in the industry
- Free cleaning kit with product registration at u-line.com
- Field reversible door is shipped right-hand hinged
- Built-in or freestanding
- Four adjustable leveling legs
- Factory installed drain pump model recommended if a gravity drain is not accessible

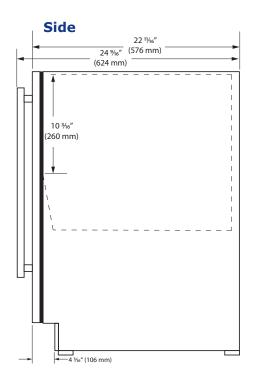
### **Model Details**

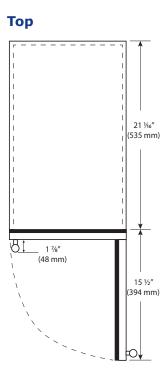
Model	Voltage/Hz	Door Swing	Pump	Finish	Shipping Weight
UONB115-SS01B	115 / 60	Field Reversible	-	Stainless Solid	96 lb
UONP115-SS01B	115 / 60	Field Reversible	Pump Included	Stainless Solid	101 lb

Model	Description	Finish	Shipping Weight
ULALINEFILTERHEAD	In-Line Water Filter Head 3/8" NPT (Required for initial setup)	N/A	1 lb
ULALINEFILTER	In-Line Water Filter (Standard)	N/A	4.5 lb
ULALINEFILTERL	In-Line Water Filter (Large)	N/A	7 lb
ULANUGGETCLEANKIT	Includes 1 Bottle Nugget Ice Cleaner, Funnel, & Hose	N/A	1 lb
ULANUGGETCLEAN	Nugget Ice Cleaner (Single 8 oz. bottle)	N/A	1 lb
ULAWATERHOOKUP	Braided Water Supply Line Kit	N/A	2 lb

### **Front**







### **Specifications**

Model	ONB115 / ONP115
Amps: Running	3
Dimensions: Product Depth	22 <sup>11</sup> / <sub>16</sub> " / 576 mm
Dimensions: Product Height	34" / 863 mm
Dimensions: Product Width	14 <sup>15</sup> / <sub>16</sub> " / 379 mm
ENERGY STAR	Yes
Ice Production Per Day	90 lb
Ice Storage	30 lb
Product Weight: Max	101 lb
Refrigerant Type:	R600a (1.59 oz)
Sabbath (Star K Certified)	Yes

### **Water Mineral Content Requirements:**

- TDS: Greater than 5 ppm (mg/l) but less than 400 ppm (mg/l)
- Hardness: Less than 200 mg/l (12 gpg)

Not recommended for use with softened water

Visit u-line.com/waterfilters to learn about water quality solutions.

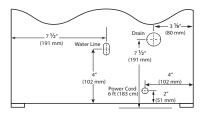
### Warranty

- 1 Year (parts & labor) / 5 year sealed system (parts)
- Additional 1 Year (parts & labor) warranty at no cost with product registration

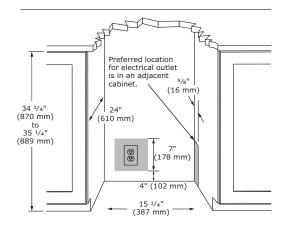
See complete warranty for details



### **Back**



### **Cabinet Cut-Out**



- 15" cutout width sufficient if door protrudes beyond adjacent cabinetry
- No additional clearance is needed for ventilation
- Do not obstruct front grille air flow















- Makes clear cubes approx. 7/8" W x 7/8" H x 7/8" L
- Produces up to 55 lb of ice per day
- Stores up to 25 lb of ice
- Digital touch pad control with blue LED display
- U-Choose™ feature allows you to select ice fullness
- Silent setting temporarily suspends ice making for 3 hours
- Indicator alert notifies user when cleaning is needed
- Easiest clear ice machine cleaning process in the industry

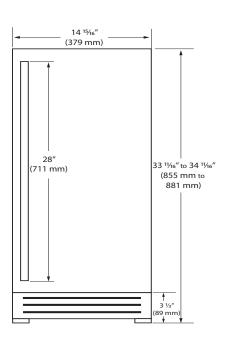
- Bright white LED lighting
- · White interior
- Stainless steel cabinet, toe-kick, and full-wrap door
- Stainless steel handle (7/8" diameter)
- Field reversible door is shipped right-hand hinged
- Built-in or freestanding
- Four adjustable leveling legs
- Factory installed drain pump model recommended if a gravity drain is not accessible

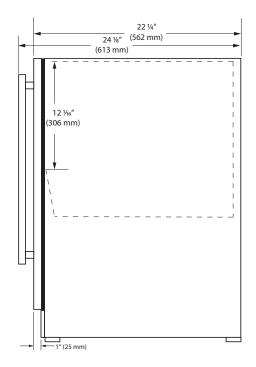
### **Model Details**

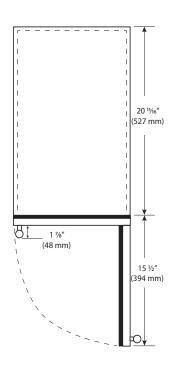
Model	Voltage/Hz	Door Swing	Pump	Finish	Shipping Weight
UOCL115-SS01B	115 / 60	Field Reversible	-	Stainless Solid	96 lb
UOCP115-SS01B	115 / 60	Field Reversible	Pump Included	Stainless Solid	101 lb

Model	Description	Finish	Shipping Weight
80-55667-00	Clear Ice Machine Cleaner	N/A	1 lb
ULAWATERHOOKUP	LAWATERHOOKUP Braided Water Supply Line Kit		2 lb

Front Side Top



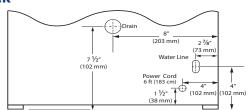




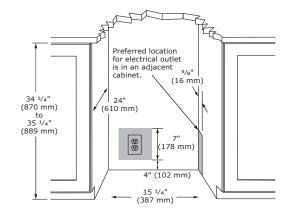
### **Specifications**

Model	OCL115 / OCP115
Amps: Running	4
Amps: Ice Harvest	5.5
Dimensions: Product Depth	22 <sup>1</sup> /4" / 562 mm
Dimensions: Product Height	33 <sup>11</sup> / <sub>16</sub> " to 34 <sup>1</sup> / <sub>8</sub> " / 855 mm to 881 mm
Dimensions: Product Width	14 <sup>15</sup> / <sub>16</sub> " / 379 mm
ENERGY STAR	N/A
Ice Production Per Day	55 lb
Ice Storage	25 lb
Product Weight: Max	101 lb
Refrigerant Type	R600a (1.76 oz)
Sabbath (Star K Certified)	Yes

### **Back**



### **Cabinet Cut-Out**



### **Warranty**

- 1 Year (parts & labor) / 5 year sealed system (parts)
- + Additional 1 Year (parts & labor) warranty at no cost with product registration

See complete warranty for details



- 15" cutout width sufficient if door protrudes beyond adjacent cabinetry
- No additional clearance is needed for ventilation
- Do not obstruct front grille air flow













- Makes crescent shaped cubes approx. ½" W x ¾" H x 2 ¼" L
- Produces up to 25 lb of ice per day
- Stores up to to 25 lb of ice
- On/Off switch is located on lower face of unit
- Stainless steel cabinet, toe-kick, and full-wrap door

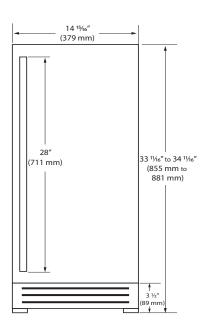
- Stainless steel handle (7/8" diameter)
- Field reversible door is shipped right-hand hinged
- Built-in or freestanding
- Four adjustable leveling legs
- No drain required

### **Model Details**

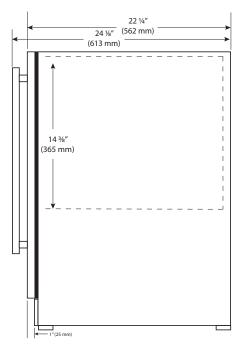
Model	Voltage/Hz	Door Swing	Finish	Shipping Weight
UOCR115-SS01B	115 / 60	Field Reversible	Stainless Solid	89 lb

Model	Description	Finish	Shipping Weight
ULAWATERHOOKUP	Braided Water Supply Line Kit	N/A	2 lb

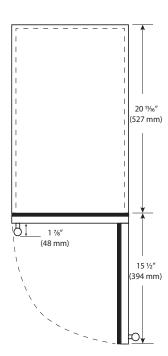
**Front** 



Side



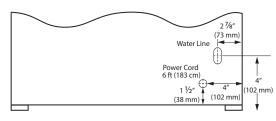
Top



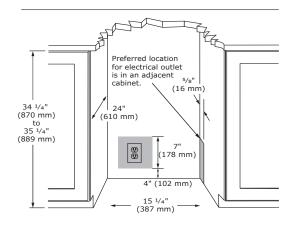
### **Specifications**

Model	OCR115
Amps: Running	2.5
Dimensions: Product Depth	22 <sup>1</sup> / <sub>4</sub> " / 562 mm
Dimensions: Product Height	34 ½" / 867 mm
Dimensions: Product Width	14 <sup>15</sup> / <sub>16</sub> " / 379 mm
ENERGY STAR	N/A
Ice Production Per Day	25 lb
Ice Storage	25 lb
Product Weight: Max	89 lb
Refrigerant Type:	R600a (1.23 oz)
Sabbath (Star K Certified)	No

**Back** 



### **Cabinet Cut-Out**



### **Warranty**

- 1 Year (parts & labor) / 5 year sealed system (parts)
- + Additional 1 Year (parts & labor) warranty at no cost with product registration

See complete warranty for details



- 15" cutout width sufficient if door protrudes beyond adjacent cabinetry
- No additional clearance is needed for ventilation
- Do not obstruct front grille air flow













Stainless Solid

Stainless Solid (Lock)

- Convection cooling system provides a quick cool down and consistent temperature
- Extended lower interior maximizes storage options
- Digital touch pad control with blue LED display
- Stainless steel cabinet, toe-kick, and full-wrap door
- Volume of 5.4 cu ft holds up to 117 bottles (12 oz) or 194 cans (12 oz)
- Temperature range: 34°F 60°F
- Bright white LED lighting

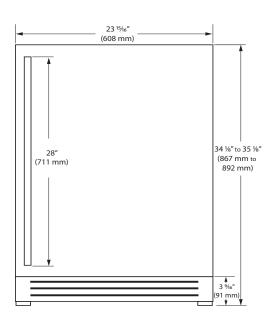
- White interior
- Three adjustable tempered glass shelves
- Stainless steel handle (7/8" diameter)
- Field reversible door is shipped right-hand hinged
- Built-in or freestanding
- Four adjustable leveling legs
- Door lock model available

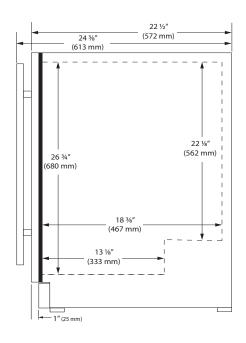
### **Model Details**

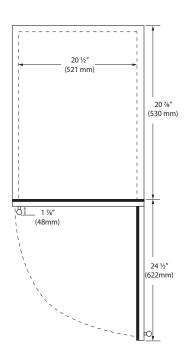
Model	Voltage/Hz	Door Swing	Finish	Shipping Weight
UORE124-SS01A	115 / 60	Field Reversible	Stainless Solid	109 lb
UORE124-SS31A	115 / 60	Field Reversible	Stainless Solid (Lock)	109 lb

Model	Description	Finish	Shipping Weight
ULAFREESTANDS	Freestanding Kit	Stainless	3 lb

Front Side Top



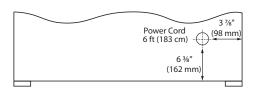




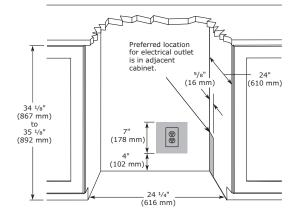
### **Specifications**

Model	ORE124
Amps: Running	1.2
Capacity: Bottle 12 oz	117
Capacity: Can (12 oz)	194
Capacity: Volume (cu ft)	5.4
Capacity: Wine Bottle (750 ml)	N/A
Dimensions: Product Depth	22 ½" / 572 mm
Dimensions: Product Height	34 ½" / 867 mm
Dimensions: Product Width	23 <sup>15</sup> / <sub>16</sub> " / 608 mm
Energy Consumption: Avg. Per Year	240 kWh
ENERGY STAR	Tier 3
Product Weight: Max	109 lb
Refrigerant Type	R600a (1.23 oz)
Sabbath (Star K Certified)	Yes
Temperature Range	34°F - 60°F

### **Back**



### **Cabinet Cut-Out**



### **Warranty**

- 1 Year (parts & labor) / 5 year sealed system (parts)
- + Additional 1 Year (parts & labor) warranty at no cost with product registration

See complete warranty for details



- 24" cutout width sufficient if door protrudes beyond adjacent cabinetry
- No additional clearance is needed for ventilation
- Do not obstruct front grille air flow



















Stainless Solid

Stainless Solid (Lock)

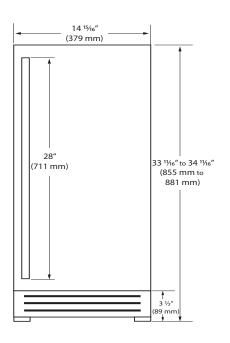
- Convection cooling system provides a quick cool down and consistent temperature
- Digital touch pad control with blue LED display
- Stainless steel cabinet, toe-kick, and full-wrap door
- Volume of 3.1 cu ft holds up to 61 bottles (12 oz) or 100 cans (12 oz)
- Temperature range: 34°F 60°F
- Bright white LED lighting

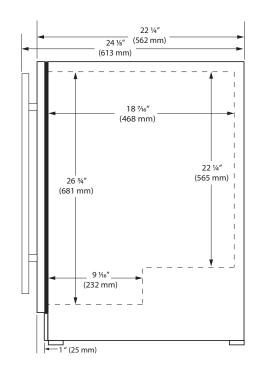
- White interior
- Three adjustable tempered glass shelves
- Stainless steel handle (1/8" diameter)
- Field reversible door is shipped right-hand hinged
- Built-in or freestanding
- Four adjustable leveling legs
- Door lock model available

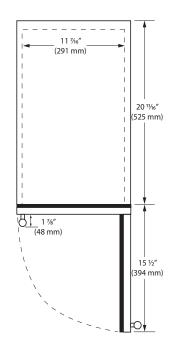
### **Model Details**

Model	Voltage/Hz	Door Swing	Finish	Shipping Weight
UORE115-SS01A	115 / 60	Field Reversible	Stainless Solid	83 lb
UORE115-SS31A	115 / 60	Field Reversible	Stainless Solid (Lock)	83 lb

Front Side Top



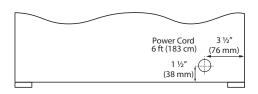




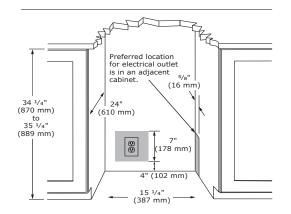
**Specifications** 

Model	ORE115
Amps: Running	1.2
Capacity: Bottle (12 oz)	61
Capacity: Can (12 oz)	100
Capacity: Volume (cu ft)	3.1
Capacity: Wine Bottle (750 ml)	N/A
Dimensions: Product Depth	22 <sup>1</sup> / <sub>4</sub> " / 562 mm
Dimensions: Product Height	34 ½" / 867 mm
Dimensions: Product Width	14 <sup>15</sup> / <sub>16</sub> " / 379 mm
Energy Consumption: Avg. Per Year	225 kWh
ENERGY STAR	Tier 3
Product Weight: Max	83 lb
Refrigerant Type:	R600a (1.23 oz)
Sabbath (Star K Certified)	Yes
Temperature Range	34°F - 60°F

Back



### **Cabinet Cut-Out**



### Warranty

- 1 Year (parts & labor) / 5 year sealed system (parts)
- + Additional 1 Year (parts & labor) warranty at no cost with product registration

See complete warranty for details



- 15" cutout width sufficient if door protrudes beyond adjacent cabinetry
- No additional clearance is needed for ventilation
- Do not obstruct front grille air flow

















Stainless Solid

- Convection cooling system provides a quick cool down and consistent temperature
- Digital touch pad control with blue LED display
- Stainless steel cabinet, toe-kick, and drawer fronts
- Volume of 5.4 cu ft holds up to 98 bottles (12 oz) or 150 cans (12 oz)
- Temperature range: 34°F 60°F

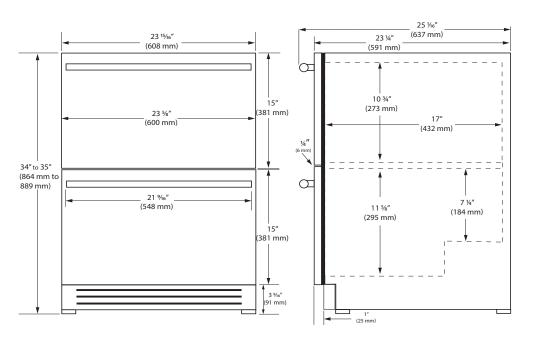
- Bright white LED lighting
- Two full-extension stainless steel drawers
- Stainless steel handles (7/8" diameter)
- Built-in or freestanding
- Four adjustable leveling legs

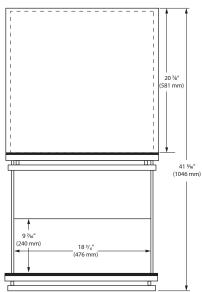
### **Model Details**

Model	Voltage/Hz	Door Swing	Finish	Shipping Weight
UODR124-SS61A	115 / 60	N/A	Stainless Solid	142 lb

Model	Description	Finish	Shipping Weight
ULAFREESTANDS	Freestanding Kit	Stainless	3 lb

**Front** Side Top

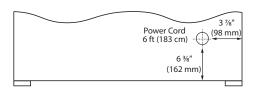




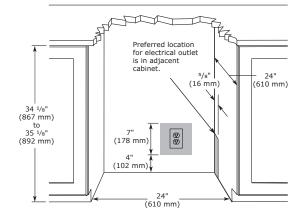
### **Specifications**

Model	ODR124
Amps: Running	1.2
Capacity: Bottle (12 oz)	98
Capacity: Can (12 oz)	150
Capacity: Volume (cu ft)	5.4
Capacity: Wine Bottle (750 ml)	N/A
Dimensions: Product Depth	23 <sup>1</sup> / <sub>4</sub> " / 591 mm
Dimensions: Product Height	34" / 864 mm
Dimensions: Product Width	23 <sup>15</sup> / <sub>16</sub> " / 608 mm
Energy Consumption: Avg. Per Year	305 kWh
ENERGY STAR	N/A
Product Weight: Max	142 lb
Refrigerant Type:	R600a (1.34 oz)
Sabbath (Star K Certified)	Yes
Temperature Range	34°F - 60°F

### **Back**



### **Cabinet Cut-Out**



### Warranty

- 1 Year (parts & labor) / 5 year sealed system (parts)
- Additional 1 Year (parts & labor) warranty at no cost with product registration

See complete warranty for details



- No additional clearance is needed for ventilation
- Do not obstruct front grille air flow















Stainless Solid

- Converts to a refrigerator with the touch of a button
- Convection cooling system provides a quick cool down and consistent temperature
- Digital touch pad control with blue LED display
- Stainless steel cabinet, toe-kick, and full-wrap door
- Volume of 4.8 cu ft
- Freezer temperature range: -5°F to 5°F
- Refrigerator temperature range: 33°F to 70°F

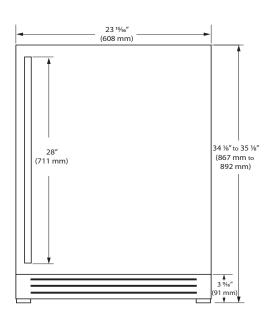
- Bright white LED lighting
- Three full-extension chrome plated slide-out baskets
- Stainless steel handle (1/8" diameter)
- Field reversible door is shipped right-hand hinged
- Built-in or freestanding
- Four adjustable leveling legs

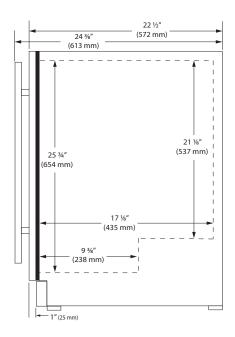
### **Model Details**

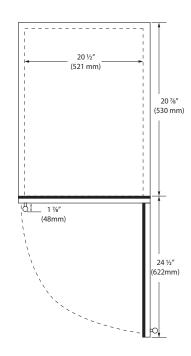
Model	Voltage/Hz	Door Swing	Finish	Shipping Weight
UOFZ124-SS01B	115 / 60	Field Reversible	Stainless Solid	125 lb

Model	Description	Finish	Shipping Weight
ULAFREESTANDS	Freestanding Kit	Stainless	3 lb

Front Side Top



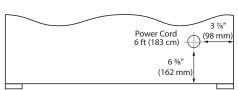




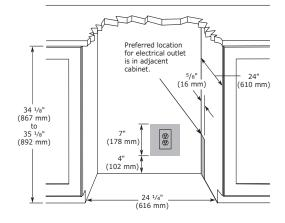
### **Specifications**

Model	OFZ124
Amps: Running	2.5
Capacity: Bottle (12 oz)	N/A
Capacity: Can (12 oz)	N/A
Capacity: Volume (cu ft)	4.8
Capacity: Wine Bottle (750 ml)	N/A
Dimensions: Product Depth	22 ½" / 572 mm
Dimensions: Product Height	34 ½" / 867 mm
Dimensions: Product Width	23 <sup>15</sup> / <sub>16</sub> " / 608 mm
Energy Consumption: Avg. Per Year	390 kWh
ENERGY STAR	Tier 1
Product Weight: Max	125 lb
Refrigerant Type:	R600a (1.23 oz)
Sabbath (Star K Certified)	Yes
Temperature Range (freezer)	-5°F - 5°F
Temperature Range (refrigerator)	33°F - 70°F

### **Back**



### **Cabinet Cut-Out**



### Warranty

- 1 Year (parts & labor) / 5 year sealed system (parts)
- + Additional 1 Year (parts & labor) warranty at no cost with product registration

See complete warranty for details



- 24" cutout width sufficient if door protrudes beyond adjacent cabinetry
- No additional clearance is needed for ventilation
- Do not obstruct front grille air flow

















- Convection cooling system provides a quick cool down and consistent temperature
- Digital Touch Pad Control with blue LED display
- Stainless steel cabinet, toe-kick, and full-wrap door
- Volume of 4.7 cu ft can fit up to one ¼ slim barrel and one ¼ barrel or one standard ¼ barrel
- Holds up to 111 bottles (12 oz) or 165 cans (12 oz)
- Temperature range: 34°F 60°F
- Bright white LED lighting

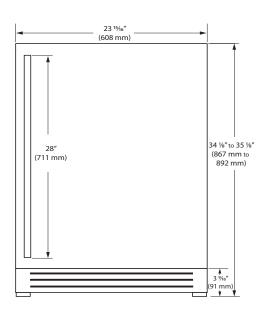
- White interior
- Removable lower interior stainless steel liner
- Two adjustable chrome plated wire shelves
- Stainless steel handle (1/8" diameter)
- Field reversible door is shipped right-hand hinged
- Built-in or freestanding
- Four adjustable leveling legs
- Accessory Tap Tower Kits include: Low profile tap head(s), CO2 tank and regulator, tubing and clamps, mounting hardware, black tap handle(s), drip tray, and cleaning kit

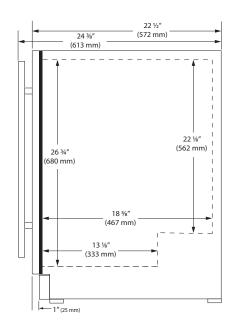
### **Model Details**

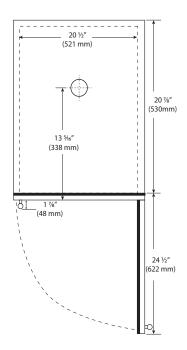
Model	Voltage/Hz	Door Swing	Finish	Shipping Weight
UOKR124-SS01A	115 / 60	Field Reversible	Stainless Solid	117 lb

Model	Description	Finish	Shipping Weight
ULAFREESTANDS	Freestanding Kit	Stainless	3 lb
ULATAPSINGLE	Single Tap Tower Kit	Stainless	20 lb
ULATAPDOUBLE	Double Tap Tower Kit	Stainless	24 lb

Front Side Top



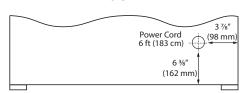




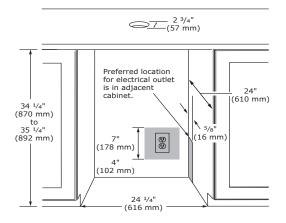
### **Specifications**

Model	OKR124
Amps: Running	1.2
Capacity: Bottle (12 oz)	111
Capacity: Can (12 oz)	165
Capacity: Volume (cu ft)	4.7
Capacity: Wine Bottle (750 ml)	N/A
Dimensions: Product Depth	22 ½" / 572 mm
Dimensions: Product Height	34 ½" / 867 mm
Dimensions: Product Width	23 <sup>15</sup> / <sub>16</sub> " / 608 mm
Energy Consumption: Avg. Per Year	240 kWh
ENERGY STAR	Tier 3
Product Weight: Max	117 lb
Refrigerant Type:	R600a (1.34 oz)
Sabbath (Star K Certified)	Yes
Temperature Range	34°F - 60°F

### **Back**



### **Cabinet Cut-Out**



### **Warranty**

- 1 Year (parts & labor) / 5 year sealed system (parts)
- + Additional 1 Year (parts & labor) warranty at no cost with product registration

See complete warranty for details



- 24" cutout width sufficient if door protrudes beyond adjacent cabinetry
- No additional clearance is needed for ventilation
- Do not obstruct front grille air flow











### ADA Collection



Modern ice and refrigeration solutions for installations under 34" countertops. Our wide collection of ADA height compliant products are easily accessible and allow for single-hand operation. Perfect for offices, break rooms, hotels, and kitchens requiring appliances no higher than 32".









Stainless Solid

- Industry Exclusive: U-Choose™ feature allows you to select ice density
- Industry Leading: Produces up to 90 lb of ice per day
- Industry Leading: Stores 30 lb of ice
- Eco friendly most efficient type of specialty ice
- Makes cylindrical compressed ice bits approx. 3/4" L x 1/2" H
- Digital touch pad control with blue LED display
- Indicator alert notifies user when cleaning is needed
- Bright white LED lighting

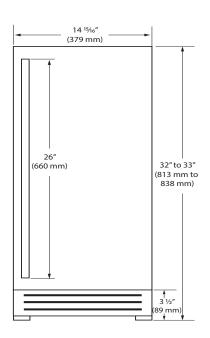
- White interior
- Stainless steel handle (7/8" diameter)
- Easiest nugget ice machine cleaning process in the industry
- Free cleaning kit with product registration at u-line.com
- Field reversible door is shipped right-hand hinged
- Built-in or freestanding
- Four adjustable leveling legs
- Factory installed drain pump model recommended if a gravity drain is not accessible

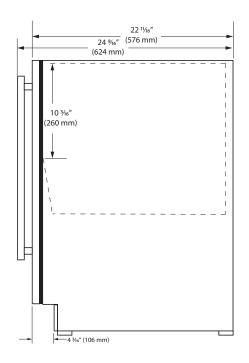
### **Model Details**

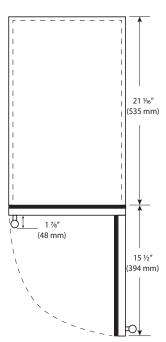
Model	Voltage/Hz	Door Swing	Pump	Finish	Shipping Weight
UANB115-SS01A	115 / 60	Field Reversible	-	Stainless Solid	90 lb
UANP115-SS01A	115 / 60	Field Reversible	Pump Included	Stainless Solid	95 lb

Model	Description	Finish	Shipping Weight
ULALINEFILTERHEAD	In-Line Water Filter Head 3/8" NPT (Required for initial setup)	N/A	1 lb
ULALINEFILTER	In-Line Water Filter (Standard)	N/A	4.5 lb
ULALINEFILTERL	In-Line Water Filter (Large)	N/A	7 lb
ULANUGGETCLEANKIT	Includes 1 Bottle Nugget Ice Cleaner, Funnel, & Hose	N/A	1 lb
ULANUGGETCLEAN	Nugget Ice Cleaner (Single 8 oz. bottle)	N/A	1 lb
ULAWATERHOOKUP	Braided Water Supply Line Kit	N/A	2 lb

**Side Front** Top







### **Specifications**

Model	ANB115	
Amps: Running	3	
Dimensions: Product Depth	22 <sup>11</sup> / <sub>16</sub> " / 576 mm	
Dimensions: Product Height	32" / 813 mm	
Dimensions: Product Width	14 <sup>15</sup> / <sub>16</sub> " / 379 mm	
ENERGY STAR	Yes	
Ice Production Per Day	90 lb	
Ice Storage	30 lb	
Product Weight: Max	95 lb	
Refrigerant Type:	R600a (1.59 oz)	
Sabbath (Star K Certified)	Yes	

### **Water Mineral Content Requirements:**

- TDS: Greater than 5 ppm (mg/l) but less than 400 ppm (mg/l)
- Hardness: Less than 200 mg/l (12 gpg)

Visit u-line.com/waterfilters to learn about water quality solutions.

### Not recommended for use with softened water

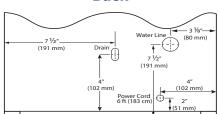
### Warranty

- 1 Year (parts & labor) / 5 year sealed system (parts)
- Additional 1 Year (parts & labor) warranty at no cost with product registration

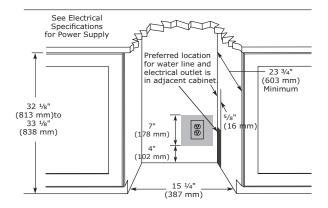
See complete warranty for details



### **Back**



### **Cabinet Cut-Out**



- 15" cutout width sufficient if door protrudes beyond adjacent cabinetry
- No additional clearance is needed for ventilation
- Do not obstruct front grille air flow

















Stainless Solid

Integrated Solid

- Daily ice production of up to 39 lb of ice
- Up to 23 lb in ice storage capacity
- Clear ice cube dimensions: 3/4" W x 3/4" H x 3/4" L
- Silent setting temporarily suspends ice making for 3 hours
- Digital Touch Pad Control
- Indicator alert notifies user when cleaning is needed
- Black interior
- Bright white LED lighting

- Clear heavy duty ice scoop included
- Drain required
- Factory installed drain pump
- Stainless steel handle (1/8" diameter)
- Field reversible door is shipped right-hand hinged
- Built-in or freestanding
- Four adjustable leveling legs

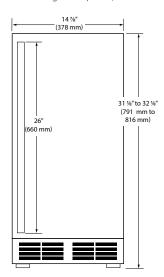
### **Model Details**

Model	Voltage/Hz	Door Swing	Pump	Finish	Shipping Weight
UACP115-SS01A	115 / 60	Field Reversible	Pump Included	Stainless Solid	125 lb
UACP115-IS01A	115 / 60	Field Reversible	Pump Included	Integrated Solid	125 lb

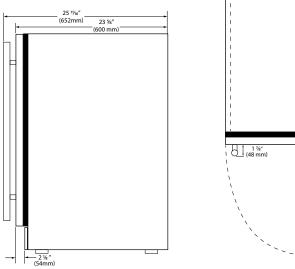
Model	Description	Finish	Shipping Weight
80-55667-00	Clear Ice Machine Cleaner	N/A	1 lb
ULAWATERHOOKUP	Braided Water Supply Line Kit	N/A	2 lb

**Front** 

Dimensions shown apply to all finishes, including Integrated (INT) models with  $\frac{3}{4}$ " integrated panel/frame installed.



### Side Top



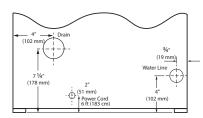
### **Specifications**

Model	ACP115
Amps: Running	3.0
Amps: Ice Harvest	3.5
Control Type	Digital Touch Pad
Defrost Type	N/A
Dimensions: Product Depth	23 5/8"
Dimensions: Product Height	31 1/8"
Dimensions: Product Width	14 7/8"
ENERGY STAR	N/A
Ice Production Per Day	39 lb
Ice Storage	23 lb
Panel Height	29 <sup>21</sup> / <sub>32</sub> " / 753mm
Panel Thickness	<sup>3</sup> / <sub>4</sub> " / 20 mm
Panel Type	Solid Panel
Panel Width	14 5/8" / 371mm
Product Weight: Max	125 lb
Refrigerant Type	R600a (1.94 oz)
Sabbath (Star K Certified)	Yes

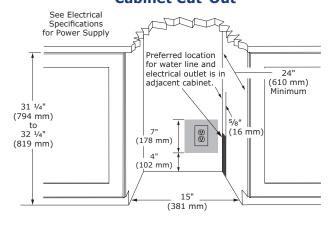
### **Back**

21 ½" (546 mm)

15 %" 403 mm)



### **Cabinet Cut-Out**



### Warranty

- 1 Year (parts & labor) / 5 year sealed system (parts)
- + Additional 1 Year (parts & labor) warranty at no cost with product registration

See complete warranty for details



- No additional clearance is needed for ventilation
- Do not obstruct front grille air flow















Stainless Solid

Black Solid

- Makes crescent shaped cubes approx.  $^{1}/_{2}''$  W x  $^{3}/_{4}''$  H x 2  $^{1}/_{4}''$  L
- Produces up to 25 lb of ice per day
- Stores 25 lb of ice
- On / off switch
- White interior

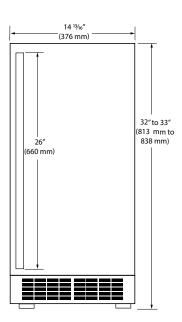
- Stainless steel handle (7/8" diameter)
- Field reversible door is shipped right-hand hinged
- Built-in or freestanding
- Four adjustable leveling legs
- No drain required

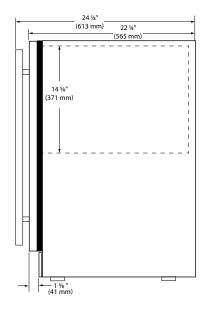
### **Model Details**

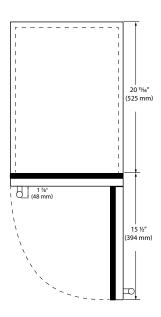
Model	Voltage/Hz	Door Swing	Finish	Shipping Weight
UACR115-SS01A	115 / 60	Field Reversible	Stainless Solid	90 lb
UACR115-BS01A	115 / 60	Field Reversible	Black Solid	90 lb

Model	Description	Finish	Shipping Weight
ULAWATERHOOKUP	Braided Water Supply Line Kit	N/A	2 lb

Front Side Top



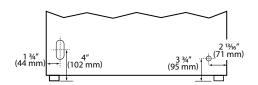




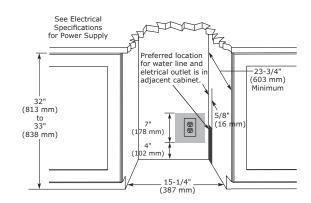
### **Specifications**

Model	ACR115
Amps: Running	2.5
Control Type	On/Off Switch
Defrost Type	Manual
Dimensions: Product Depth	22 <sup>1</sup> / <sub>4</sub> " / 565 mm
Dimensions: Product Height	32" to 33" / 813 mm to 838 mm
Dimensions: Product Width	14 <sup>13</sup> / <sub>16</sub> " / 376 mm
ENERGY STAR	N/A
Ice Production Per Day	25 lb
Ice Storage	25 lb
Product Weight: Max	84 lb
Refrigerant Type	R600a (1.23 oz)





### **Cabinet Cut-Out**



### **Installation Notes**

- No additional clearance is needed for ventilation
- Do not obstruct front grille air flow

### Warranty

- 1 Year (parts & labor) / 5 year sealed system (parts)
- + Additional 1 Year (parts & labor) warranty at no cost with product registration

















Stainless Solid

Black Solid



White Solid



- Makes crescent shaped cubes approx.  $^{1}/_{2}"$  W x  $^{3}/_{4}"$  H x 2  $^{1}/_{4}"$  L
- Produces up to 25 lb of ice per day
- Stores 25 lb of ice
- On / off switch
- White interior

- Stainless steel handle (7/8" diameter)
- Field reversible door is shipped right-hand hinged
- Built-in or freestanding
- No drain required

### **Model Details**

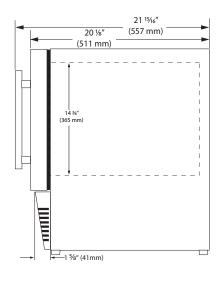
Model	Voltage/Hz	Door Swing	Finish	Shipping Weight
UACR015-SS01A	115 / 60	Field Reversible	Stainless Solid	73 lb
UACR015-BS01A	115 / 60	Field Reversible	Black Solid	73 lb
UACR015-WS01A	115 / 60	Field Reversible	White Solid	73 lb

Model	Description	Finish	Shipping Weight
ULAWATERHOOKUP	Braided Water Supply Line Kit	N/A	2 lb

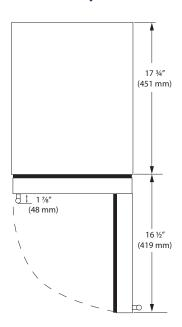
**Front** 

# 14 ½6" (376 mm) 27 ¼" (692 mm) 8 ½6" (227 mm)

### Side



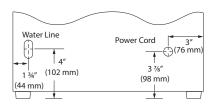
### Top



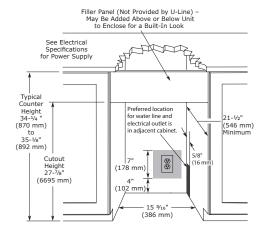
### **Specifications**

Model	ACR015
Amps: Running	2.5
Control Type	On/Off Switch
Defrost Type	Manual
Dimensions: Product Depth	20 <sup>3</sup> / <sub>32</sub> " / 509 mm
Dimensions: Product Height	27 <sup>1</sup> / <sub>4</sub> " / 629 mm
Dimensions: Product Width	14 <sup>13</sup> / <sub>16</sub> " / 376 mm
ENERGY STAR	N/A
Ice Production Per Day	25 lb
Product Weight: Max	67 lb
Refrigerant Type	R600a (1.06 oz)

**Back** 



### **Cabinet Cut-Out**



### **Warranty**

- 1 Year (parts & labor) / 5 year sealed system (parts)
- + Additional 1 Year (parts & labor) warranty at no cost with product registration

See complete warranty for details



- No additional clearance is needed for ventilation
- Do not obstruct front grille air flow













Stainless Solid

Black Solid



White Solid



- $\bullet\,$  Makes crescent shaped cubes approx.  $^{1}\!/_{2}"$  W x  $^{3}\!/_{4}"$  H x 2  $^{1}\!/_{4}"$  L
- Produces up to 23 lb of ice per day
- Stores 12 lb of ice
- On / off switch
- White interior

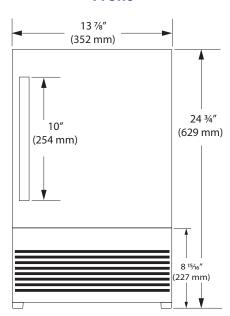
- Stainless steel handle (1/8" diameter)
- Field reversible door is shipped right-hand hinged
- Built-in or freestanding
- No drain required

### **Model Details**

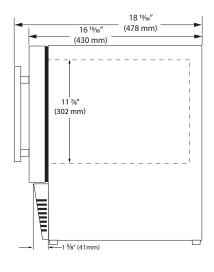
Model	Voltage/Hz	Door Swing	Finish	Shipping Weight
UACR014-SS01A	115 / 60	Field Reversible	Stainless Solid	59 lb
UACR014-BS01A	115 / 60	Field Reversible	Black Solid	59 lb
UACR014-WS01A	115 / 60	Field Reversible	White Solid	59 lb

Model	Description	Finish	Shipping Weight
ULAWATERHOOKUP	Braided Water Supply Line Kit	N/A	2 lb

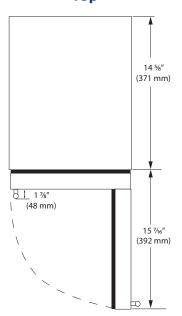
### **Front**



### **Side**



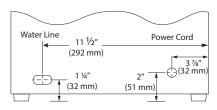
### Top



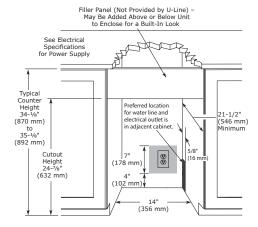
### **Specifications**

Model	ACR014
Amps: Running	2.5
Control Type	On/Off Switch
Defrost Type	Manual
Dimensions: Product Depth	22" / 559 mm
Dimensions: Product Height	24 <sup>3</sup> / <sub>4</sub> " / 629 mm
Dimensions: Product Width	13 7/s" / 352 mm
Energy Consumption: Avg. Per Year	N/A
ENERGY STAR	N/A
Ice Production Per Day	23 lb
Product Weight: Max	53 lb
Refrigerant Type	R600a (0.92 oz)

**Back** 



### **Cabinet Cut-Out**



### **Warranty**

- 1 Year (parts & labor) / 5 year sealed system (parts)
- + Additional 1 Year (parts & labor) warranty at no cost with product registration

See complete warranty for details



- No additional clearance is needed for ventilation
- Do not obstruct front grille air flow











## PERFORMANCE

- Volume of 5.4 cu ft holds up to 70 bottles (12 oz) or 140 cans (12 oz)
- Digital Touch Pad Control is conveniently located on upper face of unit
- Temperature range: 34°F 45°F
- Convection cooling system rapidly and efficiently takes items to the set temperature

## INTERIOR/EXTERIOR

### 32" height meets ADA height requirement yet maximizes allowable space

- White interior is illuminated with LED lighting
- Three adjustable glass shelves
- LowE coated, argon gas filled, dual thermopane glass door provides protection from harmful UV Light
- Stainless steel handle (1/8" diameter)
- Door swing is field reversible, and is shipped right-hand hinged
- Door lock is standard on stainless and black models



STAINLESS

FRAME (LOCK)



INTEGRATED FRAME



BLACK FRAME (LOCK)

## INTEGRATION

### • Unit is designed to be built-in or can be freestanding

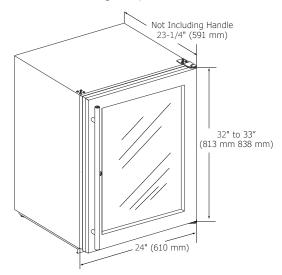
- Four independently adjustable leveling legs provide a precise undercounter fit
- Available in the following finishes: Stainless, Integrated, or Black
- Integrated model requires 3/4" custom door panel (panels not supplied by U-Line)

### **Model Details**

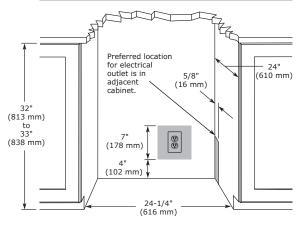
Model	Voltage/Hz	Door Swing	Finish	Shipping Weight
U-ADA24RGLS-13B	115 / 60	Field Reversible	Stainless Frame (Lock)	128 lb
U-ADA24RGLINT-00A	115 / 60	Field Reversible	Integrated Frame	122 lb
U-ADA24RGLB-13B	115 / 60	Field Reversible	Black Frame (Lock)	128 lb

### **DIMENSIONS**

Dimensions shown apply to all finishes, including Integrated (INT) models with 3/4" integrated panel/frame installed.



### **CABINET CUT-OUT**



### **INSTALLATION NOTES**

When installing adjacent to wall, ensure 2  $\frac{1}{2}$ " clearance on hinged side for 90° door opening, allowing ample room for door handle.

Cutout includes the additional  $\mbox{$^{1}\!/\!_{4}$"}$  width overall to ensure proper installation.

No additional clearance around sides, top or rear of unit is needed for ventilation.

Do not obstruct front grille air flow.

- 1 Year (parts & labor) / 5 year sealed system (parts)
- + Additional 1 Year (parts & labor) warranty at no cost with product registration

See complete warranty for details

### **SPECIFICATIONS**

Model	ADA24RGL
Amps: Running	1.2
Capacity: Bottle (12 oz)	70
Capacity: Can (12 oz)	140
Capacity: Volume (cu ft)	5.4
Control Type	Digital Touch Pad
Dimensions: Product Depth	23 ½" / 591 mm
Dimensions: Product Height	32" / 813 mm
Dimensions: Product Width	24" / 610 mm
Energy Consumption: Avg. Per Year	300 kWh
ENERGY STAR	No
Panel Height	30 ½" / 768 mm
Panel Thickness	³/4" / 20 mm
Panel Type	2 <sup>3</sup> / <sub>4</sub> " / 70 mm Frame Panel
Panel Width	23 <sup>3</sup> / <sub>4</sub> " / 603 mm
Product Weight: Max	122 lb
Refrigerant Type	R600a (1.23 oz)
Sabbath (Star K Certified)	Yes
Temperature Range	34°F - 45°F

### **COOLING SYSTEM**





### **ELECTRICAL REQUIREMENTS**

This unit requires a grounded, polarized 115 VAC, 60 Hz, 15 A power supply (normal household current).













### **FEATURES & BENEFITS**

## PERFORMANCE

- Volume of 5.3 cu ft holds up to 70 bottles (12 oz) or 140 cans (12 oz)
- Digital Touch Pad Control is conveniently located on upper face of unit
- Temperature range: 34°F 45°F
- Convection cooling system rapidly and efficiently takes items to the set temperature

## INTERIOR/EXTERIOR

- 32" height meets ADA height requirement yet maximizes allowable space
- White interior is illuminated with LED lighting
- Three adjustable glass shelves
- Stainless steel handle (1/8" diameter)
- Door swing is field reversible, and is shipped right-hand hinged
- Door lock is standard on stainless and black models





INTEGRATED SOLID



BLACK SOLID (LOCK)

## INTEGRATION

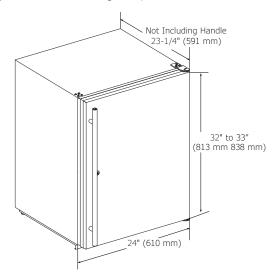
- Unit is designed to be built-in or can be freestanding
- Four independently adjustable leveling legs provide a precise undercounter fit
- Available in the following finishes: Stainless, Integrated, or Black
- Integrated model requires <sup>3</sup>/<sub>4</sub>" custom door panel (panels not supplied by U-Line)

### **Model Details**

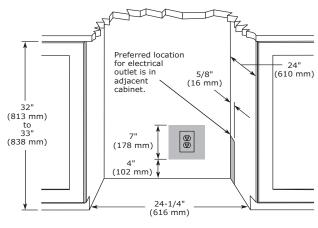
Model	Voltage/Hz	Door Swing	Finish	Shipping Weight
U-ADA24RS-13B	115 / 60	Field Reversible	Stainless Solid (Lock)	123 lb
U-ADA24RINT-00A	115 / 60	Field Reversible	Integrated Solid	117 lb
U-ADA24RB-13B	115 / 60	Field Reversible	Black Solid (Lock)	123 lb

### **DIMENSIONS**

Dimensions shown apply to all finishes, including Integrated (INT) models with 3/4" integrated panel/frame installed.



### **CABINET CUT-OUT**



### **INSTALLATION NOTES**

When installing adjacent to wall, ensure 2  $1/2^{\prime\prime}$  clearance on hinged side for 90 door opening, allowing ample room for door handle.

Cutout includes the additional  $\mbox{$^{1}\!\!/\!_{4}$}\mbox{''}$  width overall to ensure proper installation.

No additional clearance around sides, top or rear of unit is needed for ventilation.

Do not obstruct front grille air flow.

- 1 Year (parts & labor) / 5 year sealed system (parts)
- + Additional 1 Year (parts & labor) warranty at no cost with product registration

See complete warranty for details



Model	ADA24R
Amps: Running	1.2
Capacity: Bottle (12 oz)	70
Capacity: Can (12 oz)	140
Capacity: Volume (cu ft)	5.3
Control Type	Digital Touch Pad
Dimensions: Product Depth	23 ½" / 591 mm
Dimensions: Product Height	32" / 813 mm
Dimensions: Product Width	24" / 610 mm
Energy Consumption: Avg. Per Year	240 kWh
ENERGY STAR / CEE RATING	ENERGY STAR / Tier 3
Panel Height	30 ½ / 768 mm
Panel Thickness	³/4" / 20 mm
Panel Type	Solid Panel
Panel Width	23 <sup>3</sup> / <sub>4</sub> " / 603 mm
Product Weight: Max	117 lb
Refrigerant Type	R600a (1.23 oz)
Sabbath (Star K Certified)	Yes
Temperature Range	34°F - 45°F

### **COOLING SYSTEM**





### **ELECTRICAL REQUIREMENTS**

This unit requires a grounded, polarized 115 VAC, 60 Hz, 15 A power supply (normal household current).















## BLACK SOLID WHITE SOLID WHITE SOLID WHOM SOLID WHOM SOLID WHITE SOLID WHOM SOLID WHITE SOLID WHITE SOLID WHITE SOLID WHITE SOLID SOLID SOLID WHITE SOLID

### **FEATURES & BENEFITS**

## PERFORMANCE

- Volume of 3.3 cu ft holds up to 35 bottles (12 oz) or 48 cans (12 oz)
- Mechanical Dial Control is conveniently located on the grille
- Temperature range: 34°F 45°F
- Passive cooling system

## INTERIOR/EXTERIOR

- Three removable tempered glass shelves
- Three fixed shelves in door
- Door swing is field reversible for non-lock models, and is shipped right-hand hinged
- Door lock models are available, and must be ordered hinge specific

## INTEGRATION

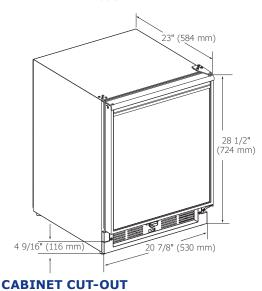
- Unit is designed to be built-in or can be freestanding
- Available in the following finishes: Black or White

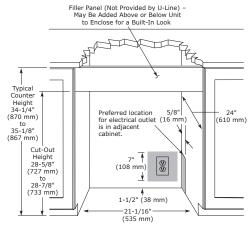
### **Model Details**

Model	Voltage/Hz	Door Swing	Finish	Shipping Weight
U-29RB-00A	115 / 60	Field Reversible	Black Solid	89 lb
U-29RB-13A	115 / 60	Right-Hand Hinge	Black Solid (Lock)	89 lb
U-29RB-15A	115 / 60	Left-Hand Hinge	Black Solid (Lock)	89 lb
U-29RW-00A	115 / 60	Field Reversible	White Solid	89 lb
U-29RW-13A	115 / 60	Right-Hand Hinge	White Solid (Lock)	89 lb
U-29RW-15A	115 / 60	Left-Hand Hinge	White Solid (Lock)	89 lb

### **DIMENSIONS**

Dimensions shown apply to all finishes.





### **INSTALLATION NOTES**

Cutout includes the additional 1/4" width overall to ensure proper installation.

No additional clearance around sides, top or rear of unit is needed for ventilation.

Do not obstruct front grille air flow.

- 1 Year (parts & labor) / 5 year sealed system (parts)
- Additional 1 Year (parts & labor) warranty at no cost with product registration

See complete warranty for details

### **SPECIFICATIONS**

Model	29R
Amps: Running	1.2
Capacity: Bottle (12 oz)	35
Capacity: Can (12 oz)	48
Capacity: Volume (cu ft)	3.3
Control Type	Mechanical Dial
Dimensions: Product Depth	23" / 584 mm
Dimensions: Product Height	28 ½" / 724 mm
Dimensions: Product Width	20 1/8" / 530 mm
Energy Consumption: Avg. Per Year	260 kWh
ENERGY STAR / CEE RATING	ENERGY STAR / Tier 1
Product Weight: Max	80 lb
Refrigerant Type	R600a (1.41 oz)
Sabbath (Star K Certified)	No
Temperature Range	34°F - 45°F

### **COOLING SYSTEM**



### **ELECTRICAL REQUIREMENTS**

This unit requires a grounded, polarized 115 VAC, 60 Hz, 15 A power supply (normal household current).

















Black Solid

White Solid



Stainless Solid

- Refrigerator volume of 2.1 cu ft holds up to 24 bottles (12 oz) or Two removable tempered glass shelves 44 cans (12 oz)
- Digital touch pad controls
- Temperature range: 34°F 45°F
- Produces and stores up to 8 lb of ice per day
- Crescent ice cube dimensions:  $^{1}/_{2}''$  W x  $^{3}/_{4}''$  H x 2  $^{1}/_{4}''$  L
- No drain required

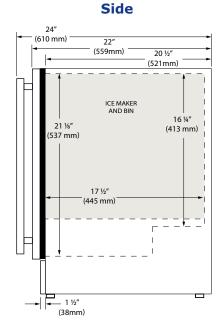
- Door swing is field reversible, and is shipped right-hand hinged
- Built-in or freestanding

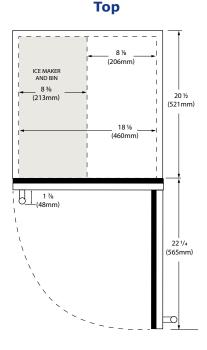
### **Model Details**

Model	Voltage/Hz	Door Swing	Finish	Shipping Weight
UARI121-SS01A	115 / 60	Field Reversible	Stainless Solid	101 lb
UARI121-BS01A	115 / 60	Field Reversible	Black Solid	101 lb
UARI121-WS01A	115 / 60	Field Reversible	White Solid	101 lb

Model	Description	Finish	Shipping Weight
ULAWATERHOOKUP	Braided water supply line kit	N/A	2 lb

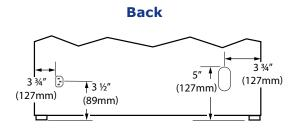
# 20 %" (530mm) 21 ½" (546mm) (724mm) 4 ¾" (121mm)



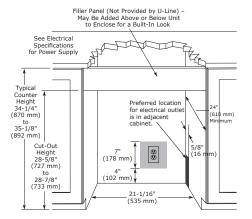


### **Specifications**

ARI121		
2.5		
24		
44		
2.1		
Frost Free		
22" / 559 mm		
28 ½" / 724 mm		
20 1/8" / 530 mm		
565 kWh		
8 lb		
8 lb		
½" (6.3 mm)		
92 lb		
R600a (1.34 oz)		
No		
34°F - 45°F		



### **Cabinet Cut-Out**



### **Warranty**

- 1 Year (parts & labor) / 5 year sealed system (parts)
- + Additional 1 Year (parts & labor) warranty at no cost with product registration

See complete warranty for details



- When installing a left-hand hinge model, allow for 145° door swing for proper removal of ice bin.
- No additional clearance is needed for ventilation
- Do not obstruct front grille air flow



















White Solid



(Flush to Cabinet)





Stainless Solid (Flush to Door)

Stainless Solid (No Flange)

Crescent Cube:

**Key Features** 

- Makes crescent shaped cubes approx.  $^{1}/_{2}''$  W x  $^{3}/_{4}''$  H x 2  $^{1}/_{4}''$  L
- Produces up to 23 lb of ice per day
- Stores 12 lb of ice
- On / off switch
- · White interior

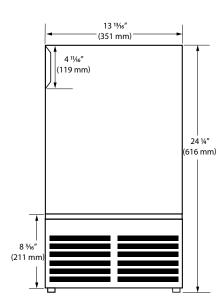
- Stainless steel handle (7/8" diameter)
- Field reversible door is shipped right-hand hinged
- Built-in or freestanding
- No drain required
- 230V model available. See u-line.com for details.

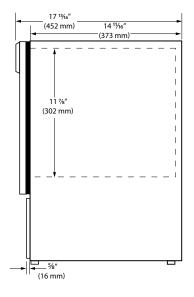
### **Model Details**

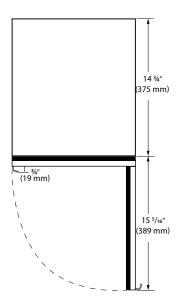
Model	Voltage/Hz	Door Swing	Finish	Shipping Weight
UMCR014-SC01A	115 / 60	Field Reversible (Flush to Cabinet)	Stainless Solid	66 lb (30 kg)
UMCR014-SD01A	115 / 60	Field Reversible (Flush to Door)	Stainless Solid	66 lb (30 kg)
UMCR014-SS01A	115 / 60	Field Reversible (No Flange)	Stainless Solid	66 lb (30 kg)
UMCR014-BC01A	115 / 60	Field Reversible (Flush to Cabinet)	Black Solid	66 lb (30 kg)
UMCR014-WC01A	115 / 60	Field Reversible (Flush to Cabinet)	White Solid	66 lb (30 kg)

Model	Description	Finish	Shipping Weight
ULAWATERHOOKUP	Braided water supply line kit	N/A	2 lb

Front Side Top



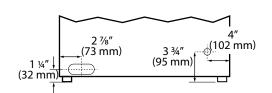




### **Specifications**

Specifications		
Model	MCR014	
Amps: Running	2.5 amps	
Amps: Max Start Up	18 amps	
Control Type	On/Off Switch	
Defrost Type	Manual	
Dimensions (NF): Product Depth	17" (432 mm)	
Dimensions (NF): Product Height	25 ½16" (637 mm)	
Dimensions (NF): Product Width	14" (356 mm)	
Dimensions (FC): Product Depth	17" (432 mm)	
Dimensions (FC): Product Height	25 ½" (638 mm)	
Dimensions (FC): Product Width	15 ½" (384 mm)	
Dimensions (FD): Product Depth	17" (432 mm)	
Dimensions (FD): Product Height	26 ½16" (662 mm)	
Dimensions (FD): Product Width	15 <sup>15</sup> / <sub>16</sub> " (405 mm)	
ENERGY STAR	N/A	
Ice Production Per Day	23 lb (10,4 kg)	
Ice Storage	12 lb (5,4 kg)	
Product Weight: Max	60 lb (25 kg)	
Refrigerant Type	R600a (0.92 oz)	

### Back



### **Cabinet Cut-Out**

Filler Panel (Not Provided by U-Line) – May Be Added Above or Below Unit to Enclose for a Built-In Look See Electrical Specifications for Power Supply Typical Counter Height 34-1/4" Preferred location for electrical outlet 18-1/2" (870 mm) to 35-1/8" (470 mm) is in adjacent cabinet. (892 mm) Cut-Out **@** Height 25-1/16" (637 mm) - 14-3/16"-(360 mm)

### Warranty

- 1 Year (parts & labor) / 5 year sealed system (parts)
- + Additional 1 Year (parts & labor) warranty at no cost with product registration

See complete warranty for details



- No additional clearance is needed for ventilation
- Do not obstruct front grille air flow











Stainless Solid (No Flange)



- Makes crescent shaped cubes approx.  $^{1}/_{2}"$  W x  $^{3}/_{4}"$  H x 2  $^{1}/_{4}"$  L
- Produces up to 25 lb of ice per day
- Stores 25 lb of ice
- On / off switch
- · White interior

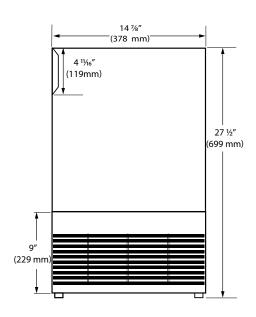
- Stainless steel handle (1/8" diameter)
- Field reversible door is shipped right-hand hinged
- Built-in or freestanding
- No drain required
- 230V model available. See u-line.com for details.

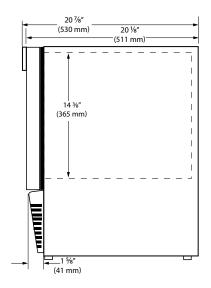
### **Model Details**

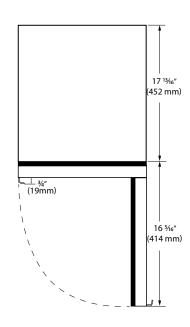
Model	Voltage/Hz	Door Swing	Finish	Shipping Weight
UMCR015-SS01A	115 / 60	Field Reversible	Stainless Solid	73 lb (33 kg)

Model	Description	Finish	Shipping Weight
ULAWATERHOOKUP	Braided water supply line kit	N/A	2 lb

Front Side Top

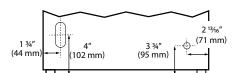






### **Specifications**

Model	MCR015
Amps: Running	2.5 amps
Amps: Max Start Up	18 amps
Control Type	On/Off Switch
Defrost Type	Manual
Dimensions: Product Depth	20 ½" (511 mm)
Dimensions: Product Height	27 ½" (699 mm)
Dimensions: Product Width	14 7/8" (378 mm)
ENERGY STAR	N/A
Ice Production Per Day	25 lb (11,3 kg)
Product Weight: Max	68 lb (30,8 kg)
Refrigerant Type	R600A (1.06 oz)



**Back** 

### **Cabinet Cut-Out**

Filler Panel (Not Provided by U-Line) – May Be Added Above or Below Unit to Enclose for a Built-In Look See Electrical Specifications for Power Supply Typical Counter Height 34-1/4" Preferred location for electrical outlet 18-1/2" (870 mm) to 35-1/8" (470 mm) is in adjacent cabinet. (892 mm) Cut-Out **@** Height 25-1/16" (637 mm) - 14-3/16"-(360 mm)

### Warranty

- 1 Year (parts & labor) / 5 year sealed system (parts)
- + Additional 1 Year (parts & labor) warranty at no cost with product registration

See complete warranty for details



### **Installation Notes**

- No additional clearance is needed for ventilation
- Do not obstruct front grille air flow















Stainless Solid

Black Solid

White Solid

### **Key Features**

- Makes crescent shaped cubes approx.  $^{1}/_{2}"$  W x  $^{3}/_{4}"$  H x 2  $^{1}/_{4}"$  L
- Produces up to 23 lb of ice per day
- Stores 12 lb of ice
- On / off switch
- White interior

- Stainless steel handle (1/8" diameter)
- Field reversible door is shipped right-hand hinged
- Built-in or freestanding
- No drain required
- 230V model available. See u-line.com for details.

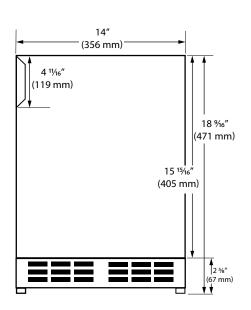
### **Model Details**

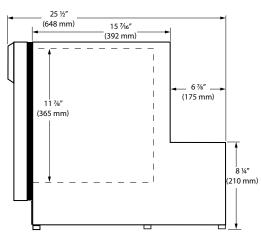
Model	Voltage/Hz	Door Swing	Finish	Shipping Weight
UMCR114-SC01A	115 / 60	Field Reversible	Stainless Solid	65 lb (30 kg)
UMCR114-BC01A	115 / 60	Field Reversible	Black Solid	68 lb (31 kg)
UMCR114-WC01A	115 / 60	Field Reversible	White Solid	68 lb (31 kg)

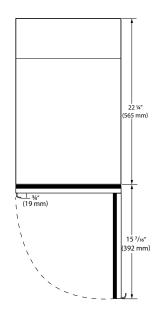
### **Accessories**

Model	Description	Finish	Shipping Weight
ULAWATERHOOKUP	Braided water supply line kit	N/A	2 lb

Front Side Top



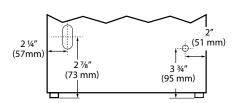




### **Specifications**

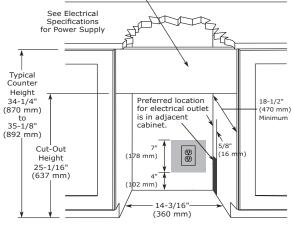
Model	MCR114
Amps: Running	2.5 amps
Amps: Max Start Up	18 amps
Control Type	Mechanical Dial
Defrost Type	Manual
Dimensions: Product Depth	25 ½" (648 mm)
Dimensions: Product Height	18 %16" (471 mm)
Dimensions: Product Width	14" (356 mm)
ENERGY STAR	N/A
Ice Production Per Day	23 lb (10,4 kg)
Product Weight: Max	59 lb (26,7 kg)
Refrigerant Type	R600A (1.34 oz)

### Back



### **Cabinet Cut-Out**

Filler Panel (Not Provided by U-Line) – May Be Added Above or Below Unit to Enclose for a Built-In Look



### Warranty

- 1 Year (parts & labor) / 5 year sealed system (parts)
- + Additional 1 Year (parts & labor) warranty at no cost with product registration

See complete warranty for details



### **Installation Notes**

- No additional clearance is needed for ventilation
- Do not obstruct front grille air flow















Black Solid

White Solid



Stainless Solid

### **Key Features**

- Refrigerator volume of 2.1 cu ft holds up to 24 bottles (12 oz) or 44 cans (12 oz)
- Mechanical Dial Control is conveniently located on the grille
- Temperature range: 34°F 45°F
- Daily ice produces up to 18 lbs of ice
- Up to 13 lbs in ice storage capacity
- Crescent ice cube dimensions:  $^{1}/_{2}''$  W x  $^{3}/_{4}''$  H x 2  $^{1}/_{4}''$  L

- No drain required
- Two removable tempered glass shelves
- Two fixed storage compartments in door
- Standard travel package includes door latch, ensuring safe-at-sea storage
- Corrosion and UV resistant components provide product longevity in harsh environments
- Built-in or freestanding

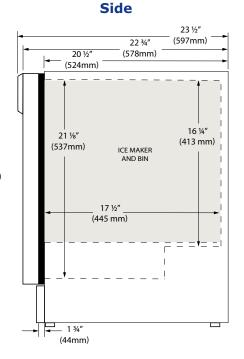
### **Model Details**

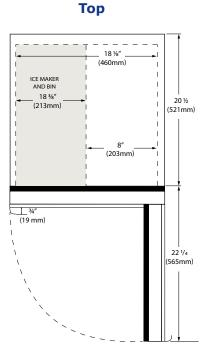
Model	Voltage/Hz	Door Swing	Finish	Shipping Weight
UMRI121-SS01A	115 / 60	Field Reversible	Stainless Solid	94 lb
UMRI121-SS02A	230 / 50	Field Reversible	Stainless Solid	94 lb (43 kg)
UMRI121-BS01A	115 / 60	Field Reversible	Black Solid	94 lb
UMRI121-BS02A	230 / 50	Field Reversible	Black Solid	94 lb (43 kg)
UMRI121-WS01A	115 / 60	Field Reversible	White Solid	94 lb
UMRI121-WS02A	230 / 50	Field Reversible	White Solid	94 lb (43 kg)

### **Accessories**

Model	Description	Finish	Shipping Weight
ULAWATERHOOKUP	Braided water supply line kit	N/A	2 lb
U-POWERCORD-2056	Power Cord 220 - 240 V Great Britain/Ireland	N/A	N/A
U-POWERCORD-2256	Power Cord 220 - 240 V Australia/New Zealand	N/A	N/A
U-POWERCORD-2667	Power Cord 220 - 240 V Continental Europe	N/A	N/A
U-POWERCORD-3071	Power Cord 220 - 240 V China	N/A	N/A
U-POWERCORD-3111	Power Cord 220 - 240 V India	N/A	N/A

# 20 ¾" (527mm) 28 ½" (724mm)

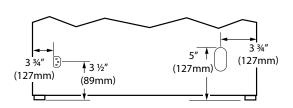




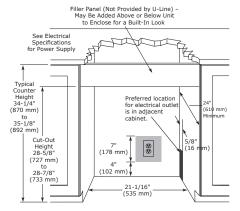
### **Specifications**

Model	MRI121
Amps: Running (115v)	2.5 amps
Amps: Running (220-240v)	1.2 amps
Amps: Max Start Up (115v)	18 amps
Amps: Max Start Up (220-240v)	6 amps
Capacity: Bottle	24 (12oz/330ml)
Capacity: Can	44 (12oz/330ml)
Capacity: Volume	2.1 cu ft (59 liters)
Defrost Type	Manual
Dimensions: Product Depth	22 <sup>3</sup> / <sub>4</sub> " (578 mm)
Dimensions: Product Height	28 ½" (724 mm)
Dimensions: Product Width	20 <sup>3</sup> / <sub>4</sub> " (527 mm)
Ice Production Per Day	18 lb
Ice Storage	13 lb
Product Weight: Max	85 lb (39 kg)
Refrigerant Type	R600a (1.34 oz)
Temperature Range	34°F - 45°F (1°C - 7°C)

### Back



### **Cabinet Cut-Out**



### **Warranty**

- 1 Year (parts & labor) / 5 year sealed system (parts)
- + Additional 1 Year (parts & labor) warranty at no cost with product registration

See complete warranty for details



### **Installation Notes**

- No additional clearance is needed for ventilation
- Do not obstruct front grille air flow







U-Chill® is an in-counter cooling cylinder that maintains the temperature of chilled beverages while you enjoy them. Perfect for wine, champagne, craft beer, carafes, bottled water, spirits, and other beverages. Integrates beautifully in homes, hotels, restaurant lounges, suites, bars, serving stations, kitchens, bathrooms, entertainment areas, and more. U-Chill® installs in minutes and is maintenance free.



# Color Your Mood

Simply tap the crown of your U-Chill® three times to select from 27 different color options to gently light the bottle, or tap four times for color flow.





# UCC1A • U-Chill®


### **Smart-Touch Crown**

- Control with just a touch
- Hand-polished marine-grade stainless steel (316L)
- Powers off automatically after 4 hours

# Interactive LED Lighting 27 different color options Optional color-flow setting

### **Simple Installation**

- Installs in 6 ½16" diameter opening in countertops from ½16" to 2 ½2" thick
- Plugs into standard 115v/60Hz outlet
- AC/DC adapter included
- Width: 6 5/16"
  Height: 11 13/16"



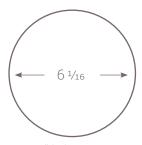
6"

6 5/16"

### Patented Kryolux™ Technology\*

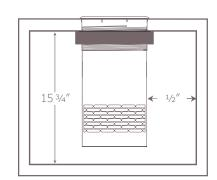
- Dry cooling
- Cold jacket of air surrounds your beverage
- Optimal ambient temp. range: 50°F 90°F
- Energy efficient
- Near-silent operation

## **Surface Cutout**



Use 6" hole saw

### Minimum Space Below Crown



### Craftsmanship Handmade in England

U-Line backs each U-Chill® with a 2 year warranty

### **Model Details**

Model	Description	Finish	Shipping Weight
UCC1A	U-Chill® In-Counter Cooling Cylinder	Stainless	7 lb

<sup>\*</sup>Kryolux $^{\text{\tiny{TM}}}$  is a registered trademark of Kaelo LTD.



### **CUSTOMER CARE**

Our Customer Care group is equipped with the knowledge and skills to find a solution for you, and fast. With live products available for diagnostics, our Customer Care team can walk through a solution in real time with users. We believe product support should be quick, simple, and frustration-free

### **CONTACT CUSTOMER CARE**

Monday - Friday 8:00 am to 4:30 pm CST T· +1 414 354 0300

Customer Care Email: customercare@u-line.com Purchase Parts: u-line.com/parts-accessories

### SERIAL NUMBER FORMAT



### **U-LINE GENERAL INQUIRIES**

Monday - Friday 8:00 am to 4:30 pm CST 8900 North 55th Street Milwaukee, Wisconsin 53223 USA

T: +1.414.354.0300

Email: sales@u-line.com

u-line.com

### WARRANTY INFORMATION

U-Line backs each product with a 1 year warranty (5 years parts).

### **5 CLASS WARRANTY INFORMATION**

U-Line backs each 5 Class product with a 2 year warranty (5 years parts).

### **ALL MODELS ELIGIBLE**

A free additional year warranty is available See u-line com for details







